

City Council
Mayor John W. Minto
Vice Mayor Dustin Trotter - District 4
Councilmember Rob McNelis - District 1
Councilmember Ronn Hall - District 2
Councilmember Laura Koval - District 3

City Manager | Marlene D. Best
City Attorney | Shawn D. Hagerty
City Clerk | James Jeffries

City of Santee REGULAR MEETING AGENDA Santee City Council

MEETING INFORMATION

Wednesday, December 11, 2024 6:30 p.m. Council Chamber | Building 2 10601 Magnolia Ave • Santee, CA 92071

TO WATCH LIVE:

AT&T U-verse channel 99 (SD Market) | Cox channel 117 (SD County) www.cityofsanteeca.gov

IN-PERSON ATTENDANCE

Members of the public who wish to view the Council Meeting live, can watch the live taping of the Council meeting in the Council Chamber on the meeting date and time listed above.

LIVE PUBLIC COMMENT

Members of the public who wish to comment on matters on the City Council agenda or during Non-Agenda Public Comment may appear in person and submit a speaker slip, before the item is called. Your name will be called when it is time to speak.

PLEASE NOTE: Public Comment will be limited to 3 minutes and speaker slips will only be accepted until the item is called. The timer will begin when the participant begins speaking.



REGULAR MEETING AGENDA December 11, 2024 | 6:30 p.m.



ROLL CALL: Mayor John W. Minto

Vice Mayor Dustin Trotter – District 4 Councilmember Rob McNelis – District 1 Councilmember Ronn Hall – District 2 Councilmember Laura Koyal – District 3

LEGISLATIVE INVOCATION: Skyline Church Lakeside – Nick Smith

PLEDGE OF ALLEGIANCE

CONSENT CALENDAR:

PLEASE NOTE: Consent Calendar items are considered routine and will be approved by one motion, with no separate discussion prior to voting. The public, staff or Councilmembers may request specific items be removed from the Consent Calendar for separate discussion or action. Speaker slips for this category must be presented to the City Clerk at the start of the meeting. Speakers are limited to 3 minutes.

- (1) Approval of Reading by Title Only and Waiver of Reading in Full, of Ordinances and Resolutions on the Agenda. (City Clerk Jeffries)
- (2) Approval of Payment of Demands as Presented. (Finance Jennings)
- (3) Approval of the Expenditure of \$66,955.61 for November 2024 Legal Services. (Finance Jennings)
- (4) Second Reading and Adoption of an Ordinance Amending Santee Municipal Code Title 13 (Zoning) Regarding Accessory Dwelling Units and Junior Accessory Dwelling Units to Comply with Recent Changes in State Law and Finding the Action to be Statutorily Exempt from the California Environmental Quality Act ("CEQA") Under Section 21080.17 of the Public Resources Code. (City Attorney Hagerty)
- (5) Second Reading and Adoption of an Ordinance Amending Santee Municipal Code Tables 13.12.030A and Table 13.14.030A of Title 13 (Zoning) Regarding Commercial/Office and Industrial Use Regulations Applicable to Car Wash Facilities (Case File ZOA-2024-003) and Finding the Action to be Exempt the California Environmental Quality Act. (City Attorney Hagerty)
- (6) Second Reading and Adoption of an Ordinance Amending Santee Municipal Code, Title 13, "Zoning" Regarding Accessory Structures in the Front Yard (Case File: ZOA-2024-0003). (City Clerk Jeffries)





- (7) Adoption of a Resolution Approving an Amended Salary Schedule to Reflect a Minimum Wage Increase and Authorizing the Appropriation of \$700.00 to the Fiscal Year 2024-25 Adopted Operating Budget. (Human Resources Freeman)
- (8) Adoption of a Resolution Authorizing the Installation of All-Way Stop Control on Rumson Drive at the Intersection with Oakbourne Road and Finding the Action is Exempt from the California Environmental Quality Act ("CEQA") Pursuant to CEQA Guidelines Section 15301, Class 1 Exemption. (Engineering Schmitz)

NON-AGENDA PUBLIC COMMENT (15 minutes):

Persons wishing to address the City Council regarding items not on the posted agenda may do so at this time. In accordance with State law, Council may not take action on an item not scheduled on the Agenda. If appropriate, the item will be referred to the City Manager or placed on a future agenda. This first Non-Agenda Public Comment period is limited to a total of 15 minutes. Additional Non-Agenda Public Comment is received prior to Council Reports.

NEW BUSINESS:

(9) Resolution Repealing Resolution Nos. 112-2022, 113-2022, 114-2022, 115-2022, 116-2022, And 117-2022, Which Concerned Project-Related Approvals for Fanita Ranch Project. (City Attorney – Hagerty)

Recommendation:

Adopt the Resolution:

- Repealing Resolution Nos. 112-2022, 113-2022, 114-2022, 115-2022, 116-2022, and 117-2022, which concern Project-related approvals for Fanita Ranch Project, pursuant to the Court Judgment and Writ in Case No. 37-2022-00041478-CU-MC-CTL; and
- 2. Determining the Resolution is exempt from environmental review under the California Environmental Quality Act; and
- 3. Directing Staff to prepare additional environmental analysis and/or to revise the analysis in the 2022 EIR, including the Recirculated Sections (excepting Chapter 4.18 "Wildfire"), consistent with the procedures and substantive requirements set forth in CEQA and the State Planning and Zoning Law, in accordance with the Court's order and in compliance with the directive in the Writ.





(10) Resolution Rejecting the Bid Submitted by Quality Construction & Engineering, Inc. and Awarding the Construction Contract to Palm Engineering Construction Company, Inc. for the Cuyamaca Street Right Turn Pocket (CIP 2014-02) Project, Determining the Project is Categorically Exempt from Environmental Review Under the California Environmental Quality Act ("CEQA") per State CEQA Guidelines Section 15301(c) and Approving the Appropriation of Funds. (Engineering – Schmitz)

Recommendation:

Adopt the Resolution:

- 1. Rejecting the apparent low bidder, Quality Construction & Engineering, Inc. due to the omission of licensed electrical contractor or subcontractor; and
- 2. Awarding the construction contract for the Cuyamaca Street Right Turn Pocket (CIP 2014-02) project to Palm Engineering Construction Company, Inc. for a total amount of \$1,599,798.80; and
- 3. Authorizing the City Manager to execute all necessary contract documents on behalf of the City; and
- 4. Authorizing the Director of Engineering/City Engineer to approve change orders in a total amount not to exceed \$155,979.00; and
- 5. Determining this action is categorically exempt from the California Environmental Quality Act ("CEQA") pursuant to Section 15301(c), Existing Facilities, of the CEQA Guidelines: and
- 6. Approving an appropriation of Traffic Mitigation Fees in the amount totaling \$816,930.00.
- (11) Selection of Mayor Pro Tempore (Vice Mayor). (Mayor Minto)

Recommendation:

Select the next Vice Mayor for the term beginning December 12, 2024.

(12) Declaration of Election Results for the November 5, 2024, General Municipal Election. (City Clerk – Jeffries)

Recommendation:

- 1. Direct the City Clerk to recite the results of the Canvass of the Election into record; and
- 2. Adopt the Resolution declaring the results of the November 5, 2024, Election.
- (13) Administration of Oath of Office, Installation of Mayor, Member of the City Council, District 3, and Member of the City Council, District 4 and Presentation of Certificates of Election. (City Clerk Jeffries)

Recommendation:

The newly elected Mayor and Councilmembers should receive their Certificates of Election as presented by the City Clerk and participate in the administration of the Oath of Office.



REGULAR MEETING AGENDA December 11, 2024 | 6:30 p.m.



NON-AGENDA PUBLIC COMMENT (Continued):

All public comment not presented within the first Non-Agenda Public Comment period above will be heard at this time.

CITY COUNCIL REPORTS:
CITY MANAGER REPORTS:
CITY ATTORNEY REPORTS:
CLOSED SESSION:
ADJOURNMENT:

Reminder: Santee City Hall will be closed from December 23, 2024, through January 1, 2025. For more information, please visit the City's website. www.cityofsanteeca.gov





BOARDS, COMMISSIONS & COMMITTEES DECEMBER & JANUARY MEETINGS

Dec Dec Dec	05 09 11	SPARC Community Oriented Policing Committee Council Meeting	Council Chamber Council Chamber Council Chamber
Jan	02	SPARC Cancelled	Council Chamber
Jan	80	Council Meeting	Council Chamber
Jan	13	Community Oriented Policing Committee	Council Chamber
Jan	22	Council Meeting	Council Chamber

The Santee City Council welcomes you and encourages your continued interest and involvement in the City's decision-making process.

For your convenience, a complete Agenda Packet is available for public review at City Hall and on the City's website at www.CityofSanteeCA.gov.

The City of Santee complies with the Americans with Disabilities Act. Upon request, this agenda will be made available in appropriate alternative formats to persons with disabilities, as required by Section 12132 of the American with Disabilities Act of 1990 (42 USC § 12132). Any person with a disability who requires a modification or accommodation in order to participate in a meeting should direct such request to the City Clerk's Office at (619) 258-4100, ext. 114 at least 48 hours before the meeting, if possible.



MEETING DATE December 11, 2024

ITEM TITLE APPROVAL OF READING BY TITLE ONLY AND WAIVER OF READING IN FULL OF ORDINANCES AND RESOLUTIONS ON THE AGENDA

DIRECTOR/DEPARTMENT James Jeffries, City Clerk

<u>SUMMARY</u>

This Item asks the City Council to waive the reading in full of all Ordinances on the Agenda (if any) and approve their reading by title only. The purpose of this Item is to help streamline the City Council meeting process, to avoid unnecessary delay and to allow more time for substantive discussion of Items on the agenda.

State law requires that all Ordinances be read in full either at the time of introduction or at the time of passage, unless a motion waiving further reading is adopted by a majority of the City Council. (Gov. Code, § 36934). This means that each word in each Ordinance would have to be read aloud unless such reading is waived. Such reading could substantially delay the meeting and limit the time available for discussion of substantive Items. Adoption of this waiver streamlines the procedure for adopting the Ordinances on tonight's Agenda (if any), because it allows the City Council to approve Ordinances by reading aloud only the title of the Ordinance instead of reading aloud every word of the Ordinance.

The procedures for adopting Resolutions are not as strict as the procedures for adopting Ordinances. For example, Resolutions do not require two readings for passage, need not be read in full or even by title, are effective immediately unless otherwise specified, do not need to be in any particular format unless expressly required, and, with the exception of fixing tax rates or revenue amounts, do not require publication. However, like Ordinances, all Resolutions require a recorded majority vote of the total membership of the City Council. (Gov. Code § 36936).

FINANCIAL STATEMENT

N/A

CITY ATTORNEY REVIEW □ N/A • ⊠ Completed

RECOMMENDATION

It is recommended that the Council waive the reading of all Ordinances and Resolutions in their entirety and read by title only.

ATTACHMENT

None.



MEETING DATE December 11, 2024

ITEM TITLE

APPROVAL OF PAYMENT OF DEMANDS

<u>DIRECTOR/DEPARTMENT</u> Heather Jennings, Finance ∜



SUMMARY

A listing of checks that have been disbursed since the last Council meeting is submitted herewith for approval by the City Council.

FINANCIAL STATEMENT

Adequate budgeted funds are available for the Payment of Demands per the attached listing.

CITY ATTORNEY REVIEW ⋈ N/A • ☐ Completed

RECOMMENDATION MOB

Approve the Payment of Demands as presented.

ATTACHMENT

- 1) Summary of Payments Issued
- 2) Voucher Lists



Payment of Demands Summary of Payments Issued

<u>Date</u>	<u>Description</u>		<u>Amount</u>
11/01/24	Retiree Health	\$	5,203.00
11/05/24	Accounts Payable		159,446.71
11/06/24	Accounts Payable	`	39,999.13
11/07/24	Accounts Payable		1,898,615.09
11/13/24	Accounts Payable		144,257.18
11/13/24	Accounts Payable		204,391.83
11/06/24	Payroll		494,576.29
11/14/24	Accounts Payable		261,181.72
11/15/24	Accounts Payable		44,296.58
11/18/24	Accounts Payable		4,774.35
11/18/24	Accounts Payable		39,872.23
11/19/24	Accounts Payable		158,407.46
11/20/24	Accounts Payable		1,406,757.19
11/27/24	Accounts Payable		25,730.50
11/27/24	Accounts Payable		637,361.14
11/27/24	Payroll		488,315.50
	TOTAL	<u>\$</u>	6,013,185.90

I hereby certify to the best of my knowledge and belief that the foregoing demands listing is correct, just, conforms to the approved budget, and funds are available to pay said demands.

Heather Jennings

Heather Jennings, Director of Finance

Payroll Processing Report CITY OF SANTEE

Page 1

11/1/2024 to 11/30/2024-1 Cycle m

EARNINGS SECTION			DEDUCTIONS SECTION			LEAVE SECTION					
Туре	Hours/units	Rate	Amount Src	Plan	Base Wages	Deduction	Benefit/Cont	LvPlan	Accrued	Taken Ban	ced Lost
Grand To	tals			Employees	: 30						
reth			5,460.00	catax fedtax	5,460.00 5,460.00	46.00 211.00					
Grand Totals	0.00	· ·	5,460.00			257.00	0.00		Gross: Net:	5,460.00 5,203.00	

<< No Errors / No Warnings >>

PPE 11/30/24
Paydate 11/124

Page 1

11/04/2024 4:11:59PM

Voucher List CITY OF SANTEE

Bank code: ubgen

Dank ood	ubgen					
Voucher	DateVendor		Invoice	PO #	Description/Account	Amount
10244	11/5/2024 10353 PERS		10 24 4		RETIREMENT PAYMENT	159,446.71
					Tota	al: 159,446.71
	1 Vouchers for bank code :	ubgen			Bank tota	al: 159,446.71
	1 Vouchers in this report				Total voucher	rs: 159,446.71

Prepared by:

Approved by:

Date:

Date:

11/13/2024 2:06:14PM

Voucher List CITY OF SANTEE

Bank code: ubgen

Voucher	Date	Vendor	Invoice	PO #	Description/Account	Amount
909159	11/6/2024	10482 TRISTAR RISK MANAGEMENT	121327		WORKERS COMP LOSSES; OCT24 Total:	39,999.13 39,999.13
	1 Vouchers	for bank code: ubgen			Bank total :	39,999.13
	1 Vouchers	n this report			Total vouchers :	39,999.13

Prepared by:

Date:

Approved by:

Date:

Voucher List CITY OF SANTEE

Bank code: ubgen Voucher Date Vendor Invoice PO# Description/Account **Amount** 137660 11/7/2024 11139 ACE UNIFORMS, LLC - SAN DIEGO SD0191136 54825 168.41 WEARING APPAREL SD0193780 54825 **WEARING APPAREL** 131.58 SD0194743 54825 WEARING APPAREL 131.58 Total: 431.57 137661 11/7/2024 15401 ALLIANCE FOR AFRICAN TRANSLATION OF NOTICE OF NON 142.35 13640 142.35 Total: 137662 11/7/2024 15414 ALLIANCE LAUNDRY SYSTEMS 1316300 APPLIANCE REPAIR 963.32 Total: 963.32 137663 11/7/2024 10412 AT&T MAST PARK 149.80 301053963; NOV24 149.80 Total: 137664 11/7/2024 14306 AZTEC LANDSCAPING INC J1894 54798 FY24/25 CUSTODIAL SERVICES - P. 254.62 Total: 254.62 137665 11/7/2024 15066 BARCELLO, MICHELE 11152024 PER DIEM 201.00 Total: 201.00 137666 11/7/2024 10924 BATTISTI, JEREMY 914663 **EMPLOYEE REIMBURSEMENT** 200.00 Total: 200.00 137667 11/7/2024 11399 CABLE PIPE & LEAK DETECTION 932988 54951 LEAK DETECTION 625.00 Total: 625.00 137668 11/7/2024 10478 CALIFORNIA DEPARTMENT OF USE TAX JUL-SEP 2024 USE TAX JULY - SEPTEMBER 2024 208.52 208.52 Total: 129.80 137669 11/7/2024 12665 CARROLL BUSINESS SUPPLY 1002026-0 **OFFICE SUPPLIES** Total: 129.80 74.42 137670 11/7/2024 10032 CINTAS CORPORATION 694 4208366956 54844 MISC SHOP RENTALS Total: 74.42 137671 11/7/2024 10333 COX COMMUNICATIONS 112256001; OCT24 9130 CARLTON OAKS DR 96.88

Voucher List CITY OF SANTEE

Bank code :	ubgen					
Voucher	Date	Vendor	Invoice	PO #	Description/Account	Amount
137671	11/7/2024	10333 10333 COX COMMUNICATIONS	(Continued)		Total :	96.88
137672	11/7/2024	10142 CSA SAN DIEGO COUNTY	897	54963	CDBG SUBRECIPIENT Total:	5,005.83 5,005.83
137673	11/7/2024	10046 D MAX ENGINEERING INC	8787	54849	STORMWATER PROGRAM ASSIST# Total:	36,430.60 36,430.60
137674	11/7/2024	13129 DAVID TURCH AND ASSOCIATES	INV10192024DT	54881	HWY 52 COALITION CONSULTING I Total:	5,000.00 5,000.00
137675	11/7/2024	12483 DISCOUNT SIGNS AND BANNERS	5765	54854	PPE IDENTIFICATION DECALS Total:	47.41 47.41
137676	11/7/2024	14926 EAGLES POINT SECURITY INC	23088	54799	SPECIAL EVENT SECURITY Total:	217.56 217.56
137677	11/7/2024	10009 FIRE ETC	193341	55019	FIREFIGHTING SUPPLIES Total:	1,885.63 1,885.63
137678	11/7/2024	10065 GLOBAL POWER GROUP INC	98286	54920	GENERATOR MAINT & REPAIRS - 9' Total :	114.80 114.80
137679	11/7/2024	10066 GLOBALSTAR USA LLC	000000079029279		SATELLITE PHONE SERVICE Total:	105.89 105.89
137680	11/7/2024	12495 GROSSMONT UNION	AR017585	54945	SCHOOL RESOURCE OFFICERS Total:	55,995.00 55,995.00
137681	11/7/2024	11875 HALL, RONN	11012024RH		MILEAGE REIMBURSEMENT Total:	160.80 160.80
137682	11/7/2024	11196 HD SUPPLY FACILITIES	9230337330	54857	SHOP SUPPLIES Total :	219.16 219.16
137683	11/7/2024	14459 HMC ARCHITECTS	176745	53747	SANTEE COMMUNITY CENTER CIP Total :	10,382.50 10,382.50
137684	11/7/2024	11807 IMPERIAL SPRINKLER SUPPLY	0017836747-001	54804	IRRIGATION SUPPLIES	78.39

Voucher List CITY OF SANTEE

Bank code :	ubgen					
Voucher	Date	Vendor	Invoice	PO #	Description/Account	Amount
137684	11/7/2024	11807 IMPERIAL SPRINKLER SUPPLY	(Continued) 0018029128-001 0018129057-001	54804 54804	IRRIGATION SUPPLIES IRRIGATION SUPPLIES Total:	215.64 198.52 492.55
137685	11/7/2024	14396 JUNCTION 52 BAR & GRILL	2024-1		BREWS AND BITES 2024 VENDOR Total:	250.00 250.00
137686	11/7/2024	10120 KEARNY PEARSON FORD	2000987	54887	VEHICLE REPAIR PART Total:	118.05 118.05
137687	11/7/2024	10083 MUNICIPAL EMERGENCY SERVICES	IN2125586	55047	WEARING APPAREL Total:	1,134.35 1,134.35
137688	11/7/2024	10416 NATIONAL PETROLEUM INC	422874	55015	VEHICLE SUPPLIES Total:	1,651.65 1,651.65
137689	11/7/2024	10101 PROFESSIONAL MEDICAL SUPPLY	24027 24473 24475 24600 24602 24810 24873	55048 55048 55048 55048 55048 55048	OXYGEN CYLINDER RENTAL Total:	464.81 36.00 12.00 48.00 24.00 96.00 60.00 740.81
137690	11/7/2024	12062 PURETEC INDUSTRIAL WATER	2213286	55042	DEIONIZED WATER SERVICE - PSC Total:	50.10 50.10
137691	11/7/2024	13592 QUADIENT LEASING USA, INC	Q1485059	54988	QUADIENT MAIL MACHINE LEASE Total :	1,267.42 1,267.42
137692	11/7/2024	15191 QUALITY CONSTRUCTION &	CIP2024-01 2P CIP2024-01 2R	54935	CITYWIDE PAVEMENT REPAIR AND RETENTION #2 CIP2024-01 Total:	1,119,565.71 -55,978.29 1,063,587.42
137693	11/7/2024	10095 RASA	5835	54976	FY 2024/25 SURVEYING AND MAP (1,750.00

Voucher List CITY OF SANTEE

Bank code :	ubgen					
Voucher	Date	Vendor	Invoice	PO#	Description/Account	Amount
137693	11/7/2024	10095 10095 RASA	(Continued)		Total :	1,750.00
137694	11/7/2024	10311 ROADONE	889349	54809	VEHICLE TOWING Total:	288.00 288.00
137695	11/7/2024	10407 SAN DIEGO GAS & ELECTRIC	04229703218; OCT24 22373580042; OCT24 34223805628; OCT24 43940205509; OCT24 79900685777; OCT24 85097421694; OCT24		STREET LIGHTS TRAFFIC SIGNALS ROW / MEDIANS (GAS) LMD BALLFIELDS; FACILITIES; PARKS CITY HALL GROUP BILL Total:	43,765.19 2,282.07 -599.48 994.30 24,103.99 10,261.12 80,807.19
137696	11/7/2024	10768 SANTEE SCHOOL DISTRICT	9580	54810	SANTEE SCHOOL DISTRICT TRANS Total:	2,773.00 2,773.00
137697	11/7/2024	14523 SCA OF CA, LLC	158667PS	54811	STREET SWEEPING SVCS Total:	31,019.58 31,019.58
137698	11/7/2024	14797 SEDANO FORD OF LM INC	20499433	54895	VEHICLE REPAIR PARTS Total:	8.12 8.12
137699	11/7/2024	12223 SITEONE LANDSCAPE SUPPLY LLC	145293187-001 145400458-001 145401096-001 145570075-001 145748470-001 145847404-001 145915038-001 145956368-001 146157748-001 146656771-001 146747161-001 146863120-001 146863539-001 146898478-001	54925 54925 54925 54925 54925 54925 54925 54925 54925 54925 54925 54925 54925 54925 54925	IRRIGATION PARTS	71.11 1,969.07 382.27 514.82 -2,823.13 159.33 174.71 967.28 1,502.98 1,201.53 199.10 181.06 1,389.00 48.28 64.56 10.93

Voucher List CITY OF SANTEE

Bank code:

ubgen

Voucher	Date	Vendor	Invoice	PO #	Description/Account	Amount
137699	11/7/2024	12223 SITEONE LANDSCAPE SUPPLY LLC	(Continued)			-
			146994155-001	54925	IRRIGATION PARTS	19.21
			147001612-001	54925	IRRIGATION PARTS	700.31
			147090692-001	54925	IRRIGATION PARTS	359.98
			147150942-001	54925	IRRIGATION PARTS	801.01
			147480620-001	54925	IRRIGATION PARTS	824.28
			147489734-001	54925	IRRIGATION PARTS	306.09
			147532581-001	54925	IRRIGATION PARTS	1,294.81
					Total :	10,318.59
137700	11/7/2024	10217 STAPLES ADVANTAGE	6012052629	55017	OFFICE SUPPLIES - PSD	84.52
			6012164949	55017	OFFICE SUPPLIES - PSD	112.47
					Total :	196.99
137701	11/7/2024	14623 STEPHEN WADE CHEVROLET	3272581	54899	VEHICLE REPAIR PARTS	316.21
					Total :	316.21
137702	11/7/2024	10119 STEVEN SMITH LANDSCAPE INC	2644	54812	A1 LANDSCAPE SERVICES	116.08
			2683	54812	A 1 LANDSCAPE SERVICES	272.15
			2684	54812	A 1 LANDSCAPE SERVICES	3,116.40
			2685	54812	A 1 LANDSCAPE SERVICES	4,155.20
			2686	54812	A 1 LANDSCAPE SERVICES	3,116.40
			2688	54812	A1 LANDSCAPE SERVICES	464.48
			2690	54812	A 1 LANDSCAPE SERVICES	299.37
			2691	54812	A 1 LANDSCAPE SERVICES	217.72
			2710	54812	A 1 LANDSCAPE SERVICES	2,151.19
			2711	54812	A 1 LANDSCAPE SERVICES	3,116.40
			2765	54812	A 1 LANDSCAPE SERVICES	59,925.88
			2769	54812	A 1 LANDSCAPE SERVICES	2,077.60
			2771	54812	A 1 LANDSCAPE SERVICES	435.44
			2780	54812	A1 LANDSCAPE SERVICES	217.72
			2781	54812	A 1 LANDSCAPE SERVICES	435.44
					Total :	80,117.47
137703	11/7/2024	11587 STRYKER SALES CORPORATION	9207412036	54979	EMS EQUIPMENT	1,511.81
					Total :	1,511.81

Voucher List CITY OF SANTEE

vchlist 11/07/2024 10:28:51AM

Bank code	: ubgen					
Voucher	Date	Vendor	Invoice	PO #	Description/Account	Amount
137704	11/7/2024	10925 THE CENTER FOR ORGANIZATION EF	TCFOE4800	7	MANAGEMENT ACADEMY Total:	2,599.00 2,599.00
137705	11/7/2024	15057 THE PIONEER BBQ	2024-2		BREWS AND BITES 2024 VENDOR : Total :	250.00 250.00
137706	11/7/2024	11193 TMAN TRAFFIC SUPPLY	16281	54940	TRAFFIC SIGNS & SUPPLIES Total:	1,849.99 1,849.99
137707	11/7/2024	12480 UNITED SITE SERVICES	114-13936682 114-13936683 114-13943640 INV-4854205	55056 55056 55056 55056	PORTABLE TOILET, FENCE & SINK PORTABLE TOILET, FENCE & SINK PORTABLE TOILET, FENCE & SINK PORTABLE TOILET, FENCE & SINK Total:	764.82 764.82 352.58 135.54 2,017.76
137708	11/7/2024	14097 VOICES FOR CHILDREN	1-2025	54968	CDBG SUBRECIPIENT Total:	923.20 923.20
137709	11/7/2024	10537 WETMORE'S	06P94425 06P95635	54905 54905	VEHICLE SUPPLIES VEHICLE SUPPLIES Total:	50.16 53.24 103.40
137710	11/7/2024	15254 YUNEX LLC	90002965 90002965RET	54754	STREETLIGHT LED UPGRADE PRO RETENTION #1 Total :	460,885.00 -23,044.25 437,840.75
137711	11/7/2024	10318 ZOLL MEDICAL CORPORATION	4066919 90105427	55013 55013	EMS EQUIPMENT EMS EQUIPMENT Total:	53,049.22 2,540.00 55,589.22
5	2 Vouchers f	or bank code : ubgen			Bank total :	1,898,615.09
5	2 Vouchers in	n this report			Total vouchers :	1,898,615.09

11/07/2024 10:28:51AM

Voucher List CITY OF SANTEE

Page 10

Bank code:

ubgen

Voucher

Date Vendor

Invoice

PO#

Description/Account

Amount

Prepared by:

Approved by:

Date:

Date:

11/13/2024 3:03:34PM

Voucher List CITY OF SANTEE

Bank code :

ubgen

Voucher	Date Vendor	Invoice	PO#	Description/Account	Amount
32026	11/13/2024 10955 DEPARTMENT OF THE TREASURY	November 24 Retiree PPE 11/6/24		FED WITHHOLDING TAX FED WITHHOLDING & MEDICARE Total:	211.00 108,101.33 108,312.33
32064	11/13/2024 10956 FRANCHISE TAX BOARD	November 24 Retiree PPE 11/6/24		CA STATE TAX WITHHELD CA STATE TAX WITHHELD Total:	46.00 35,898.85 35,944.85
	2 Vouchers for bank code: ubgen	•		Bank total :	144,257.18
	2 Vouchers in this report			Total vouchers :	144,257.18

Prepared by:

Date:

Approved by: Date:

vchlist 11/13/2024 4:54:10PM

Voucher List CITY OF SANTEE

Bank code: ubgen Voucher Date Vendor Invoice PO# **Description/Account Amount** 137712 11/13/2024 14363 ANGUS ASPHALT INC CIP2024-37 RR **RETENTION RELEASE CIP2024-37** 14,952.25 Total: 14,952.25 137713 11/13/2024 10516 AWARDS BY NAVAJO 1024234 54834 **NAMETAGS** 23.71 23.71 Total: 137714 11/13/2024 12951 BERRY, BONNIE November 1, 2024 RETIREE HEALTH PAYMENTS 91.00 Total: 91.00 137715 11/13/2024 13292 BORDER RECAPPING LLC 24-0219031-008 54818 **TIRES** 241.66 Total: 241.66 137716 11/13/2024 10023 BUILDERS FENCE COMPANY INC 2026507 54993 FENCING MATERIALS & SUPPLIES 20.52 Total: 20.52 137717 11/13/2024 13990 C.P. RICHARDS SIGNS, INC. 538.15 65621 54838 VEHICLE ID DECALS 538.15 Total: 137718 11/13/2024 10876 CANON SOLUTIONS AMERICAINC 1400506442 CANON OCE MACHINE PAPER 387.27 387.27 Total: 137719 11/13/2024 13167 CARLTON OAKS GOLF & RESORT 2024-1 BREWS AND BITES VENDOR STIPE 250.00 Total: 250.00 137720 11/13/2024 12665 CARROLL BUSINESS SUPPLY 1002183-0 54841 **OFFICE SUPPLIES** 324.25 Total: 324.25 137721 AA8P94J COMPUTER EQUIPMENT 340.77 11/13/2024 10031 CDW GOVERNMENT LLC AA9135F **CREDIT - COMPUTER EQUIPMENT** -340.77 SECURITY SOFTWARE AB1H39J 54994 3,650.00 3,650.00 Total: 250.00 137722 11/13/2024 10971 CHICK-FIL-A INC 2024-1 BREWS AND BITES 2024 VENDOR: 250.00 Total: 52.01 137723 11/13/2024 10032 CINTAS CORPORATION 694 4206961106 54844 STATION SUPPLIES 4209118579 MISC SHOP RENTALS 54844 95.65

Voucher List CITY OF SANTEE

Bank code:

ubgen

Dank code.	ubgen						
Voucher	Date	Vendo	r	Invoice	PO #	Description/Account	Amount
137723	11/13/2024	10032	10032 CINTAS CORPORATION 694	(Continued)		Total :	147.66
137724	11/13/2024	10268	COOPER, JACKIE	November 1, 2024		RETIREE HEALTH PAYMENT Total:	91.00 91.00
137725	11/13/2024	10358	COUNTY OF SAN DIEGO	25CTOFSAN02 25CTOFSASN03	54987 54908	SHERIFF RADIOS 800 MHZ RADIO ACCESS Total :	2,714.00 2,507.50 5,221.50
137726	11/13/2024	10486	COUNTY OF SAN DIEGO	11062024		NOTICE OF EXEMPTION - BUILDING Total:	50.00 50.00
137727	11/13/2024	10333	COX COMMUNICATIONS	038997401; NOV24 094486701; NOV24		9951 RIVERWALK DR CITY HALL GROUP BILL Total :	114.00 3,396.92 3,510.92
137728	11/13/2024	14410	CRUMBL COOKIES	2024-1		BREWS AND BITES 2024 VENDOR : Total :	250.00 250.00
137729	11/13/2024	13129	DAVID TURCH AND ASSOCIATES	9162024	54881	HWY 52 COALITION CONSULTING (Total :	5,000.00 5,000.00
137730	11/13/2024	14557	DENISE ILĖSCAS	9042024		TUITION REIMBURSEMENT Total:	810.00 810.00
137731	11/13/2024	14926	EAGLES POINT SECURITY INC	23227 23228	54799 54799	SPECIAL EVENT SECURITY SPECIAL EVENT SECURITY Total:	2,284.38 124.32 2,408.70
137732	11/13/2024	14977	EMS LOGIK NARCBOX	35173	55035	EMS EQUIPMENT Total:	1,500.00 1,500.00
137733	11/13/2024	12224	ENNISS INC.	256180	54927	ROCK & SAND Total:	390.81 390.81
137734	11/13/2024	14446		282938A-110624 FOT0176870-NRC	55040	VEHICLE LEASING PROGRAM FLEET MAINTENANCE SERVICES	11,596.50 320.31

vchlist 11/13/2024 4:54:10PM

Voucher List CITY OF SANTEE

Bank code :	ubgen	9				
Voucher	Date	Vendor	Invoice	PO #	Description/Account	Amount
137734	11/13/2024	14446 14446 ENTERPRISE FM TRUST	(Continued)		Total :	11,916.81
137735	11/13/2024	12114 EPIC WINGS SANTEE	2024-1		BREWS AND BITES 2024 VENDOR : Total :	250.00 250.00
137736	11/13/2024	15067 EUROPEAN CAKE GALLERY	2024-1		BREWS AND BITES 2024 VENDOR : Total :	250.00 250.00
137737	11/13/2024	15377 FARM FRESH HOME FOODS	2024-1		BREWS AND BITES 2024 VENDOR : Total :	250.00 250.00
137738	11/13/2024	15411 FIEGER, DYLAN	24		EMPLOYEE REIMBURSEMENT Total:	35.00 35.00
137739	11/13/2024	12760 FOCUS PSYCHOLOGICAL	SANTEE2024-9	54919	COUNSELING SERVICES Total:	800.00 800.00
137740	11/13/2024	15422 FUENTES, JARED	10052024		EMPLOYEE REIMBURSEMENT Total :	220.00 220.00
137741	11/13/2024	14717 GIANT PIZZA KING	2024-1		BREWS AND BITES 2024 VENDOR :	250.00 250.00
137742	11/13/2024	15407 GREENFIELDS OUTDOOR FITNESS	S27753		MATERIALS & SUPPLIES Total:	101.18 101.18
137743	11/13/2024	11196 HD SUPPLY FACILITIES	9230566276 9230756224 CM 9230052280	54803 54803 54857	STATION SUPPLIES STATION SUPPLIES CR- SHOP SUPPLIES RETURNED Total:	217.34 28.34 -219.16 26.52
137744	11/13/2024	12850 HONEY DONUTS	2024-1		BREWS AND BITES 2024 VENDOR : Total :	250.00 250.00
137745	11/13/2024	12798 HOOLEY'S PUBLIC HOUSE	2024-1		BREWS AND BITES 2024 VENDOR : Total :	250.00 250.00
137746	11/13/2024	10454 INTERNATIONAL CITY/COUNTY	370348-4		ICMA MEMBERSHIP RENEWAL	1,200.00

Voucher List vchlist CITY OF SANTEE 11/13/2024 4:54:10PM

Bank code :	ubgen				#	
Voucher	Date	Vendor	Invoice	PO #	Description/Account	Amount
137746	11/13/2024	10454 10454 INTERNATIONAL CITY/CO	DUNTY (Continued)	1	Total :	1,200.00
137747	11/13/2024	10953 JIMMY'S FAMILY RESTAURANT	2024-8		BREWS AND BITES 2024 VENDOR : Total :	250.00 250.00
137748	11/13/2024	14229 JOBSITE SUPPLY CO	83500700	54858	CIP SUPPLIES Total:	68.14 68.14
137749	11/13/2024	13558 KIFER HYDRAULICS CO, INC	84189	54888	VEHICLE REPAIR PARTS Total:	292.06 292.06
137750	11/13/2024	13097 KRAVINGS FRUIT BAR	2024-1		BREWS AND BITES 2024 VENDOR / Total :	250.00 250.00
137751	11/13/2024	10204 LIFE ASSIST INC	1520939 1521122 1521263	54807 54807 54807	EMS SUPPLIES EMS SUPPLIES EMS SUPPLIES Total:	856.92 5,474.34 355.40 6,686.66
137752	11/13/2024	10174 LN CURTIS AND SONS	INV875799	55014	SAFETY APPAREL Total:	4,105.28 4,105.28
137753	11/13/2024	15225 LONG, CHERYL L	November 1, 2024		RETIREE HEALTH PAYMENTS Total:	91.00 91.00
137754	11/13/2024	14208 MINUTEMAN PRESS EL CAJON	66441 66458 66459	55046 55046 55046	BUS CARDS BUS CARDS BUS CARDS Total:	107.18 107.18 53.59 267.95
137755	11/13/2024	10507 GREAT AMERICA FINANCIAL SVCS	37752975; NOV24		MITEL MXE III CONTROLLER SATA : Total :	1,588.52 1,588.52
137756	11/13/2024	11829 NOTHING BUNDT CAKES	2024-1		BREWS AND BITES 2024 VENDOR : Total :	250.00 250.00
137757	11/13/2024	10444 OGGI'S PIZZA & BREWING CO	2024-1		BREWS AND BITES 2024 VENDOR	250.00

vchlist 11/13/2024 4:54:10PM

Voucher List CITY OF SANTEE

Bank code :	ubgen						
Voucher	Date	Vendo	or	Invoice	PO #	Description/Account	Amount
137757	11/13/2024	10444	10444 OGGI'S PIZZA & BREWING O	CO (Continued)		Total :	250.00
137758	11/13/2024	15201	PLAYMAX SURFACING INC	1937	54933	PLAY SURFACE PATCHIG MATERIA Total :	315.89 315.89
137759	11/13/2024	15248	PREMIER POOLS & SPA	6886		BUSINESS LICENSE REFUND Total:	42.00 42.00
137760	11/13/2024	12062	PURETEC INDUSTRIAL WATER	2200747	55043	DEIONIZED WATER SERVICE Total:	234.85 234.85
137761	11/13/2024	15343	QUADIENT FINANCE USA INC	2128-2		QUADIENT POSTAGE FUNDING Total :	165.00 165.00
137762	11/13/2024	10278	RAMSEY, JOAN	November 1, 2024		RETIREE HEALTH PAYMENTS Total:	91.00 91.00
137763	11/13/2024	10095	RASA	5836	54976	FY 2024/25 SURVEYING AND MAP (Total:	390.00 390.00
137764	11/13/2024	12237	RAYON, KYLE	November 1, 2024		RETIREE HEALTH PAYMENT Total:	91.00 91.00
137765	11/13/2024	12828	RICK ENGINEERING COMPANY	0104401	55023	AS-NEEDED ENGINEERING SERVIC Total:	1,070.00 1,070.00
137766	11/13/2024	11594	SAN DIEGO METROPOLITAN TRANSIT	MTS2025		MTS ROE APPLICATION - 2025 RAC Total :	750.00 750.00
137767	11/13/2024	10677	SANTEE CHAMBER OF COMMERCE	3919	54977	WINTER 2024 MAGAZINE ISSUE Total:	2,400.00 2,400.00
137768	11/13/2024	14797	SEDANO FORD OF LM INC	20499971	54895	VEHICLE REPAIR PART Total:	58.19 58.19
137769	11/13/2024	11910	SPECTRUM GAS PRODUCTS	00631340	55028	OXYGEN CYLINDER RENTAL Total:	310.50 310.50
137770	11/13/2024	11056	STANDARD ELECTRONICS	1838	54879	FIRE ALARM & SPRINKLER MONITO	2,268.84

vchlist 11/13/2024 4:54:10PM

Voucher List CITY OF SANTEE

Bank code :	ubgen					
Voucher	Date	Vendor	Invoice	PO #	Description/Account	Amount
137770	11/13/2024	11056 11056 STANDARD ELECTRONICS	(Continued)		Total :	2,268.84
137771	11/13/2024	10217 STAPLES ADVANTAGE	6014539356	54870	OFFICE SUPPLIES - P&B, E Total:	60.56 60.56
137772	11/13/2024	10119 STEVEN SMITH LANDSCAPE INC	2826	54812	A 1 LANDSCAPE SERVICES Total:	464.48 464.48
137773	11/13/2024	10572 SUNBELT RENTALS INC	160849790-0002	54814	FY24/25 EQUIPMENT RENTAL Total:	1,411.51 1,411.51
137774	11/13/2024	10250 THE EAST COUNTY	00146792 00146895		INVITATION TO BID - CITY HALL IMF ORDINANCE PUBLICATION Total :	805.00 168.00 973.00
137775	11/13/2024	15091 T-MOBILE USA INC	993045165; OCT24		CITY HALL Total :	1,125.83 1,125.83
137776	11/13/2024	12480 UNITED SITE SERVICES	114-13902179 114-13903184 114-13903185 114-13920265 114-13924608 114-13924613 114-13926995 114-13955626 114-13955632 INV-4785761	54960 54960 54960 54960 54960 54960 54960 55056 55056 54960	90 DAY EXTENSION RENTAL SERVI PORTABLE TOILET, FENCE & SINK PORTABLE TOILET, FENCE & SINK 90 DAY EXTENSION RENTAL SERVI Total:	774.02 829.47 829.47 764.82 764.82 2,674.45 1,333.56 352.58 764.82 2,975.80 160.28 12,224.09
137777	11/13/2024	15412 URBAN KITCHEN HOSPITALITY	1027-A	55066	MILITARY SUPPORT Total:	1,700.00 1,700.00
137778	11/13/2024	10642 USPS-POC	11032024		POSTAGE REIMBURSEMENT Total:	1,996.07 1,996.07
137779	11/13/2024	11305 VELOCITY TRUCK CENTERS	RA290037771	55011	EMERGENCY REPAIR OF V157	49,279.48

11/13/2024 4:54:10PM

Voucher List CITY OF SANTEE

Page 18

Bank code:

ubgen

Voucher	Date	Vendor	Invoice	PO#	Description/Account	- Amount
137779	11/13/2024			10#	Total :	49,279.48
			,			
137780	11/13/2024	1 15410 VORASANE, TYLER	349736		LIVESCAN	26.00
					Total:	26.00
137781	11/13/2024	12832 WEBB'S RV SUPPLY, INC	048165	55051	REPAIR OF TRAILER #V197	1,285.08
					Total :	1,285.08
137782	11/13/2024	10136 WEST COAST ARBORISTS INC	1-10558	54816	URBAN FORESTRY MANAGEMENT	10,134.00
			217539	54816	URBAN FORESTRY MANAGEMENT	6,333.75
			217540	54816	URBAN FORESTRY MANAGEMENT	9,699.83
			217541	54816	URBAN FORESTRY MANAGEMENT	1,013.40
			218084	54816	URBAN FORESTRY MANAGEMENT	5,742.60
			218084-A	54816	URBAN FORESTRY MANAGEMENT	6,965.60
			218085	54816	URBAN FORESTRY MANAGEMENT	2,533.50
			219242-A	54816	URBAN FORESTRY MANAGEMENT	4,463.85
			219752	54816	URBAN FORESTRY MANAGEMENT	3,438.50
			220781	54816	URBAN FORESTRY MANAGEMENT	675.60
			220782	54816	URBAN FORESTRY MANAGEMENT	1,719.25
					Total:	52,719.88
137783	11/13/2024	10148 WESTAIR GASES EQUIPMENT INC	0011921517	54872	SHOP SUPPLIES	377.12
					Total :	377.12
137784	11/13/2024	11151 WESTNET INC	28914	55012	1ST-IN ALERT ZIRD UPDATE	1,720.00
					Total :	1,720.00
137785	11/13/2024	10537 WETMORE'S	06P95899	54905	VEHICLE SUPPLIES	107.56
137703	11/13/2024	10337 WETWORLS	00133033	34903	Total:	107.56
					Total .	
137786	11/13/2024	15312 WILCOX SUPPLY INC	271802-1	54906	SMALL TOOLS	603.38
					Total :	603.38
137787	11/13/2024	12930 WILLIAMS, ROCHELLE	November 1, 2024		RETIREE HEALTH PAYMENTS	91.00
			,		Total :	91.00
137788	11/13/2024	12641 WITTORFF, VICKY DENISE	November 1, 2024		RETIREE HEALTH PAYMENTS	31.00

11/13/2024 4:54:10PM

Voucher List CITY OF SANTEE

Page 19

Bank code:

ubaen

Dalik Code .	apdeu						
Voucher	Date	Vendor		Invoice	PO #	Description/Account	Amount
137788	11/13/2024	1 12641	12641 WITTORFF, VICKY DENISE	(Continued)		Total :	31.00
77	Vouchers	for bank co	de: ubgen			Bank total :	204,391.83
77	Vouchers	in this repo	rt			Total vouchers :	204,391.83

Prepared by:

Date:

Approved by:

Date:

Date:

Payroll Processing Report CITY OF SANTEE

10/24/2024 to 11/6/2024-1 Cycle b

EARNINGS SECTION				DEDUCTIONS SECTION				LEAVE SECTION				
Туре	Hours/units	Rate	Amount Src	Plan	Base Wages	Deduction	Benefit/Cont	LvPlan_	Accrued	Taken	Banked	Lost
			e e	sb-3 sffa		72.08 3,636.70						
				sffapc st1cs3 st2cs3	91,821.58 15,855.73	1,035.32 2,754.65 475.67	-2,754.65 -475.67					
				texlif vaccpr	10,000.70	249.71 574.45	470.07					
				vaccpt vcanpr		204.75 318.41						
				vcanpt vgcipt		90.25 88.70						
				vghipr vision voladd	15,730.38	15.56 558.67 17.55						
				voldis vollad		218.13	155.27					
				vollif		155.31						
Grand Totals	16,614.79	_	764,697.24			270,120.95	327,557.94		Gross: Net:	764,697.24 494,576.29	9	

<< No Errors / 14 Warnings >>

Pardate World

11/14/2024 1:27:58PM

Voucher List

Bank code: ubgen Voucher Date Vendor Invoice PO# **Description/Account Amount** 137789 11/14/2024 10334 CHLIC 3441427 231.615.50 **HEALTH INSURANCE** Total: 231,615.50 137790 11/14/2024 14793 CONTROLLING INS COST IN CA, SCHOOL 2024-11 EMPLOYEE ASSISTANCE PROGRAI 414.47 Total: 414.47 137791 11/14/2024 10508 LIFE INSURANCE COMPANY OF October 2024 LIFE/LTD INSURANCE 3.022.73 September 2024 2,973.53 LIFE/LTD INSURANCE Total: 5,996.26 137792 11/14/2024 14458 METROPOLITAN LIFE INSURANCE 83304885 **DENTAL INSURANCE** 14,889.01 Total: 14,889.01 137793 11/14/2024 10785 RELIANCE STANDARD LIFE November 2024 **VOLUNTARY LIFE INSURANCE** 310.58 Total: 310.58 137794 11/14/2024 10424 SANTEE FIREFIGHTERS PPE 11/6/24 DUES/PEC/BENEVOLENT/BC EXP 4.813.91 Total: 4,813.91 137795 11/14/2024 10776 STATE OF CALIFORNIA PPE 11/6/24 WITHHOLDING ORDER 449.53 Total: 449.53 137796 11/14/2024 10776 STATE OF CALIFORNIA PPE 11/6/24 260.30 WITHHOLDING ORDER Total: 260.30 137797 11/14/2024 10001 US BANK PPE 11/6/24 PARS RETIREMENT 1,680.32 Total: 1,680.32 137798 11/14/2024 14600 WASHINGTON STATE SUPPORT PPE 11/6/24 WITHHOLDING ORDER 751.84 Total: 751.84 10 Vouchers for bank code: ubgen Bank total: 261,181.72 261.181.72 10 Vouchers in this report Total vouchers:

11/14/2024 1:27:58PM

Voucher List CITY OF SANTEE

Page 22

Bank code:

ubgen

Voucher

Date Vendor

Invoice

PO#

Description/Account

Amount

Prepared by: Date:

Approved by:

Date: 11-74-24

vchlist 11/15/2024 11:09:17AM

Voucher List CITY OF SANTEE

Bank code: ubgen

Voucher	Date Vendor	Invoice	PO#	Description/Acco	ount	Amount
6426989	11/15/2024 14704 457 MISSIONSQUARE	PPE 11/06/24		ICMA - 457	Total :	39,167.37 39,167.37
6606845	11/15/2024 14705 RHS MISSIONSQUARE	PPE 11/6/24		RETIREE HSA	Total :	5,129.21 5,129.21
	2 Vouchers for bank code : ubgen				Bank total :	44,296.58
	2 Vouchers in this report				Total vouchers :	44,296.58

Approved by

Date:

11/21/2024 10:25:25AM

Voucher List CITY OF SANTEE

Bank code: ubgen

Voucher	Date	Vendor	Invoice	PO #	Description/Account	Amount
178683	11/18/2024	12774 LIABILITY CLAIMS ACCOUNT	111424		LIABILITY CLAIMS	4,774.35
					Total :	4,774.35
	1 Vouchers	for bank code : ubgen			Bank total :	4,774.35
	1 Vouchers	in this report			Total vouchers :	4,774.35

Prepared by:

Date:

Approved by:

Date: 11 72 2

11/21/2024 11:16:17AM

Voucher List CITY OF SANTEE

Bank code :	ubgen				
Voucher	Date Vendor	Invoice	PO#	Description/Account	Amount
178734	11/18/2024 10482 TRISTAR RISK MANAGEMENT	121420		WORKERS COMP LOSSES; NOV24 Total:	39,872.23 39,872.23
1	Vouchers for bank code : ubgen			Bank total :	39,872.23
1	Vouchers in this report			Total vouchers :	39,872.23

Prepared by:_

Date:

Approved by:

Date:

11/21/2024 10:14:42AM

Voucher List CITY OF SANTEE

Bank code: ubgen

Voucher	Date	Vendor		Invoice	PO #	Description/Account	Amount
11243	11/19/2024	10353 PERS		11 24 3		RETIREMENT PAYMENT Total:	158,407.46 158,407.46
	1 Vouchers	for bank code :	ubgen			Bank total :	158,407.46
	1 Vouchers	in this report				Total vouchers :	158,407.46

Prepared by:
Date:

Approved by:

Date:

11/20/2024 1:28:31PM

Voucher List CITY OF SANTEE

Bank code: ubgen Date Vendor PO# Description/Account Voucher Invoice Amount 137799 11/20/2024 10003 A & B SAW & LAWNMOWER SHOP 54823 **EQUIPMENT REPAIR PART** 21.54 1532 Total: 21.54 137800 11/20/2024 14800 ADVANCE AUTO PARTS 3717428321936 54827 VEHICLE REPAIR PARTS 282.19 Total: 282.19 137801 11/20/2024 10010 AIS TRUST ACCOUNT NEW PORT 2881188 **EVENT INSURANCE** 1.640.00 Total: 1,640.00 137802 11/20/2024 11999 AMERICAN ASPHALT SOUTH INC PP#1 55034 CITYWIDE SLURRY SEAL AND ROA 1,020,622.78 PP#1-R RETENTION -51,031.14 Total: 969,591.64 137803 11/20/2024 10412 AT&T 000022481105 **TELEPHONE** 911.65 Total: 911.65 137804 11/20/2024 10020 BEST BEST & KRIEGER LLP LEGAL SVCS OCT 2024 LEGAL SVCS OCT 2024 83,227.69 Total: 83,227.69 137805 11/20/2024 13292 BORDER RECAPPING LLC 24-0221-1166-008 54818 VEHICLE SERVICE 200.98 Total: 200.98 137806 11/20/2024 12665 CARROLL BUSINESS SUPPLY 1002379-0 **OFFICE SUPPLIES** 104.70 Total: 104.70 137807 11/20/2024 10032 CINTAS CORPORATION 694 72.54 4209835707 54844 MISC SHOP RENTALS 54844 STATION SUPPLIES 52.01 4209850989 Total: 124.55 137808 11/20/2024 12153 CORODATA RECORDS RS7018590 54996 RECORDS MANAGEMENT 692.76 692.76 Total: 164.000.00 137809 11/20/2024 10719 COUNTY OF SAN DIEGO 4207 **ELECTION DEPOSIT** Total: 164,000.00 137810 11/20/2024 12655 DELL MARKETING LP 54627 MONTHLY WEBSITE HOSTING FEE 428.66 10776675732

vchlist 11/20/2024 1:28:31PM

Voucher List CITY OF SANTEE

Bank code :

ubgen

Voucher	Date	Vendor	Invoice	PO#	Description/Account	Amount
137810	11/20/2024	12655 DELL MARKETING LP	(Continued)		Total :	428.66
137811	11/20/2024	12438 DIESEL PRINT CO LLC	3588	54944	HOMETOWN HEROES BANNERS F	1,200.25 1,200.25
137812	11/20/2024	14811 DIGITECH COMPUTER LLC	60006296	54998	SLEMSA BILLING CONTRACT SERV	26,488.91 26,488.91
137813	11/20/2024	15438 DONATI, ALEXANDRA	357218		EMPLOYEE REIMBURSEMENT Total :	298.50 298.50
137814	11/20/2024	10058 ETS PRODUCTIONS INC	21308-ETS	54819	AUDIO VISUAL - BREWS & BITES Total :	2,965.00 2,965.00
137815	11/20/2024	11196 HD SUPPLY FACILITIES	9231182591 9231230614	54803 54803	STATION SUPPLIES STATION SUPPLIES Total :	426.93 90.94 517.87
137816	11/20/2024	10144 HDL COREN & CONE	SIN044359	54875	FY 24/25 PROP TAX AUDIT & INFO : Total :	4,987.50 4,987.50
137817	11/20/2024	14785 HEARTLAND FIRE	RRAO 091724-01		RRAO TRAINING Total:	4,125.00 4,125.00
137818	11/20/2024	10600 HINDERLITER DE LLAMAS & ASSOC	SIN043785 (A) SIN043785 (B)	54907	FY 24/25 QRTLY SALES TAX PREP SALES TAX AUDIT SVCS Q2/2024 Total:	2,400.00 10,030.59 12,430.59
137819	11/20/2024	13223 KOVAL, LAURA	10232024LK 11012024LK		LODGING EXPENSE REIMBURSEM MILEAGE REIMBURSEMENT Total:	1,995.31 159.46 2,154.77
137820	11/20/2024	10204 LIFE ASSIST INC	1523811	54807	EMS SUPPLIES Total:	1,386.86 1,386.86
137821	11/20/2024	14742 LOWNDES, BECKY	HL2024		CASH ADVANCE HOLIDAY LIGHTIN: Total:	250.00 250.00

11/20/2024 1:28:31PM

Voucher List CITY OF SANTEE

Page 29

Bank code :

ubgen

Voucher	Date	Vendor	Invoice	PO#	Description/Account	Amount
137822		10720 MALL MEDIA INC	25662U	10#	HOLIDAY LIGHTING SUPPLIES Total:	94.66 94.66
137823	11/20/2024	15252 MANERI TRAFFIC CONTROL INC	22667	54930	SIGNAGE Total:	91.59 91.59
137824	11/20/2024	15345 MANGUSING, STUART	286919		EMPLOYEE REIMBURSEMENT Total :	35.00 35.00
137825	11/20/2024	15434 MASSAGE BY DESIGN INC	4052		WELLNESS Total:	220.00 220.00
137826	11/20/2024	10921 MEDLIN, RICHARD	P19685		EMPLOYEE REIMBURSEMENT Total :	250.00 250.00
137827	11/20/2024	15424 MORROW-TRUVER, DARLENE	178043		EMPLOYEE REIMBURSEMENT Total:	30.00 30.00
137828	11/20/2024	12991 NATIONAL LIGHTING SUPPLY LLC	157085	54931	LIGHTING/ELECTRICAL SUPPLIES Total:	425.17 425.17
137829	11/20/2024	10218 OFFICE DEPOT	388722964001		FINANCE OFFICE SUPPLIES Total:	102.70 102.70
137830	11/20/2024	10308 O'REILLY AUTO PARTS	2968-239985 2968-241446 2968-241447 2968-241980 2968-242893 2968-243292 2968-245021 2968-245093 2968-245439 2968-245872 2968-247230 2968-247321 2968-247334 2968-247334	54864 54864 54864 54864 54864 54864 54864 54864 54864 54864 54864 54864	VEHICLE REPAIR PART VEHICLE REPAIR PARTS VEHICLE SUPPLIES VEHICLE SUPPLIES VEHICLE SUPPLIES VEHICLE SUPPLIES VEHICLE REPAIR PARTS VEHICLE SUPPLIES	270.45 12.07 66.78 25.80 31.24 48.46 72.41 15.07 81.25 150.84 183.66 54.26 -88.50 55.15

vchlist 11/20/2024

1:28:31PM

Voucher List CITY OF SANTEE

Bank code :

ubgen

builk couc .	abgen					
Voucher	Date	Vendor	Invoice	PO #	Description/Account	Amount
137830	11/20/2024	10308 10308 O'REILLY AUTO PARTS	(Continued)		Total :	978.94
137831	11/20/2024	10344 PADRE DAM MUNICIPAL WATER DIST	90000366; OCT24		GROUP BILL Total:	68,030.75 68,030.75
137832	11/20/2024	11901 PECK'S HEAVY FRICTION INC	309581	54894	VEHICLE REPAIR PARTS Total:	1,234.47 1,234.47
137833	11/20/2024	15437 PRINCE, CHRISTIAN	09496Z		EMPLOYEE REIMBURESMENT Total:	250.00 250.00
137834	11/20/2024	12062 PURETEC INDUSTRIAL WATER	2218157	55043	DEIONIZED WATER SERVICE Total:	234.85 234.85
137835	11/20/2024	10095 RASA	5839	54976	MAP CHECK - POPEYE'S Total:	350.00 350.00
137836	11/20/2024	15425 RENEWELL FLEET SERVICE LLC	2816	55073	VEHICLE REPAIR PARTS Total:	1,246.59 1,246.59
137837	11/20/2024	10097 ROMAINE ELECTRIC CORPORATION	12-062920-1 12-063192	54958 54958	VEHICLE SUPPLIES VEHICLE SUPPLIES Total:	164.64 165.12 329.76
137838	11/20/2024	10606 SD COUNTY SHERIFF'S DEPT	11122024CID	55065	CAL-ID PROGRAM Total:	5,471.00 5,471.00
137839	11/20/2024	10768 SANTEE SCHOOL DISTRICT	9598 9599 9600	54810 54810 54810	SANTEE SCHOOL DISTRICT TRANS SANTEE SCHOOL DISTRICT TRANS SANTEE SCHOOL DISTRICT TRANS Total:	71.68 268.80 593.00 933.48
137840	11/20/2024	13206 SHARP BUSINESS SYSTEMS	9005050672	54984	SHARP COPY 2024.10+OVG 07-09 Total:	1,344.42 1,344.42
137841	11/20/2024	11910 SPECTRUM GAS PRODUCTS	00631671	55028	OXYGEN CYLINDER RENTAL Total:	580.50 580.50

Page 30

11/20/2024 1:28:31PM

Voucher List CITY OF SANTEE

Page 31

Bank code :

ubgen

Voucher	Date Vendor	Invoice	PO #	Description/Account	Amount
137842	11/20/2024 10217 STAPLES ADVANTAGE	6014950590 6014950591 6015024006 CR	54869 54870 54869	FY 24/25 OFFICE SUPPLIES - FINAN OFFICE SUPPLIES - P&B, E SUPPLIES RETURN FOR CREDIT Total:	203.12 110.85 -20.11 293.86
137843	11/20/2024 10617 STATE OF CALIFORNIA	L0519830352		APR 1- JUN 30 2024 UNEMPLOYME Total :	67.51 67.51
137844	11/20/2024 14388 STOUT, TRAVIS	5453025		WEARING APPAREL Total:	156.30 156.30
137845	11/20/2024 15436 TAKATA, TRAVIS	462684		EMPLOYEE REIMBURSEMENT Total:	222.50 222.50
137846	11/20/2024 10316 TCB EMBROIDERY	19590	54938	FY24/25 PSD UNIFORM APPAREL Total :	25.00 25.00
137847	11/20/2024 10250 THE EAST COUNTY	00146891 00147094 00147095 00147096		INVITATION TO BID - CUYAMACA RI NOTICE OF INTENT - ADOPT A NEG NOTICE OF PUBLIC HEARING - THE NOTICE OF PUBLIC HEARING - AEF Total :	798.00 238.00 185.50 192.50 1,414.00
137848	11/20/2024 14687 WEX BANK	100890874		FLEET CARD FUELING Total:	18,008.52 18,008.52
137849	11/20/2024 10331 WHITE CAP LP	10020642926	54961	TOOLS, MATERIALS & SUPPLIES Total:	13.51 13.51
137850	11/20/2024 15189 ZERO FOODPRINT	3778	54698	SB1383 CONSULTANT Total:	26,290.50 26,290.50
	52 Vouchers for bank code: ubgen			Bank total :	1,406,757.19
	52 Vouchers in this report			Total vouchers :	1,406,757.19

11/20/2024 1:28:31PM

Voucher List CITY OF SANTEE

Page 32

Bank code :

ubgen

Voucher

Date

Vendor

Invoice

PO#

Description/Account

Amount

Prepared by:_ Date:____

Approved by: _

Date: _

11/20/2

vchlist 11/27/2024 12:59:34PM

Voucher List CITY OF SANTEE

Bank code :	ubgen					
Voucher	Date	Vendor	Invoice	PO #	Description/Account	Amount
137851	11/27/2024	12724 AMERICAN FIDELITY ASSURANCE	D783691		VOLUNTARY LIFE INS-AM FIDELITY Total:	4,262.88 4,262.88
137852	11/27/2024	12903 AMERICAN FIDELITY ASSURANCE CO	2353919B 2353920B		FLEXIBLE SPENDING ACCOUNT FLEXIBLE SPENDING ACCOUNT Total:	3,064.37 3,064.37 6,128.74
137853	11/27/2024	12722 FIDELITY SECURITY LIFE	166535588		EYEMED - VOLUNTARY VISION Total:	1,088.97 1,088.97
137854	11/27/2024	10844 FRANCHISE TAX BOARD	PPE 11/20/24		WITHHOLDING ORDER Total:	677.11 677.11
137855	11/27/2024	10508 LIFE INSURANCE COMPANY OF	November 2024	V _i	LIFE/LTD INSURANCE Total:	3,157.68 3,157.68
137856	11/27/2024	14452 MEDICAL AIR SERVICES ASSC	1979642	'	MEDICAL AIR TRANSPORT SVCS Total:	165.00 165.00
137857	11/27/2024	14458 METROPOLITAN LIFE INSURANCE	83304886		VOLUNTARY LEGAL Total:	336.00 336.00
137858	11/27/2024	10784 NATIONAL UNION FIRE INSURANCE	November 2024		VOLUNTARY AD&D Total:	35.05 35.05
137859	11/27/2024	10335 SAN DIEGO FIREFIGHTERS FEDERAL	November 2024		LONG TERM DISABILITY-SFFA Total:	1,386.50 1,386.50
137860	11/27/2024	10424 SANTEE FIREFIGHTERS	PPE 11/20/24		DUES/PEC/BENEVOLENT/BC EXP Total:	4,813.91 4,813.91
137861	11/27/2024	10776 STATE OF CALIFORNIA	PPE 11/20/24		WITHHOLDING ORDER Total:	449.53 449.53
137862	11/27/2024	10776 STATE OF CALIFORNIA	PPE 11/20/24		WITHHOLDING ORDER Total:	260.30 260.30

11/27/2024 12:59:34PM

Voucher List CITY OF SANTEE

Page 34

Bank code: ubgen

Voucher	Date	Vendor	Invoice	PO#	Description/Account	Amount
137863	11/27/2024	14467 TEXAS LIFE INSURANCE COMPANY	SM0F0U20241014001		VOLUNTARY INS RIDERS Total:	499.35 499.35
137864	11/27/2024	10001 US BANK	PPE 11/20/24		PARS RETIREMENT Total:	1,717.64 1,717.64
137865	11/27/2024	14600 WASHINGTON STATE SUPPORT	PPE 11/20/24		WITHHOLDING ORDER Total:	751.84 751.84
1	I5 Vouchers f	or bank code: ubgen			Bank total :	25,730.50
1	5 Vouchers in	n this report			Total vouchers :	25,730.50

Prepared by:_		ncl	1	
Date:		1100	21	_
Approved by:	CB	ile	- 4	
Date:	1-27.	-24		

vchlist 11/27/2024

2:56:31PM

Voucher List CITY OF SANTEE

Bank code:

ubgen

Total: 2,174.63 11/27/2024 11139 ACE UNIFORMS AND ACCESSORIES VS0119956 54825 WEARING APPAREL 617.74 Total: 617.74 11/27/2024 11139 ACE UNIFORMS, LLC - SAN DIEGO SD0192489 54825 WEARING APPAREL 140.96 SD0192891 54825 WEARING APPAREL 140.96 SD0194149 54825 WEARING APPAREL 156.69 SD0194253 54825 WEARING APPAREL 78.35 SD0196622 54825 WEARING APPAREL 78.35 SD0197431 54825 WEARING APPAREL 78.35	Voucher	Date	Vendor	Invoice	PO #	Description/Account		Amount
11/27/2024 11139 ACE UNIFORMS AND ACCESSORIES VS0119956 54825 WEARING APPAREL 617.74 101/27/2024 11139 ACE UNIFORMS, LLC - SAN DIEGO SD0192489 54825 WEARING APPAREL 140.96 SD0192891 54825 WEARING APPAREL 140.96 SD0194149 54825 WEARING APPAREL 165.89 SD0194253 54825 WEARING APPAREL 78.35 SD0197431 54825 WEARING APPAREL 70.55 Total : 701.86	137866	11/27/2024	14650 A GARAGE DOOR AND GATE STORE	108692803	54824	APPARATUS DOOR AND GATE REF	PAIR;	2,174.63
1/127/2024 11139 ACE UNIFORMS, LLC - SAN DIEGO SD0192489 54825 WEARING APPAREL 140,96 SD0192489 54825 WEARING APPAREL 140,96 SD0192489 54825 WEARING APPAREL 140,96 SD0194149 54825 WEARING APPAREL 156,89 SD0194253 54825 WEARING APPAREL 78,35 SD0194253 54825 WEARING APPAREL 78,35 SD0196622 54825 WEARING APPAREL 78,35 SD0196622 54825 WEARING APPAREL 78,35 SD0197431 S4825 WEARING APPAREL 78,35 SD0197431 S4825 WEARING APPAREL 78,35 SD0197431 S4825 PEST CONTROL SERVICES G32,65 SD0197431 S4825 PEST CONTROL SERVICES G32,65 SD0197431 S4828 PEST CONTROL SERVICES G32,65 SD0197431 S01974311 S48281 SD0197431 S01974311 S01974311 S01974311 S						Т	otal:	2,174.63
11/27/2024 11139 ACE UNIFORMS, LLC - SAN DIEGO SD0192489 54825 WEARING APPAREL 140.96 SD0194149 54825 WEARING APPAREL 140.96 SD0194149 54825 WEARING APPAREL 156.69 SD0194253 54825 WEARING APPAREL 78.35 SD0196622 54825 WEARING APPAREL 160.55 Total : 701.86 Total : 70	137867	11/27/2024	11139 ACE UNIFORMS AND ACCESSORIES	VS0119956	54825	WEARING APPAREL		617.74
SD0192891 54825 WEARING APPAREL 140.96 SD0194149 54825 WEARING APPAREL 156.69 SD0194253 54825 WEARING APPAREL 78.35 SD0196622 54825 WEARING APPAREL 78.35 SD0196622 54825 WEARING APPAREL 78.35 SD0197431 54825 WEARING APPAREL 78.35 SD0197431 54825 WEARING APPAREL 701.86 Total : 701.86 To						To	otal :	617.74
SD0194149 54825 WEARING APPAREL 156.69 SD0194253 54825 WEARING APPAREL 78.35 SD019622 54825 WEARING APPAREL 78.35 SD019622 54825 WEARING APPAREL 78.35 SD0197431 54825 WEARING APPAREL 78.35 Total : 701.86 SD0197431 54825 WEARING APPAREL 106.55 Total : 701.86 SD0197431 S4825 WEARING APPAREL 106.55 Total : 701.86 SD0197431 S4825 PEST CONTROL SERVICES 315.25 S00197431 S4828 PEST CONTROL SERVICES S03.26 S632.66 S68638 S4828 PEST CONTROL SERVICES S03.26 S6838 S4828 PEST CONTROL SERVICES S03.26 S6838 S4828 PEST CONTROL SERVICES S03.26 S6804 S4828 PEST CONTROL SERVICES S03.26 S6804 S6828 PEST CONTROL SERVICES S63.26 S69.00 S6804 S6828 PEST CONTROL SERVICES S63.26 S69.00 S69503 S4828 PEST CONTROL SERVICES S63.26 S69.00 S69503 S4828 PEST CONTROL SERVICES S63.26 S69.00 S69503 S4828 PEST CONTROL SERVICES S63.26 S69.00 S69503 S6428 PEST CONTROL SERVICES S63.26 S69503 S69503 S6428 PEST CONTROL SERVICES S69.00 S69503 S69503 S6428 PEST CONTROL SERVICES S69.00 S69503 S6950	137868	11/27/2024	11139 ACE UNIFORMS, LLC - SAN DIEGO	SD0192489	54825	WEARING APPAREL		140.96
SD0194253 54825 WEARING APPAREL 78.35 SD0196622 54825 WEARING APPAREL 78.35 SD0196622 54825 WEARING APPAREL 78.35 SD0197431 54825 WEARING APPAREL 78.35 Total : 701.86 Total :				SD0192891	54825	WEARING APPAREL		140.96
SD0196622 54825 WEARING APPAREL 78.35 SD0197431 54825 WEARING APPAREL 106.55 Total : 701.86				SD0194149	54825	WEARING APPAREL		156.69
106.55 Total 106.				SD0194253	54825	WEARING APPAREL		
Total: 701.86 1/27/2024 13456 AGRICULTURAL PEST CONTROL 764696 54828 PEST CONTROL SERVICES 135.25 766560 54828 PEST CONTROL SERVICES 295.00 768838 54828 PEST CONTROL SERVICES 295.00 768804 54828 PEST CONTROL SERVICES 295.00 769502 54828 PEST CONTROL SERVICES 225.00 769503 54828 PEST CONTROL SERVICES 225.00 769503 54828 PEST CONTROL SERVICES 632.65 771340 54828 PEST CONTROL SERVICES 632.65 773595 54828 PEST CONTROL SERVICES 632.65 773948 54828 PEST CONTROL SERVICES 200.00 773948 54828 PEST CONTROL SERVICES 245.00 773948 54828 PEST CONTROL SERVICES 245.00 773948 54828 PEST CONTROL SERVICES 245.00 764.00 7				SD0196622	54825	WEARING APPAREL		78.35
1/27/2024 13456 AGRICULTURAL PEST CONTROL				SD0197431	54825	WEARING APPAREL		106.55
766560						To	otal :	701.86
768638 54828 PEST CONTROL SERVICES 295.00 768804 54828 PEST CONTROL SERVICES 135.25 769502 54828 PEST CONTROL SERVICES 225.00 769503 54828 PEST CONTROL SERVICES 135.25 771340 54828 PEST CONTROL SERVICES 135.25 7713595 54828 PEST CONTROL SERVICES 632.65 773595 54828 PEST CONTROL SERVICES 200.00 773948 54828 PEST CONTROL SERVICES 185.25 774163 54828 PEST CONTROL SERVICES 245.00 Total: 2,821.30 1/27/2024 14241 ALL-AMERICAN LEADERSHIP 20504 54943 ANNUAL SUBSCRIPTION 12,000.00 Total: 12,000.00 1/27/2024 10510 AMAZON WEB SERVICES, INC 1918224189 CLOUD STORAGE SERVICES 100.00 1/27/2024 11445 AMERICAN MESSAGING L1072898YK FD PAGER SERVICE 219.10 Total: 219.10	137869	11/27/2024	13456 AGRICULTURAL PEST CONTROL	764696	54828	PEST CONTROL SERVICES		135.25
768638				766560	54828	PEST CONTROL SERVICES		632.65
1/27/2024 14241 ALL-AMERICAN LEADERSHIP 20504 54943 20500 20				768638		PEST CONTROL SERVICES		
769502 54828 PEST CONTROL SERVICES 225.00 769503 54828 PEST CONTROL SERVICES 135.25 771340 54828 PEST CONTROL SERVICES 632.65 773955 54828 PEST CONTROL SERVICES 200.00 773948 54828 PEST CONTROL SERVICES 200.00 774163 54828 PEST CONTROL SERVICES 245.00 Total: 2,821.30 1/27/2024 14241 ALL-AMERICAN LEADERSHIP 20504 54943 ANNUAL SUBSCRIPTION 12,000.00 1/27/2024 10510 AMAZON WEB SERVICES, INC 1918224189 CLOUD STORAGE SERVICES 100.00 1/27/2024 11445 AMERICAN MESSAGING L1072898YK FD PAGER SERVICE 219.10 Total: 219.10				768804	54828	PEST CONTROL SERVICES		135.25
771340 54828 PEST CONTROL SERVICES 632.65 773595 54828 PEST CONTROL SERVICES 200.00 773948 54828 PEST CONTROL SERVICES 185.25 774163 54828 PEST CONTROL SERVICES 185.25 774163 54828 PEST CONTROL SERVICES 245.00 Total: 2,821.30 1/27/2024 14241 ALL-AMERICAN LEADERSHIP 20504 54943 ANNUAL SUBSCRIPTION 12,000.00 Total: 12,000.00 1/27/2024 10510 AMAZON WEB SERVICES, INC 1918224189 CLOUD STORAGE SERVICES 100.00 1/27/2024 11445 AMERICAN MESSAGING L1072898YK FD PAGER SERVICE 219.10 Total: 219.10				769502	54828	PEST CONTROL SERVICES		
773595 54828 PEST CONTROL SERVICES 200.00 773948 54828 PEST CONTROL SERVICES 185.25 774163 54828 PEST CONTROL SERVICES 245.00 Total: 2,821.30 1/27/2024 14241 ALL-AMERICAN LEADERSHIP 20504 54943 ANNUAL SUBSCRIPTION 12,000.00 1/27/2024 10510 AMAZON WEB SERVICES, INC 1918224189 CLOUD STORAGE SERVICES 100.00 1/27/2024 11445 AMERICAN MESSAGING L1072898YK FD PAGER SERVICE 219.10 Total: 219.10				769503	54828	PEST CONTROL SERVICES		135.25
773948 54828 PEST CONTROL SERVICES 185.25 774163 54828 PEST CONTROL SERVICES 245.00 Total: 2,821.30 1/27/2024 14241 ALL-AMERICAN LEADERSHIP 20504 54943 ANNUAL SUBSCRIPTION 12,000.00 Total: 12,000.00 1/27/2024 10510 AMAZON WEB SERVICES, INC 1918224189 CLOUD STORAGE SERVICES 100.00 1/27/2024 11445 AMERICAN MESSAGING L1072898YK FD PAGER SERVICE 219.10 Total: 219.10				771340	54828	PEST CONTROL SERVICES		632.65
774163 54828 PEST CONTROL SERVICES 245.00 Total: 2,821.30 1/27/2024 14241 ALL-AMERICAN LEADERSHIP 20504 54943 ANNUAL SUBSCRIPTION 12,000.00 Total: 12,000.00 1/27/2024 10510 AMAZON WEB SERVICES, INC 1918224189 CLOUD STORAGE SERVICES 100.00 Total: 100.00 1/27/2024 11445 AMERICAN MESSAGING L1072898YK FD PAGER SERVICE 219.10 Total: 219.10				773595	54828	PEST CONTROL SERVICES		200.00
Total: 2,821.30 1/27/2024 14241 ALL-AMERICAN LEADERSHIP 20504 54943 ANNUAL SUBSCRIPTION 12,000.00 Total: 12,000.00 Total: 12,000.00 Total: 100.00 Total: 100.00 Total: 100.00 Total: 2998/K FD PAGER SERVICE Total: 219.10				773948	54828	PEST CONTROL SERVICES		185.25
1/27/2024 14241 ALL-AMERICAN LEADERSHIP 20504 54943 ANNUAL SUBSCRIPTION 12,000.00 Total: 12,000.00 1/27/2024 10510 AMAZON WEB SERVICES, INC 1918224189 CLOUD STORAGE SERVICES 100.00 Total: 100.00 1/27/2024 11445 AMERICAN MESSAGING L1072898YK FD PAGER SERVICE 219.10 Total: 219.10				774163	54828	PEST CONTROL SERVICES		245.00
Total: 12,000.00 1/27/2024 10510 AMAZON WEB SERVICES, INC 1918224189 CLOUD STORAGE SERVICES 100.00 Total: 100.00 1/27/2024 11445 AMERICAN MESSAGING L1072898YK FD PAGER SERVICE 219.10 Total: 219.10						To	otal :	2,821.30
1/27/2024 10510 AMAZON WEB SERVICES, INC 1918224189 CLOUD STORAGE SERVICES 100.00 Total: 100.00 1/27/2024 11445 AMERICAN MESSAGING L1072898YK FD PAGER SERVICE 219.10 Total: 219.10	137870	11/27/2024	14241 ALL-AMERICAN LEADERSHIP	20504	54943	ANNUAL SUBSCRIPTION		12,000.00
Total: 100.00 1/27/2024 11445 AMERICAN MESSAGING L1072898YK FD PAGER SERVICE 219.10 Total: 219.10						To	otal:	12,000.00
Total: 100.00 1/27/2024 11445 AMERICAN MESSAGING L1072898YK FD PAGER SERVICE 219.10 Total: 219.10	137871	11/27/2024	10510 AMAZON WEB SERVICES, INC	1918224189		CLOUD STORAGE SERVICES		100.00
Total: 219.10						To	otal:	100.00
Total: 219.10	137872	11/27/2024	11445 AMERICAN MESSAGING	L1072898YK		FD PAGER SERVICE		219.10
1/27/2024 15380 ANDERSON, MARK 1112 INSTRUCTOR PAYMENT 504.00						To	otal:	219.10
	137873	11/27/2024	15380 ANDERSON, MARK	1112		INSTRUCTOR PAYMENT		504.00

vchlist 11/27/2024

2:56:31PM

Voucher List CITY OF SANTEE

Bank code: ubgen Voucher Date PO# Vendor Invoice Description/Account Amount 137873 11/27/2024 15380 15380 ANDERSON, MARK (Continued) Total: 504.00 137874 11/27/2024 10189 ATTENTION GETTERS DESIGN INC 54201 54832 VEHICLE ID DECALS 106.09 Total: 106.09 137875 11/27/2024 10293 AUTO ZONE INC 03347130395 54833 VEHICLE REPAIR PARTS 32.71 32.71 Total: 137876 11/27/2024 14306 AZTEC LANDSCAPING INC J1905 54798 **CUSTODIAL SERVICES - PARKS** 4.972.43 J1917 54798 **CUSTODIAL SERVICES - PARKS** 352.80 5,325.23 Total: 137877 11/27/2024 13292 BORDER RECAPPING LLC 24-0217698-008 54818 **VEHICLE SUPPLIES** 2,339.93 2,339.93 Total: 137878 11/27/2024 10876 CANON SOLUTIONS AMERICA INC 54839 PLOTTER MAINTENANCE & USAGE 219.94 4040888377 Total: 219.94 137879 11/27/2024 11402 CARROLL, JUDI 12012024-96 MEADOWBROOK HARDSHIP PROGRAM 135.11 Total: 135.11 137880 11/27/2024 12349 CHOICE LOCKSMITHING 100124TCCP 54843 LOCKSMITH SERVICES 267.68 267.68 Total: 137881 11/27/2024 10032 CINTAS CORPORATION 694 4210569428 54844 MISC SHOP RENTALS 74.37 Total: 74.37 137882 5237518903 55039 FIRST-AID KIT SERVICE 1.000.46 11/27/2024 12328 CINTAS CORP. #2 Total: 1,000.46 137883 11/27/2024 11409 CLAYTON, SYLVIA 12012024-340 MEADOWBROOK HARDSHIP PROGRAM 141.39 Total: 141.39 11/27/2024 15152 COAR DESIGN GROUP 22547 54666 NEW FIRE STATION AT CITY OPERATIC 78,600.00 137884 Total: 78,600.00 137885 11/27/2024 10161 CORE SERVICES INC 91166 54916 **CUSTODIAL SERVICES - OFFICES** 5,043.39 Total: 5,043.39

11/27/2024

2:56:31PM

Voucher List CITY OF SANTEE

Bank code: ubgen PO# Description/Account Voucher Date Vendor Invoice Amount 137886 11/27/2024 12153 CORODATA RECORDS RS7037804 54996 RECORD STORAGE.RETRIEVAL&DEST 1.049.88 Total: 1,049.88 137887 11/27/2024 11862 CORODATA SHREDDING INC DN1493921 DOCUMENT SERVICES 96.69 Total: 96.69 137888 11/27/2024 10171 COUNTY OF SAN DIEGO AUDITOR & 08/2024 AGENCY REV2 08/2024 AGENCY PARK CITE REPT 37.50 10/2024 AGENCY REV 10/2024 AGENCY PARK CITE REPT 213.75 10/2024 DMV REVENUE 10/2024 DMV PARK CITE REPT 366.00 10/2024 PHOENIX REV 10/2024 PHOENIX CITE REV REPT 698.00 1,315.25 Total: 54987 SHERIFF RADIOS 2,094.50 137889 11/27/2024 10358 COUNTY OF SAN DIEGO 25CTOFSAN04 25CTOFSASN04 54908 800 RADIO ACCESS FEES 2,094.50 4,189.00 Total: 196.68 052335901; NOV24 8950 COTTONWOOD AVE 137890 11/27/2024 10333 COX COMMUNICATIONS 063453006; NOV24 9534 VIA ZAPADOR 97.80 064114701; NOV24 8115 ARLETTE ST 197.42 Total: 491.90 55018 SMART TRAFFIC SIGNAL EQUIPMENT 19,145.51 137891 11/27/2024 12655 DELLMARKETING LP 10778224794 Total: 19,145.51 **APRIL-JUN 2024** APRIL - JUNE 2024 SMIP FEES 2,376.53 137892 11/27/2024 10433 DEPARTMENT OF CONSERVATION JAN-MAR 2024 JANUARY - MARCH 2024 SMIP FEES 249.66 JUL-SFP 2023 JULY - SEPTEMBER 2023 SMIP FEES 2.599.53 OCTOBER - DECEMBER 2023 SMIP FEE 9,388.69 OCT-DEC 2023 Total: 14,614.41 LEGISLATIVE ADVOCACY SERVICES 1,500.00 11/27/2024 12593 ELLISON WILSON ADVOCACY LLC 2024-11-07 54917 137893 Total: 1,500.00 ANNUAL LADDER TESTING 4,866.50 137894 11/27/2024 13565 FAILSAFE TESTING LLC 13818 54874 4,866.50 Total: WILDLAND FIRE HOSE 9,200.77 137895 11/27/2024 10009 FIRE ETC 193807 54598

11/27/2024 2:56:31PM

Voucher List CITY OF SANTEE

Bank code: ubgen Voucher Date Vendor PO# Invoice Description/Account Amount 137895 11/27/2024 10009 10009 FIRE FTC (Continued) Total: 9,200,77 137896 11/27/2024 12760 FOCUS PSYCHOLOGICAL SANTEE2024-10 54919 COUNSELING SERVICES 800.00 800.00 Total: 137897 11/27/2024 12120 GEOCON INCORPORATED 124100244 53284 GEOTECHNICAL REVIEW - SLOPE ST. 330.00 Total: 330.00 137898 11/27/2024 12638 GEORGE HILLS COMPANY, INC. INV1030232 LIABILITY CLAIM FEE 25.00 Total: 25.00 137899 11/27/2024 11196 HD SUPPLY FACILITIES 54803 9229786184 STATION SUPPLIES 76.76 9231421128 55060 **FACILITIES MAINTENANCE SUPPLIES** 924.58 1,001.34 Total: ÌDIQ7415 137900 11/27/2024 15440 IDIQ ID PROTECTION 525.60 IDIQ7821 551.70 ID PROTECTION 1,077.30 Total: 137901 11/27/2024 15316 JD ANIMAL REMOVAL INC 1789 54805 DEAD ANIMAL REMOVAL SERVICE 1.440.00 Total: 1,440.00 137902 12210 OCTOBER WEBSITE CONSULTANT SUF 112.50 11/27/2024 14956 JET ADVERTISING LLC 54953 112.50 Total: 137903 11/27/2024 15015 KAISER SOUTH (CARE HMO) ACID 11150 **REFUND - AMBULANCE BILLING** 894.37 894.37 Total: 137904 11/27/2024 10906 KRONOS INC 12317905 55045 SOFTWARE UPGRADE 4.999.94 Total: 4,999,94 1523641 54807 **EMS SUPPLIES** 1,680.49 137905 11/27/2024 10204 LIFE ASSIST INC 1525501 54807 **EMS SUPPLIES** 422.24 1525598 54807 **EMS SUPPLIES** 1,091.44 3,194.17 Total: **EMPLOYEE REIMBURSEMENT** 185.09 825258 137906 11/27/2024 15126 MENDOZA, SAMUEL

11/27/2024

2:56:31PM

Voucher List CITY OF SANTEE

Bank code: ubgen Voucher Date Vendor Invoice PO# Description/Account Amount 137906 11/27/2024 15126 15126 MENDOZA, SAMUEL (Continued) 185.09 Total: 137907 11/27/2024 11285 MGT OF AMERICA CONSULTING LLC 60978 54877 FY 24/25 STATE MANDATE COST CLAIM 2,875.00 2,875.00 Total: 137908 11/27/2024 15428 MISSION GORGE SQUARE 002516-2024 REFUNDABLE DEPOSIT 3.500.00 Total: 3,500.00 137909 11/27/2024 15342 NAPA AUTO PARTS 950160 55003 VEHICLE REPAIR PARTS 135,10 Total: 135,10 137910 11/27/2024 10640 NEOGOV INV-44800 SUBSCRIPTION FEES - NEOGOV ONBO 12,712.08 12,712.08 Total: 137911 11/27/2024 10344 PADRE DAM MUNICIPAL WATER DIST 29700015: OCT24 CONSTRUCTION METER -18.6290000367: NOV24 **GROUP BILL** 51,520.95 Total: 51,502.33 137912 11/27/2024 11442 PATTERSON, EDWARD 12012024-225 MEADOWBROOK HARDSHIP PROGRAM 130.36 130.36 Total: 11.066.08 137913 11/27/2024 10093 PLAYPOWER LT FARMINGTON INC 1400289980 55004 WEST HILLS PARK PLAYGROUND PART 55004 11.066.08 Total: 137914 11/27/2024 15393 REC CONSULTANTS INC 1951-1 55079 PLAN REVIEW - AUBREY GLEN 6.770.00 6,770.00 Total: 12488 54868 2025-29 CONSOLIDATED PLAN 2,612.50 137915 11/27/2024 15314 RSG INC Total: 2,612.50 137916 11/27/2024 15246 SAFELITE AUTO GLASS 060974 54954 VEHICLE REPAIR 1,199.32 1,199.32 Total: 137917 11/27/2024 10407 SAN DIEGO GAS & ELECTRIC 34223805628; NOV24 ROW / MEDIANS (GAS) 238.10 43940205509; NOV24 LMD 2,442.50 BALLFIELDS; FACILITIES; PARKS 28,182.66 79900685777: NOV24 9,629.35 85097421694; NOV24 CITY HALL GROUP BILL

vchlist 11/27/2024 2:56:31PM

Voucher List CITY OF SANTEE

Bank code :	ubgen					
Voucher	Date	Vendor	Invoice	PO #	Description/Account	Amount
137917	11/27/2024	10407 SAN DIEGO GAS & ELECTRIC	(Continued)		Total:	40,492.61
137918	11/27/2024	13061 SAN DIEGO HUMANE SOCIETY &	NOV-24	54959	ANIMAL CONTROL SERVICES Total:	38,674.00 38,674.00
137919	11/27/2024	14881 SANCON TECHNOLOGIES, INC.	7 7R	54600	CITYWIDE CMP LINING AND REHAB PR PROGRESS PAYMENT #7 RETENTION Total :	188,482.72 -9,424.14 179,058.5 8
137920	11/27/2024	10768 SANTEE SCHOOL DISTRICT	9606 9607 9608	55044 55044 55044	JOINT USE FIELDS - RIO SECO JOINT USE FIELDS - RIO SECO JOINT USE FIELDS - RIO SECO Total :	700.51 2,223.02 1,087.67 4,011.20
137921	11/27/2024	14523 SCA OF CA, LLC	158770PS	54811	STREET SWEEPING SVCS Total:	31,019.58 31,019.58
137922	11/27/2024	14797 SEDANO FORD OF LM INC	20496210 20501925 20501939 CM20491909 CM20496763 CM20497826	54895 54895 54895 54895 54895 54895	VEHICLE REPAIR PARTS VEHICLE REPAIR PART VEHICLE REPAIR PARTS CREDIT ON ACCOUNT CREDIT ON ACCOUNT CREDIT ON ACCOUNT Total:	46.82 27.21 219.56 -100.00 -108.50 -8.64 76.45
137923	11/27/2024	13206 SHARP BUSINESS SYSTEMS	9005083535	54984	SHARP COPY 2024.12 Total:	932.80 932.80
137924	11/27/2024	10585 SHARP REES-STEALY MEDICAL	101571		PRE EMPLOYMENT PHYSICALS Total:	171.00 171.00
137925	11/27/2024	11910 SPECTRUM GAS PRODUCTS	00865992	55028	OXYGEN CYLINDER RENTAL Total:	25.20 25.20
137926	11/27/2024	14240 SPICER CONSULTING GROUP	1733	54687	ASSMNT ENG & CFD SVCS FY 23-24 Total:	2,763.56 2,763.56
137927	11/27/2024	11403 ST JOHN, LYNNE	12012024-78		MEADOWBROOK HARDSHIP PROGRAM	135.37

137933

11/27/2024 10133 UNDERGROUND SERVICE ALERT

11/27/2024

2:56:31PM

Voucher List
CITY OF SANTEE

Bank code: ubgen Voucher Date Vendor Invoice PO# **Description/Account** Amount 137927 11/27/2024 11403 11403 ST JOHN, LYNNE (Continued) Total: 135.37 137928 11/27/2024 10217 STAPLES ADVANTAGE 6016261898 54870 OFFICE SUPPLIES - P&B, E 24.41 Total: 24.41 137929 11/27/2024 10117 STATE OF CALIFORNIA 1604855 CASE FILINGS 100.00 1606998 CASE FILING SERVICES 98.75 Total: 198.75 137930 2682 11/27/2024 10119 STEVEN SMITH LANDSCAPE INC 54901 A 3 LANDSCAPE SERVICES 220.00 2687 54901 A 3 LANDSCAPE SERVICES 220.00 2692 54901 A 3 LANDSCAPE SERVICES 440.00 2693 54901 A 3 LANDSCAPE SERVICES 495.00 2720 54901 A 3 LANDSCAPE SERVICES 165.00 2766 54900 A 2 LANDSCAPE SERVICES 21,760.00 2767 14,216.00 54901 A 3 LANDSCAPE SERVICES 2795 54901 A 3 LANDSCAPE SERVICES 275.00 2799 54900 A 2 LANDSCAPE SERVICES 1,188.66 2811 54901 A 3 LANDSCAPE SERVICES 550.00 440.00 2812 54901 A 3 LANDSCAPE SERVICES 2821 54900 A 2 LANDSCAPE SERVICES 275.00 2822 54900 A2 LANDSCAPE SERVICES 165.00 2839 A 2 LANDSCAPE SERVICES 165.00 54900 165.00 2848 54901 A 3 LANDSCAPE SERVICES 2851 54901 A 3 LANDSCAPE SERVICES 4,012.00 2898 54901 A 3 LANDSCAPE SERVICES 13,712.00 58.463.66 Total: 137931 11/27/2024 10250 THE EAST COUNTY 00147386 NOTICE OF PUBLIC HEARING - ZOA202 231.00 00147456 **CLERK OFFICE PUBLICATION AMENDI** 143.50 374.50 Total: 315.51 137932 11/27/2024 14354 TRILOGY MEDWASTE WEST, LLC 1639614 54913 BIOMEDICAL WASTE DISPOSAL 313.94 1639615 54913 BIOMEDICAL WASTE DISPOSAL 629.45 Total:

1020240698

24-251511

54871

54871

DIG ALERT - MONTHLY TICKETS

DIG ALERTS - STATE FEES

148.75

53.60

11/27/2024

2:56:31PM

Voucher List CITY OF SANTEE

Bank code:

ubgen

Voucher	Date	Vendor	Invoice	PO#	Description/Account	Amount
137933	11/27/2024	10133 UNDERGROUND SERVICE ALEI	RT (Continued)		Total:	202.35
137934	11/27/2024	12480 UNITED SITE SERVICES	114-13960341	55056	PORTABLE TOILET, FENCE & SINK REN Total:	352.58 352.58
137935	11/27/2024	10475 VERIZON WIRELESS	9978426277		WIFI SERVICE Total:	1,140.29 1,140.29
137936	11/27/2024	10475 VERIZON WIRELESS	9978426276		CELL PHONE SERVICE Total:	954.80 954.80
137937	11/27/2024	10799 VOSBURGH, TODD	09481D		EMPLOYEE REIMBURSEMENT Total:	200.00 200.00
137938	11/27/2024	10537 WETMORE'S	06P97125 06P97136	54905 54905	VEHICLE REPAIR PARTS VEHICLE REPAIR PART Total:	1,524.47 8.12 1,532.59
137939	11/27/2024	15312 WILCOX SUPPLY INC	269662-1	54906	VEHICLE SUPPLIES Total:	320.09 320.09
137940	11/27/2024	14868 YOGATREX	0030		WELLNESS Total:	150.00 150.00
	75 Vouchers fo	r bank code : ubgen		-	Bank total :	637,361.14
	75 Vouchers in	this report			Total vouchers :	637,361.14

Prepared by:

Date:

Approved by

Date: 1/27-

PyBatch 11/22/2024

3:08:54PM

Payroll Processing Report CITY OF SANTEE

11/7/2024 to 11/20/2024-2 Cycle b

	EARNING	SS SECTION			DEDUCTION	IS SECTION			LEAV	LEAVE SECTION			
Туре	Hours/units	Rate	Amount Src	Plan	Base Wages	Deduction	Benefit/Cont	LvPlan	Accrued	Taken	Banked	Lost	
				rhsabc	37,569.98	751.39							
				roth	74,161.80	8,079.78							
				sb-1		93.00							
				sb-3		72.08							
				sffa		3,636.70							
				sffapc		1,035.32							
				st1cs3	92,148.47	2,764.46	-2,764.46				2		
				st2cs3	15,855.73	475.67	-475.67						
				texlif		249.64							
				vaccpr		574.45							
				vaccpt		204.75							
				vcanpr		318.41							
				vcanpt		90.25							
				vgcipt		88.70							
				vghipr		15.56							
				vision	15,620.70	551.58							
				voladd		17.50							
				voldis		218.13							
				vollif		155.27							
				vollpb			-155.27						
Grand	16,558.00		757,079.54		1	268,764.04	94,279.20		Gross:	757,079.54	1		
Totals									Net:	488,315.50)		

<< No Errors / 7 Warnings >>

PRE 11/20/24
Paydate 11/27/24

De 11/25/24

MEETING DATE

December 11, 2024

ITEM TITLE APPROVAL OF THE EXPENDITURE OF \$66,955.61 FOR NOVEMBER 2024 LEGAL SERVICES

DIRECTOR/DEPARTMENT Heather Jennings, Finance

SUMMARY

Legal services invoices proposed for payment for the month of November 2024 total \$66,955.61 as follows:

1)	General Retainer Services	\$	17,877.00	
2)	Labor & Employment		3,583.60	
3)	Litigation & Claims		6,708.50	
4)	Special Projects - General Fund		21,999.01	
5)	Special Projects – Other Funds		780.30	
6)	Third-Party Reimbursable Projects	-	16,007.20	
	Total	\$	66,955.61	

FINANCIAL STATEMENT

Account Description: Legal Services

General Fund:	AMOUNT	BALANCE
Adopted Budget	\$ 891,530.00	
Revised Budget	891,530.00	
Prior Expenditures	(364,674.84)	
Current Request	(50,168.11)	\$ 476,687.05
Other Funds (excluding third-party reimbursable	e items):	
Adopted Budget	\$ 25,000.00	
Revised Budget	25,000.00	
Prior Expenditures	(4,925.11)	
Current Request	(780.30)	\$ 19,294.59

<u>CITY ATTORNEY REVIEW</u> ⊠ N/A □ Completed

RECOMMENDATION MARS

Approve the expenditure of \$66,955.61 for November 2024 legal services and reimbursable costs.

ATTACHMENTS

- Legal Services Billing Summary November 2024
- 2. Legal Services Billing Recap FY 2024-25



LEGAL SERVICES BILLING SUMMARY NOVEMBER 2024

DESCRIPTION		CURRENT AMOUNT	INVOICE NUMBER	NOTES
Retainer	\$	17,877.00	1014475	
1001.00.1201.51020		17,877.00		
Labor & Employment:				
Labor & Employment		3,583.60	1014476	
1001.00.1201.51020		3,583.60		
Litigation & Claims:				
Litigation & Claims		664.70	1014477	
Allan Family Trust Litigation		809.20	1014499	
Parcel 4 Litigation		45.20	1014485	
Schaeffer Receivership		1,172.30	1014501	
Sky Ranch Potential Homeowner/HOA Litigation		433.50	1014488	
Hope for the Homeless Lakeside Inc.		3,583.60	1014502	
1001.00.1201.51020		6,708.50		
Special Projects (General Fund):				
Community Oriented Policing		7,585.41	1014478	
Annual Municipal Code Update		4,363.90	1014489	
CEQA Special Advice		86.70	1014479	
Water Quality		867.00	1014480	
Entertainment District		86.70	1014482	
Housing Element		2,109.70	1014484	
Advanced Records Center Services for PRA		3,662.80	1014490	
Cannabis		1,589.50	1014491	
Records Management Policy		57.80	1014495	
Development Impact Fee Study		1,213.80	1014496	
Surplus Land Act/Real Property Special Advice	-	375.70	1014498	
1001.00.1201.51020		21,999.01		
Cuyamaca Street Right-of-Way Acquisition		86.70		cip71402.30.05
SLEMSA JPA		693.60	1014497	5505.00.1901.51020
		780.30		
Redevelopment of Carlton Oaks Golf Course		1,241.20	1014483	cup1906a.10.05
Park Center Apartments		727.60	1014493	tm24002a.10.05
Palisade Warehouse		8,132.00	1014494	dr23002a.10.05
Summit Townhomes		5,906.40	1014500	tm23003a.10.05
		16,007.20		
Total	\$	66,955.61		
	<u> </u>	00,000.01		

LEGAL SERVICES BILLING RECAP FY 2024-25

Adopted Category Budget		-		Available Cur Balance Mo./Yr.		rent Request Amount	
General Fund: General / Retainer Labor & Employment Litigation & Claims Special Projects	\$ 216,530.00 80,000.00 75,000.00 520,000.00	\$ 216,530.00 80,000.00 75,000.00 520,000.00	\$ 71,898.58 38,631.12 87,486.91 166,658.23	\$ 144,631.42 41,368.88 (12,486.91) 353,341.77	Nov-24 Nov-24 Nov-24 Nov-24	\$ 17,877.00 3,583.60 6,708.50 21,999.01	
Total	\$ 891,530.00	\$ 891,530.00	\$ 364,674.84	\$ 526,855.16	1404 24	\$ 50,168.11	
Other City Funds: MHFP Commission Capital Projects SLEMSA JPA Total	\$ 10,000.00 5,000.00 10,000.00 \$ 25,000.00	\$ 10,000.00 5,000.00 10,000.00 \$ 25,000.00	\$ 3,217.11 1,708.00 - \$ 4,925.11	\$ 6,782.89 3,292.00 10,000.00 \$ 20,074.89	Nov-24 Nov-24 Nov-24	\$ - 86.70 693.60 \$ 780.30	
Third-Party Reimbursab	ole:						
Total			\$ 18,874.80			\$ 16,007.20	

FY 2024-	25		Total Proposed for	Pay	ment
General Fund	\$	364,674.84	General Fund	\$	50,168.11
Other City Funds		4,925.11	Other City Funds		780.30
Applicant Deposits or Grants		18,874.80	Applicant Deposits or Grants		16,007.20
Total	\$	388,474.75	Total	\$	66,955.61

MEETING DATE

December 11, 2024

ITEM TITLE SECOND READING AND ADOPTION OF AN ORDINANCE OF THE CITY COUNCIL OF THE CITY COUNCIL OF THE CITY OF SANTEE, CALIFORNIA, AMENDING SANTEE MUNICIPAL CODE TITLE 13 (ZONING) REGARDING ACCESSORY DWELLING UNITS AND JUNIOR ACCESSORY DWELLING UNITS TO COMPLY WITH RECENT CHANGES IN STATE LAW AND FINDING THE ACTION TO BE STATUTORILY EXEMPT FROM THE CALIFORNIA ENVIRONMENTAL QUALITY ACT ("CEQA") UNDER SECTION 21080.17 OF THE PUBLIC RESOURCES CODE

DIRECTOR/DEPARTMENT Shawn Hagerty, City Attorney

SUMMARY

The Introduction and First Reading of the above-entitled Ordinance was approved by unanimous vote at a Regular City Council Meeting on Wednesday, November 13, 2024. The Ordinance is now presented for Second Reading by title only and adoption.

Vote at First Reading:

AYES:

HALL, KOVAL, MCNELIS, MINTO, TROTTER

NOES:

NONE

ABSENT:

NONE

ENVIRONMENTAL REVIEW

The proposed Ordinance is statutorily exempt from review under the California Environmental Quality Act ("CEQA") under Public Resources Code section 21080.17.

FINANCIAL STATEMEN

There is no material direct fiscal impact to the City from this action.

CITY ATTORNEY REVIEW □ N/A ☐ Completed

RECOMMENDATION MASS

Conduct the Second Reading and adopt an Ordinance Amending Title 13 of the Santee Municipal Code.

ATTACHMENTS

Ordinance



ORDINANCE NO.	
---------------	--

AN ORDINANCE OF THE CITY COUNCIL OF THE CITY OF SANTEE AMENDING SECTION 13.10.045 OF THE CITY OF SANTEE MUNICIPAL CODE RELATING TO ACCESSORY DWELLING UNITS AND JUNIOR ACCESSORY DWELLING UNITS AND FINDING THE ACTION TO BE STATUTORILY EXEMPT FROM CEQA UNDER PUBLIC RESOURCES CODE § 21080.17

WHEREAS, the City of Santee, California ("City") is a municipal corporation, duly organized under the constitution and laws of the State of California; and

WHEREAS, state law authorizes cities to act by ordinance to provide for the creation and regulation of accessory dwelling units ("ADUs") and junior accessory dwelling units ("JADUs"); and

WHEREAS, in recent years, the California Legislature has approved, and the Governor has signed into law, numerous bills that, among other things, amend various sections of the Government Code to impose new limits on local authority to regulate ADUs and JADUs; and

WHEREAS, in 2024, the California Legislature approved, and the Governor signed into law, Assembly Bill 2533 ("AB 2533") and Senate Bill 1211 ("SB 1211"), which further amend state ADU law; and

WHEREAS, AB 2533 and SB 1211 take effect on January 1, 2025, and for the City's ADU ordinance to remain valid, it must be amended to reflect the requirements of AB 2533 and SB 1211; and

WHEREAS, the City desires to amend its local regulatory scheme for the construction of ADUs and JADUs to reflect AB 2533's and SB 1211's changes to state law; and

WHEREAS, on November 13, 2024, the City Council held a duly-noticed public hearing to consider the Ordinance, including: (1) the public testimony and agenda reports prepared in connection with the Ordinance, (2) the policy considerations discussed therein; and

WHEREAS, the City Council scheduled and held a second reading of proposed revisions to Title 13 on December 11, 2024; and

WHEREAS, all legal prerequisites to the adoption of the Ordinance have occurred.

NOW, THEREFORE, the City Council of the City of Santee does ordain as follows:

SECTION 1. <u>Incorporation</u>. The recitals above are each incorporated by reference and adopted as findings by the City Council.

SECTION 2. CEQA. Under California Public Resources Code section 21080.17, the California Environmental Quality Act ("CEQA") does not apply to the adoption of an ordinance by a city or county implementing the provisions of Article 2 of Chapter 13 of Division 1 of Title 7 of the California Government Code, which is California's ADU law and which also regulates JADUs, as defined by section 66313. Therefore, adoption of the Ordinance is statutorily exempt from CEQA in that it implements state ADU law.

<u>SECTION 3.</u> General Plan. The City Council hereby finds that the adoption of the Ordinance is consistent with the General Plan as a matter of law under Government Code section 66314(c).

ORDINANCE NO.	
URDINANCE NO.	

<u>SECTION 4.</u> Code Amendment. Section 13.10.045 of the Santee Municipal Code is hereby amended and restated to read in its entirety as provided in Exhibit "A-1," attached hereto and incorporated herein by reference.

SECTION 5. Effective Date. This Ordinance takes effect 30 days after its adoption.

SECTION 6. HCD Submittal. In accordance with Government Code section 66326, the City Clerk is directed to submit a copy of this Ordinance to the California Department of Housing and Community Development within 60 days after adoption.

SECTION 7. Publication. The City Clerk is directed to certify to the adoption of this Ordinance and post or publish this Ordinance as required by law.

<u>SECTION 8.</u> <u>Custodian of Records</u>. The custodian of records for this Ordinance is the City Clerk and the records comprising the administrative record are located at City Clerk's office located at 10601 Magnolia Avenue, Santee, CA 92071 or by email at clerk@cityofsanteeca.gov.

SECTION 9. Severability. If any provision of this Ordinance or its application to any person or circumstance is held to be invalid by a court of competent jurisdiction, such invalidity has no effect on the other provisions or applications of the Ordinance that can be given effect without the invalid provision or application, and to this extent, the provisions of this Ordinance are severable. The City Council declares that it would have adopted this Ordinance irrespective of the invalidity of any portion thereof.

INTRODUCED AND FIRST READ at a Regular Meeting of the City Council of the City of Santee, California, on the 13th day of November 2024, and thereafter **ADOPTED** at a Regular Meeting of the City Council held on this 11th day of December 2024, by the following vote to wit:

Attachment: Exhibit A-1

ORDINANCE NO.

EXHIBIT A-1

Amended ADU Regulations

(follows this page)

ORDINANCE NO.	
---------------	--

Santee Municipal Code § 13.10.045 - Accessory dwelling units

- A. **Purpose**. The purpose of this section is to allow and regulate accessory dwelling units (ADUs) and junior accessory dwelling units (JADUs) in compliance with Chapter 13 of Division 1 of Title 7 of the California Government Code.
- B. **Effect of Conforming.** An ADU or JADU that conforms to the standards in this section will not be:
 - 1. Deemed to be inconsistent with the City's general plan and zoning designation for the lot on which the ADU or JADU is located.
 - Deemed to exceed the allowable density for the lot on which the ADU or JADU is located.
 - 3. Considered in the application of any local ordinance, policy, or program to limit residential growth.
 - 4. Required to correct a nonconforming zoning condition, as defined in subsection (C)(10) below. This does not prevent the City from enforcing compliance with applicable building standards in accordance with Health and Safety Code Section 17980.12.
- C. **Definitions**. As used in this section, terms are defined as follows:
 - 1. "Accessory dwelling unit" or "ADU" means an attached or a detached residential dwelling unit that provides complete independent living facilities for one or more persons and is located on a lot with a proposed or existing primary residence. An accessory dwelling unit also includes the following:
 - a. An efficiency unit, as defined by Section 17958.1 of the California Health and Safety Code; and
 - b. A manufactured home, as defined by Section 18007 of the California Health and Safety Code.
 - 2. "Accessory structure" means a structure that is accessory and incidental to a dwelling located on the same lot.
 - 3. "Attached accessory dwelling unit" means an attached ADU that shares at least one wall with the primary dwelling.
 - 4. "Complete independent living facilities" means permanent provisions for living, sleeping, eating, cooking, and sanitation on the same parcel as the single-family or multifamily dwelling is or will be situated.
 - 5. "Detached accessory dwelling unit" means a detached ADU that does not share any wall with the primary dwelling.
 - 6. "Efficiency kitchen" means a kitchen that includes each of the following:
 - a. A cooking facility with appliances.
 - b. A food preparation counter and storage cabinets that are of a reasonable size in relation to the size of the ADU or JADU.
 - 7. "Junior accessory dwelling unit" or "JADU" means a residential unit that satisfies all of the following:

ORDINA	NCE	NO.		

- a. It is no more than 500 square feet in size.
- b. It is contained entirely within an existing or proposed single-family residence. An enclosed use within the residence, such as an attached garage, is considered to be a part of and contained within the single-family residence.
- c. It includes its own separate sanitation facilities or shares sanitation facilities with the existing or proposed single-family residence.
- d. Contains its own separate bathroom or, if it does not include a separate bathroom, contains an interior entrance to the main living area of the existing or proposed single-family residence.
- e. Contains an exterior entrance that is separate from the main entrance to the proposed or existing single-family residence.
- f. It includes an efficiency kitchen, as defined in subsection (C)(6) above.
- 8. "Livable space" means a space in a dwelling intended for human habitation, including living, sleeping, eating, cooking, or sanitation.
- 9. "Living area" means the interior habitable area of a dwelling unit, including basements and attics, but does not include a garage or any accessory structure.
- 10. "Nonconforming zoning condition" means a physical improvement on a property that does not conform with current zoning standards.
- 11. "Passageway" means a pathway that is unobstructed clear to the sky and extends from a street to one entrance of the ADU or JADU.
- 12. "Proposed dwelling" means a dwelling that is the subject of a permit application and that meets the requirements for permitting.
- 13. "Public transit" means a location, including, but not limited to, a bus stop or train station, where the public may access buses, trains, subways, and other forms of transportation that charge set fares, run on fixed routes, and are available to the public.
- 14. "Tandem parking" means that two or more automobiles are parked on a driveway or in any other location on a lot, lined up behind one another.
- D. **General Provisions**. The following requirements apply to all ADUs and JADUs that are approved under subsections (F) and (G) below.

1. Zoning.

- a. An ADU or JADU subject only to the limited requirements in subsection (F) below may be created on a lot in a residential or mixed-use zone.
- b. An ADU or JADU subject to the requirements in subsection (G) below may be created on a lot that is zoned to allow single-family dwelling residential use or multifamily dwelling residential use.
- c. In accordance with Government Code section 66333(a), a JADU may only be created on a lot zoned for single-family residences.
- 2. **Fire Sprinklers**. Fire sprinklers are required in an ADU if sprinklers are required in the primary residence. The construction of an ADU does not trigger a requirement for fire sprinklers to be installed in the existing primary dwelling.
- 3. **Rental Term**. No ADU or JADU may be rented for a term that is shorter than 30 days. This prohibition applies regardless of when the ADU or JADU was created.

ORDINANCE NO.	RDINANCE NO.	
---------------	--------------	--

4. **No Separate Conveyance**. An ADU or JADU may be rented, but, except as otherwise provided in Government Code Section 66341, no ADU or JADU may be sold or otherwise conveyed separately from the lot and the primary dwelling (in the case of a single-family lot) or from the lot and all of the dwellings (in the case of a multifamily lot).

5. **Building and Safety**.

- a. Subject to subsection (D)(5)(b) below, all ADUs and JADUs must comply with all local building code requirements.
- b. Construction of an ADU does not constitute a Group R occupancy change under the local building code, as described in Section 310 of the California Building Code, unless the building official or Code Compliance officer makes a written finding based on substantial evidence in the record that the construction of the ADU could have a specific, adverse impact on public health and safety. Nothing in this subsection (D)(5)(b) prevents the City from changing the occupancy code of a space that was uninhabitable space or that was only permitted for nonresidential use and was subsequently converted for residential use in accordance with this section.

6. Owner Occupancy.

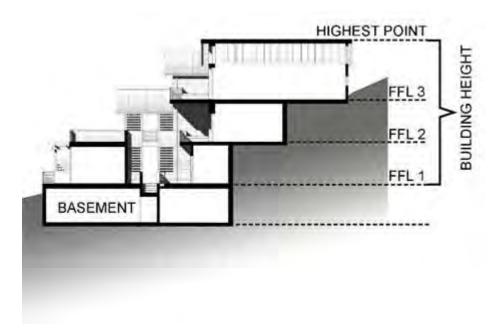
- a. ADUs created under this section on or after January 1, 2020 are not subject to an owner-occupancy requirement.
- b. As required by state law, all JADUs are subject to an owner-occupancy requirement. A natural person with legal or equitable title to the property must reside on the property, in either the primary dwelling or JADU, as the person's legal domicile and permanent residence. However, the owner-occupancy requirement of this paragraph does not apply if the property is entirely owned by another governmental agency, land trust, or housing organization. As required by Government Code Section 65852.22(a)(3), a deed restriction meeting the requirements of Government Code Section 65852.22(a)(3) must be recorded and filed.

7. Height.

- a. Except as otherwise provided by subsections (D)(7)(b) and (D)(7)(c) below, a detached ADU created on a lot with an existing or proposed single family or multifamily dwelling unit may not exceed 16 feet in height.
- b. A detached ADU may be up to 18 feet in height if it is created on a lot with an existing or proposed single family or multifamily dwelling unit that is located within one-half mile walking distance of a major transit stop or a high quality transit corridor, as those terms are defined in Section 21155 of the Public Resources Code, and the ADU may be up to two additional feet in height (for a maximum of 20 feet) if necessary to accommodate a roof pitch on the ADU that is aligned with the roof pitch of the primary dwelling unit.
- c. A detached ADU created on a lot with an existing or proposed multifamily dwelling that has more than one story above grade may not exceed 18 feet in height.
- d. An attached ADU may not exceed the maximum height limit for the applicable zone, as provided in the table below.

Residential District	HL	R-1	R-1A	R-2	R-7	R-14	R-22	R-30
Maximum Height	35 feet (two stories)	35 feet (two stories)	35 feet (two stories)	35 feet (two stories)	35 feet (three stories)	45 feet (four stories)	55 feet (five stories)	55 feet (five stories)

e. For purposes of this subsection (D)(7), height means the vertical distance, excluding foundations or understructures or basements, between the elevation of the finished floor level and the peak of the structure. For purposes of this subsection (D)(7), "finished floor level" means the uppermost surface of a floor without any applied finishes, typically the screed finish of a concrete slab or foundation. Multiple finished floor levels may exist in a building or complex of buildings on a site depending on topographical conditions, however the height calculation shall be based on the maximum length between a finished floor level of a structure and the highest point of that structure (see diagram below).



- E. Action on Building Permit Application.
 - 1. Applications to create an ADU or JADU in accordance with this section will be considered and approved ministerially, without discretionary review or a hearing.
 - 2. The City must approve or deny an application to create an ADU or JADU within 60 days from the date that the City receives a complete application. If the City has not approved or denied the completed application within 60 days, the application is deemed approved unless either:
 - a. The applicant requests a delay, in which case the 60-day time period is tolled for the period of the requested delay, or

ORDINANCE N	10.
--------------------	-----

- b. When an application to create an ADU or JADU is submitted with a permit application to create a new single-family or multifamily dwelling on the lot, the City may delay acting on the permit application for the ADU or JADU until the City acts on the permit application to create the new single-family or multifamily dwelling, but the application to create the ADU or JADU will still be considered ministerially without discretionary review or a hearing.
- 3. If the City denies an application to create an ADU or JADU, the City must provide the applicant with comments that include, among other things, a list of all the defective or deficient items and a description of how the application may be remedied by the applicant. Notice of the denial and corresponding comments must be provided to the applicant within the 60-day time period established by subsection (E)(2) above.
- 4. A demolition permit for a detached garage that is to be replaced with an ADU is reviewed with the application for the ADU and issued at the same time.
- F. ADUs and JADUs Subject to Limited Requirements.
 - 1. If an ADU or JADU complies with each of the general requirements in subsection D above, it is allowed with only a building permit in the following scenarios:
 - a. Converted on Lot with Single-Family Residence. One ADU as described in this subsection (F)(1)(a) and one JADU on a lot with a proposed or existing single-family residence on it, where the ADU or JADU:
 - i. Is either: within the space of a proposed single-family residence; within the existing space of an existing single-family residence; or (in the case of an ADU only) within the existing space of an accessory structure, plus up to 150 additional square feet if the expansion is limited to accommodating ingress and egress.
 - ii. Has exterior access that is independent of that for the single-family residence.
 - iii. Has side and rear setbacks sufficient for fire and safety, as dictated by applicable building and fire codes.
 - iv. The JADU complies with the requirements of Government Code Section 66333 through 66339.
 - b. Limited Detached or Attached on Lot with Single-Family Residence. One detached or attached, new-construction ADU on a lot with a proposed or existing single-family residence (in addition to any JADU that might otherwise be established on the lot under subsection (F)(1)(a) above), if the ADU satisfies the following limitations:
 - i. The side- and rear-yard setbacks are at least four feet.
 - ii. The total floor area is 800 square feet or smaller.
 - iii. The peak height does not exceed the applicable height limit provided in subsection (D)(7) above.
 - c. Converted on Multifamily Lot. One or more ADUs within portions of existing multifamily dwelling structures that are not used as livable space, including, but not limited to, storage rooms, boiler rooms, passageways, attics, basements, or

ORDINANCE NO.	RDINANCE NO.	
---------------	--------------	--

garages, if each converted ADU complies with state building standards for dwellings. Under this subsection (F)(1)(c), at least one converted ADU is allowed within an existing multifamily dwelling, and up to 25% of the existing multifamily dwelling units may each have a converted ADU under this paragraph.

- d. Limited Detached on Multifamily Lot. No more than two detached ADUs on a lot that has an existing or proposed multifamily dwelling, or up to eight detached ADUs on a lot with an existing multifamily dwelling, if each detached ADU satisfies the following limitations:
 - i. The side- and rear-yard setbacks are at least four feet. If the existing multifamily dwelling has a rear or side yard setback of less than four feet, the City will not require any modification to the multifamily dwelling as a condition of approving the ADU.
 - ii. The peak height does not exceed the applicable height limit provided in subsection (D)(7) above.
- G. ADUs Subject to Additional Objective Requirements.

A proposed ADU that does not conform to the standards set forth in subsection (F) is allowed with only a building permit if it complies with all of the objective standards set forth below.

- Maximum Size.
 - a. The maximum size of a detached or attached ADU subject to this subsection (G) is 1,200 square feet.
 - b. Application of other development standards in this subsection (G), such as lot coverage or open space, might further limit the size of the ADU, but no application of lot coverage, front setback, or open-space requirements may require the ADU to be less than 800 square feet.

Setbacks.

a. An ADU that is subject to this subsection (G) must conform to the applicable front yard set-back as provided in the table below, subject to subsection (G)(1)(b) above.

Residential District	HL	R-1	R-1A	R-2	R-7	R-14	R-22	R-30
Front Setbacks (in feet)	30	20	20	20	20	10	10	10

- b. An ADU that is subject to this subsection (G) must conform to four-foot side- and rear-yard setbacks.
- c. No setback is required for an ADU that is subject to this subsection (G) if the ADU is constructed in the same location and to the same dimensions as an existing structure.

ORDINANCE NO.	
---------------	--

3. Lot Coverage. No ADU subject to this subsection (G) may cause the total lot coverage of the lot to exceed the maximum for the applicable zone, as shown in the table below, subject to subsection (G)(1)(b) above.

Residential District	HL	R-1	R-1A	R-2	R-7	R-14	R-22	R-30
Maximum Lot Coverage	25%	30%	35%	40%	55%	60%	70%	75%

4. Minimum Private Open Space. No ADU subject to this subsection (G) may cause the total percentage of open space of the lot to fall below the minimum for the applicable zone, as shown in the table below, subject to subsection (G)(1)(b) above.

Residential District	HL	R-1	R-1A	R-2	R-7	R-14	R-22	R-30
Private Open Space (in sq. feet per unit)					100	100	60	60

- 5. Passageway. No passageway, as defined by subsection (C)(10) above, is required for an ADU.
- 6. Parking.
 - a. Generally. One off-street parking space is required for each ADU. The parking space may be provided in setback areas or as tandem parking, as defined by subsection (C)(14) above.
 - b. Exceptions. No parking under subsection (G)(6)(a) is required in the following situations:
 - i. The ADU is located within one-half mile walking distance of public transit, as defined in subsection (C)(13) above.
 - ii. The ADU is located within an architecturally and historically significant historic district.
 - iii. The ADU is part of the proposed or existing primary residence or an accessory structure under subsection (F)(1)(a) above.
 - iv. When on-street parking permits are required but not offered to the occupant of the ADU.
 - v. When there is an established car share vehicle stop located within one block of the ADU.
 - vi. When the permit application to create an ADU is submitted with an

ORDINANCE NO.	RDINANCE NO.	
---------------	--------------	--

application to create a new single-family or new multifamily dwelling on the same lot, provided that the ADU or the lot satisfies any other criteria listed in subsections (G)(6)(b)(i) through (v) above.

- c. No Replacement. When a garage, carport, or covered parking structure is demolished in conjunction with the construction of an ADU or converted to an ADU, those off-street parking spaces are not required to be replaced.
- d. Parking Space Size. Each unclosed parking space shall be at least nine feet wide and 19 feet long. Each parking space that is provided in an enclosed garage shall be at least 12 feet wide and 20 feet long and have at least seven and a half feet vertical clearance.
- 7. Historical Protections. The architectural treatment of an ADU to be constructed on or within 600 feet of a lot that has an identified historical resource listed in the California Register of Historic Resources must comply with all applicable objective ministerial requirements imposed by the Secretary of Interior.

H. Fees.

- 1. Impact Fees.
 - a. No impact fee is required for an ADU that is less than 750 square feet in size. For purposes of this subsection (H), "impact fee" means a "fee" under the Mitigation Fee Act (Gov. Code Section 66000(b)) and a fee under the Quimby Act (Gov. Code Section 66477). "Impact fee" here does not include any connection fee or capacity charge for water or sewer service.
 - b. Any impact fee that is required for an ADU that is 750 square feet or larger in size must be charged proportionately in relation to the square footage of the primary dwelling unit. (E.g., the floor area of the ADU, divided by the floor area of the primary dwelling, times the typical fee amount charged for a new dwelling.)
 - c. All applicable development impact fees for an ADU proposed to be constructed on a lot with a proposed or existing single family residence shall be waived for a five-year trial period, commencing on September 27, 2019, and ending on September 27, 2024.
- I. Nonconforming Zoning Code Conditions, Building Code Violations, and Unpermitted Structures.
 - Generally. The City will not deny an ADU or JADU application due to a nonconforming zoning condition, building code violation, or unpermitted structure on the lot that does not present a threat to the public health and safety and that is not affected by the construction of the ADU or JADU.
 - 2. Unpermitted ADUs Constructed Before 2020.
 - a. Permit to Legalize. As required by state law, the City may not deny a permit to legalize an existing but unpermitted ADU or JADU that was constructed before January 1, 2020, if denial is based on either of the following grounds:
 - i. The ADU or JADU violates applicable building standards, or
 - ii. The ADU or JADU does not comply with the state ADU or JADU law or this ADU ordinance (Santee Municipal Code Section 13.10.045).

b. Exceptions:

- i. Notwithstanding subsection (I)(2)(a) above, the City may deny a permit to legalize an existing but unpermitted ADU or JADU that was constructed before January 1, 2020, if the City makes a finding that correcting a violation is necessary to comply with the standards specified in California Health and Safety Code section 17920.3.
- ii. Subsection (I)(2)(a) above does not apply to a building that is deemed to be substandard in accordance with California Health and Safety Code Section 17920.3.

(Ord. 572 § 1, 2020; Ord. 597 § 4, 2022; Ord. 606 § 4, 2022; Ord. 609 § 4, 2023; Ord. 615, 6/26/2024)

MEETING DATE

December 11, 2024

ITEM TITLE SECOND READING AND ADOPTION OF AN ORDINANCE OF THE CITY COUNCIL OF THE CITY COUNCIL OF THE CITY OF SANTEE, CALIFORNIA, AMENDING SANTEE MUNICIPAL CODE TABLES 13.12.030A AND TABLE 13.14.030A OF TITLE 13 (ZONING) REGARDING COMMERCIAL/OFFICE AND INDUSTRIAL USE REGULATIONS APPLICABLE TO CAR WASH FACILITIES (CASE FILE ZOA-2024-003) AND FINDING THE ACTION TO BE EXEMPT THE CALIFORNIA ENVIRONMENTAL QUALITY ACT

DIRECTOR/DEPARTMENT Shawn Hagerty, City Attorney

SUMMARY

The Introduction and First Reading of the above-entitled Ordinance was approved by unanimous vote at a Regular City Council Meeting on Wednesday, November 13, 2024. The Ordinance is now presented for Second Reading by title only and adoption.

Vote at First Reading:

AYES:

HALL, KOVAL, MCNELIS, MINTO, TROTTER

NOES:

NONE

ABSENT:

NONE

ENVIRONMENTAL REVIEW

The proposed Ordinance is statutorily exempt from review under the California Environmental Quality Act ("CEQA") under Public Resources Code section 21080.17.

FINANCIAL STATEMENT

There is no material direct fiscal impact to the City from this action.

CITY ATTORNEY REVIEW □ N/A

□ Completed

RECOMMENDATION MAP

Conduct the Second Reading and adopt an Ordinance Amending Title 13 of the Santee Municipal Code.

ATTACHMENTS

Ordinance



ORDINANCE NO)
---------------------	---

AN ORDINANCE OF THE CITY COUNCIL OF THE CITY OF SANTEE AMENDING TABLE 13.12.030A AND TABLE 13.14.030A OF SANTEE MUNICIPAL CODE TITLE 13 (ZONING) REGARDING COMMERCIAL/OFFICE AND INDUSTRIAL USE REGULATIONS APPLICABLE TO CAR WASH FACILITIES (CASE FILE ZOA-2024-0003) AND FINDING THE ACTION TO BE STATUTORILY EXEMPT FROM ENVIRONMENTAL REVIEW UNDER THE CALIFORNIA ENVIRONMENTAL QUALITY ACT

WHEREAS, the City of Santee, California ("City") is a municipal corporation, duly organized under the constitution and laws of the State of California; and

WHEREAS, the City desires to amend its Commercial/Office and Industrial use regulations to require a conditional use permit (CUP) for new car wash facilities proposed in the Neighborhood Commercial, Light Industrial, and General Industrial zoning districts; and

WHEREAS, on November 13, 2024, the City Council held a duly-noticed public hearing to consider the Ordinance, including: (1) the public testimony and agenda reports prepared in connection with the Ordinance and (2) the policy considerations discussed therein; and

WHEREAS, the City Council scheduled and held a second reading of proposed revisions to Title 13 on December 11, 2024; and

WHEREAS, all legal prerequisites to the adoption of the Ordinance have occurred.

NOW, THEREFORE, the City Council of the City of Santee does ordain as follows:

SECTION 1. Incorporation. The recitals above are each incorporated by reference and adopted as findings by the City Council.

<u>SECTION 2. CEQA.</u> The amendment of the Santee Municipal Code, as set forth in the attached Ordinance is not a project subject to the California Environmental Quality Act (CEQA) pursuant to State CEQA Guidelines section 15378, as it is an administrative activity of government and the Ordinance does not have the potential to result in either a direct or reasonably foreseeable indirect physical change in the environment. Even if the amendments are considered a project under CEQA, they are exempt from CEQA review pursuant to State CEQA Guidelines section 15061(b)(3) as the Ordinance does not have the potential to result in either a direct or reasonably foreseeable indirect physical change in the environment.

ORDINANO	E NO.	
CINDINAIN	,L 11U.	

SECTION 3. Code Amendments.

Table 13.12.030A of the Santee Municipal Code is hereby amended as follows:

Table 13.12.030A
Use Regulations for Commercial/Office Districts

Use	OP	NC	GC
B. Services			
10. Automotive services, including automobiles, trucks, motorcycles, boats, mopeds, recreational vehicles, or other			
similar vehicles as determined by the Director. d. Washing and detailing including full service car wash,		MC C	С
self-service car wash, and/or express car wash <u>facilities</u> .		WC <u>C</u>	C

Table 13.14.030A of the Santee Municipal Code is hereby amended as follows:

Table 13.14.030A Use Regulations for Industrial Districts

Use	IL	IG
C. Services		
6. Automotive services, including automobiles, trucks, motorcycles, boats, mopeds, recreational vehicles, or other small vehicles as determined by the Director. All vehicles shall be stored on site and shall not occupy any required parking space, access aisle or landscape area		
d. Washing and detailing including full service car wash, self- service car wash, and/or express car wash facilities. (coin and automatic)	P <u>C</u>	P <u>C</u>

<u>SECTION 4.</u> General Plan. The City Council hereby finds that the adoption of the Ordinance is consistent with the General Plan as a matter of law under Government Code section 66314(c).

SECTION 5. Effective Date. This Ordinance takes effect 30 days after its adoption.

SECTION 6. Publication. The City Clerk is directed to certify to the adoption of this Ordinance and post or publish this Ordinance as required by law.

SECTION 7. Custodian of Records. The custodian of records for this Ordinance is the City Clerk and the records comprising the administrative record are located at City Clerk's office located at 10601 Magnolia Avenue, Santee, CA 92071 or by email at clerk@cityofsanteeca.gov.

SECTION 8. Severability. If any provision of this Ordinance or its application to any person or circumstance is held to be invalid by a court of competent jurisdiction, such invalidity has no effect on the other provisions or applications of the Ordinance that can be given effect without the invalid provision or application, and to this extent, the

provisions of this Ordinance are severable. The City Council declares that it would have adopted this Ordinance irrespective of the invalidity of any portion thereof.

City of Santee, California, on the 13th day of November 2024, and thereafter **ADOPTED**

INTRODUCED AND FIRST READ at a Regular Meeting of the City Council of the

at a Regular Meeting of the City Council held on this 11th day of December 2024, by the following vote to wit:

AYES:

NOES:
ABSENT:

APPROVED:

JOHN MINTO, MAYOR

JAMES JEFFRIES, CITY CLERK

MEETING DATE December 11, 2024

ITEM TITLE SECOND READING AND ADOPTION OF AN ORDINANCE OF THE CITY COUNCIL OF THE CITY OF SANTEE, CALIFORNIA, AMENDING SANTEE MUNICIPAL CODE, TITLE 13, "ZONING" REGARDING ACCESSORY STRUCTURES IN THE FRONT YARD (CASE FILE: ZOA-2024-0003)

DIRECTOR/DEPARTMENT James Jeffries, City Clerk

SUMMARY

The Introduction and First Reading of the above-entitled Ordinance was approved with four Councilmembers voting in favor at a Regular City Council Meeting on Wednesday, November 13, 2024. The Ordinance is now presented for Second Reading by title only and adoption.

Vote at First Reading: AYES: HALL, KOVAL, MCNELIS, MINTO

NOES: TROTTER

ABSENT: NONE

ENVIRONMENTAL REVIEW

The amendment of the Santee Municipal Code, as set forth in the attached Ordinance, is not a project subject to the California Environmental Quality Act (CEQA), pursuant to State CEQA Guidelines section 15378, as it is an administrative activity of government, and the Ordinance does not have the potential to result in either a direct or reasonably foreseeable indirect physical change in the environment. Even if the amendments are considered a project under CEQA, they are exempt from CEQA review pursuant to State CEQA Guidelines section 15061(b)(3) as the Ordinance does not have the potential to result in either a direct or reasonably foreseeable indirect physical change in the environment.

FINANCIAL STATEMENT

HX.

There is no material direct fiscal impact to the City from this action.

CITY ATTORNEY REVIEW □ N/A • ⋈ Completed

RECOMMENDATION MAB

Conduct the Second Reading and adopt an Ordinance Amending Title 13 of the Santee Municipal Code.

ATTACHMENT

Ordinance



ORDINANCE NO.	
URDINANCE NO.	

AN ORDINANCE OF THE CITY COUNCIL OF THE CITY OF SANTEE, CALIFORNIA, AMENDING TITLE 13 OF THE SANTEE MUNICIPAL CODE, "ZONING" REGARDING ACCESSORY STRUCTURES IN THE FRONT YARD

WHEREAS, the City of Santee, California ("City") is a municipal corporation, duly organized under the constitution and laws of the State of California; and

WHEREAS, two City Council workshops were held in 2023 and 2024 and City Council directed staff to update the Santee Municipal Code ("SMC") to allow accessory structures in the front and exterior side yards; and

WHEREAS, on November 13, 2024, the City Council held a duly-noticed public hearing to consider the Ordinance, including: (1) the public testimony and agenda reports prepared in connection with the Ordinance, (2) the policy considerations discussed therein, and (3) the consideration and recommendation by the City Council; and

WHEREAS, the City Council scheduled and held a second reading of proposed revisions to Title 13 on December 11, 2024; and

WHEREAS, all legal prerequisites to the adoption of the Ordinance have occurred.

NOW, THEREFORE, the City Council of the City of Santee does ordain as follows:

SECTION 1. <u>Incorporation</u>. The recitals above are each incorporated by reference and adopted as findings by the City Council.

SECTION 2. CEQA. The amendment of the Santee Municipal Code, as set forth in the attached Ordinance, is not a project subject to the California Environmental Quality Act (CEQA), pursuant to State CEQA Guidelines section 15378, as it is an administrative activity of government and the Ordinance does not have the potential to result in either a direct or reasonably foreseeable indirect physical change in the environment. Even if the amendments are considered a project under CEQA, they are exempt from CEQA review pursuant to State CEQA Guidelines section 15061(b)(3) as the Ordinance does not have the potential to result in either a direct or reasonably foreseeable indirect physical change in the environment.

SECTION 3. General Plan. The City Council hereby finds that the adoption of the Ordinance is consistent with the General Plan as a matter of law under Government Code section 66314(c).

<u>SECTION 4.</u> Code Amendment. Section 13.10.50A of the Santee Municipal Code is hereby amended and restated to read in its entirety as provided in Exhibit "A-1," attached hereto and incorporated herein by reference.

SECTION 5. Effective Date. This Ordinance takes effect 30 days after its adoption.

SECTION 6. Publication. The City Clerk is directed to certify to the adoption of this Ordinance and post or publish this Ordinance as required by law.

SECTION 7. Custodian of Records. The custodian of records for this Ordinance is the City Clerk and the records comprising the administrative record are located at City Clerk's office located at 10601 Magnolia Avenue, Santee, CA 92071 or by email at clerk@cityofsanteeca.gov.

SECTION 8. Severability. If any provision of this Ordinance or its application to any person or circumstance is held to be invalid by a court of competent jurisdiction, such invalidity has no effect on the other provisions or applications of the Ordinance that can be given effect without the invalid provision or application, and to this extent, the provisions of this Ordinance are severable. The City Council declares that it would have adopted this Ordinance irrespective of the invalidity of any portion thereof.

INTRODUCED AND FIRST READ at a Public Hearing held at a Regular Meeting of the City Council of the City of Santee, California, on the 13th day of November 2024, and thereafter **ADOPTED** at a Regular Meeting of the City Council held on this 11th day of December 2024, by the following vote to wit:

AYES:		
NOES:		
ABSENT:		
	APPROVED:	
ATTEST:	JOHN MINTO, MAYOR	
JAMES JEFFRIES, CITY CLERK		

Attachment: Exhibit A-1

EXHIBIT A-1

Updated Accessory Structure Regulations

(follows this page)

13.04.140 Definitions

"Structure, front yard residential" means a subordinate, non-habitable open detached or attached structure within the front yard or exterior side yard. Front yard residential accessory structures would include, but not be limited to, covered patios, carports, pergolas, arbors, and similar ornamentals structures not used for storage."

"Structure, temporary" means an accessory structure (shade only) without any foundation or footings and which is removed when the designated time period, activity, or use for which the temporary structure was erected has ceased.

13.10.050 Special development criteria.

The special development criteria set forth in this section are intended to provide minimum standards for residential development.

- A. Attached and Detached Residential Accessory Structures.
 - 1. Attached and detached residential accessory structures (including, but not limited to, unenclosed patio covers, cabanas, garages, carports, and storage buildings) may encroach in a required interior side yard or rear yard, except as required in Table 13.10.040A, subject to the following limitations:
 - a. Height. The maximum height for accessory structures is 16 feet (one story).
 - Rear Yard Setback. Attached or detached residential accessory structures or additions may be located five feet from the rear property line, excluding eave overhang.
 - c. Side Yard Setback. Attached or detached residential accessory structures may be located five feet from the side interior property line, excluding eave overhang. Attached and detached residential accessory structures may not encroach into required exterior side yard setbacks.
 - d. Front Yard and Exterior Side Yard. Enclosed attached and detached accessory structures shall comply with the minimum front and exterior side yard setbacks in Table 13.10.040.A. No detached enclosed residential accessory structure shall be placed in front of the main structure. Front yard accessory structures shall comply with subsection B.
 - e. Size. The maximum allowable gross floor area for all detached residential accessory structures in conjunction with an existing single-family residence shall not exceed 50% of the living area of the primary residence. A 400-square-foot detached garage is permitted in all cases if a garage does not currently exist on site.

- f. Additional Standards for Accessory Structures. The following items may be allowed in an accessory structure, such as a garage, workshop, cabana, or similar structure, with recording of a City-approved deed restriction:
 - i. Wet bar/kitchen.
 - ii. Wash basin (sink and drain).
 - iii. Bathroom.
- 2. Sea cargo containers are prohibited.
- B. Front Yard Accessory Structures.
 - 1. Structures within the front yard or exterior side yards (including but not limited to, covered patios, carports, pergolas, arbors, and similar ornamentals structures not used for storage, subject to the following limitations:
 - a. Height. The maximum height shall not exceed 16 feet or the roofline of the single-story residence, whichever is lower.
 - b. Setbacks. A carport over the existing driveway shall provide a minimum five-foot setback from the front property line. Other allowed front yard accessory structures shall provide a minimum ten-foot setback from the front property line. All front yard accessory structures shall provide a minimum five-foot setback from the exterior and interior side property lines.
 - c. Size. The maximum allowable gross floor area shall not exceed 170 square feet for each structure.
 - d. Number of Structures. A total of two structures are permitted in the front and exterior side yards combined.
 - e. Separation Distance. The minimum distance between front yard accessory structures is five feet.
 - f. Anchoring. Structures must be adequately anchored and bolted to ensure stability and prevent displacement. Weighted anchoring is not permitted.
 - g. Materials. Structures shall be well maintained. Any torn, bent or dilapidated structure shall be replaced or removed.
 - h. Paving. Front yard accessory structures are exempt from the paving requirements in SMC Section 13.10.060.
 - i. Garage Access: Posts shall not block vehicular access to the garage.

j. Structures shall meet the California Building Standards Code and the Fire Code.

C. Temporary Structures.

- 1. Structures shall be well maintained. Any torn, bent or dilapidated structure shall be replaced or removed.
- 2. Foundation, footing, or anchoring are not permitted.

D. Projections into Yards.

- 1. Eaves, roof projections, awnings, and similar architectural features may project into required yards a maximum distance of two feet, provided such appendages are supported only at, or behind, the building setback line.
- 2. Fireplace chimneys, bay windows, balconies, fire escapes, exterior stairs and landings and similar architectural features and equipment for pools and air conditioning may project into required yards a maximum distance of two feet, provided such features shall be at least three feet from a property line. Equipment must be screened with materials and colors that blend with the building design.
- 3. Uncovered decks, platforms, uncovered porches, and landing places which do not extend above the first floor level of the main building and are not at any point more than 32 inches above grade, may project into any front or corner side yard a maximum distance of 10 feet, and project into any rear or interior side yard up to the property line. Where not extending above the first floor level but where greater than 32 inches above grade, must be at least five feet from all side property lines and 10 feet from the rear and front property lines.
- 4. Projections Over a Slope. If a structure is constructed such that it projects over a slope, and the structure is visible from a public street, the underside of the structure shall either be enclosed or landscaping shall be provided to screen the structure from public view to the satisfaction of the Director.
- Two-story additions may encroach a maximum of five feet into the required rear yard setback if the Director determines that the encroachment is necessary for a continuation and extension of the architectural design, style, and function of the structure.
- E. Projections Above Height Limits. Except as provided for in Chapter 13.34, flues, chimneys, antennas, elevators, other mechanical equipment, utility, and mechanical features may exceed the height limit of the base district in Table 13.10.040A by no more than 15 feet, provided such feature shall not be used for habitable space and appropriate screening is provided as determined by the Director. Architectural appurtenances to churches and other religious institutions involving a steeple, or cross

combination thereof, and clock towers, may exceed the maximum height of the base district if it is determined through the development review permit or conditional use permit process that architectural compatibility and appropriate building scale are achieved and maintained.

- F. Variable Front Yard Provisions. Front setbacks required by the base district may be averaged on the interior lots within a new single-family detached or detached condominium subdivision. Additions to single-family homes in established residential subdivisions shall be allowed to build to the preestablished front yard setback of the subdivision without the need for a variance.
- G. Fences, Walls and Hedges. The following provisions regarding fences, walls and hedges shall apply to all residential districts.
 - 1. Fences, walls, hedges, or similar view obstructing structures or plant growth that reduce visibility and the safe ingress and egress of vehicles or pedestrians shall not exceed a height of three and one-half feet in the front yard. A combination of solid and open fences (e.g., wrought iron, chain link, Plexiglas) not exceeding six feet in height may be located in a required front yard or visibility clearance area, provided such fences are constructed with at least 90% of the top two and one-half feet of their vertical surface open, and nonview-obscuring.
 - 2. Fences or walls, not exceeding six feet in height, may be located in a required exterior side yard, rear, or interior side yard. Walls required by the City for noise mitigation may be up to eight feet in height and may be located within the exterior side yard setback or rear setback adjacent to a street. The noise wall shall be designed such that it does not reduce visibility and the safe ingress and egress of vehicles or pedestrians.
 - 3. A visibility clearance area shall be required on lots adjacent to an alley, driveway or street in which nothing shall be erected, placed, planted or allowed to grow exceeding three and one-half feet in height. Such area shall consist of a triangular area measured along the face of curb bounded by the alley, driveway, or street right-of-way lines of such lots and a line joining points along said alley, driveway, or street lines from the point of intersection as shown in the Visibility Area diagram below. The distance may be reduced if the Director determines that the reduced distance would not create a public health and safety hazard. The distance may be increased if the Director determines that a greater distance is required to maintain public health and safety.

Street STREET SIDE YARD OR NAME OF A PART O

- 4. Outdoor recreation court fences not exceeding 12 feet in height shall be located five feet from any rear or side property lines, except when adjacent to outdoor recreation courts on adjacent properties.
- 5. Barbed wire, concertina wire, or similar security devices are not allowed in residential zones.
- 6. Walls constructed next to a mobility element street shall be constructed with decorative materials to the satisfaction of the Director. Anti-graffiti surfaces shall be provided pursuant to Chapter 7.16.
- H. Swimming Pools, Spas and Recreational Courts.
 - 1. Swimming pools, spas, tennis courts, basketball courts, or similar paved outdoor recreational courts, shall not be located in any required front yard, and shall be located no closer than three feet from any rear, side or corner side property line.
 - Outdoor lighting poles and fixtures are permitted not to exceed 12 feet in height. Any such lighting shall be designed to project light downward and shall not create glare on adjacent properties.
- I. Mobile Home Parks. For mobile home park development provisions, refer to Chapter 13.22.
- J. Use of Required Yards.
 - 1. Street Yards. Except as otherwise permitted, a street yard shall be used only for landscaping, pedestrian walkways, driveways, or off-street parking.

- 2. Rear and Interior Side Yards. Except as otherwise permitted, these yards shall be used only for landscaping, pedestrian walkways, driveways, off-street parking or loading, recreational activities or similar accessory activities.
- K. Lights. All public parking areas shall be adequately lighted. All lighting shall be designed and adjusted to reflect light away from any road or street, and away from any adjoining premises. All lights and illuminated signs shall be shielded or directed so as to not cause glare on adjacent properties or to motorists.

(Ord. 566 § 3, 2019; Ord. 591 § 2, 2021; Ord. 599 § 2, 2022; Ord. 611 § 2, 2023; Ord. 615, 6/26/2024)

MEETING DATE

December 11, 2024

ITEM TITLE RESOLUTION OF THE CITY COUNCIL OF THE CITY OF SANTEE, CALIFORNIA, APPROVING AN AMENDED SALARY SCHEDULE TO REFLECT A MINIMUM WAGE INCREASE AND AUTHORIZING THE APPROPRIATION OF \$700.00 TO THE FISCAL YEAR 2024-25 ADOPTED OPERATING BUDGET

DIRECTOR/DEPARTMENT

Rida Freeman, Human Resources



SUMMARY

California Code of Regulations, Title 2, Section 570.5 requires that, for purposes of determining a retiring employee's pension allowance, the pay rate be limited to the amount listed on an adopted and publicly available pay rate schedule that meets certain requirements and must be approved by the governing body in accordance with the requirements of the applicable public meeting laws.

As set forth in Labor Code section 1182.12(b), effective January 1, 2025, the hourly minimum wage for non-exempt employees in California will increase from \$16.00 to \$16.50 per hour. The proposed salary schedule reflects increases to certain part-time salary bands affected by the California minimum wage increase as directed by the California Department of Industrial Relations. Approval of this Resolution will update the salary schedule effective January 1, 2025, to reflect the increase in the minimum wage rate.

To comply with the State-mandated increase to the minimum hourly wage from \$16.00 to \$16.50, the following positions must reflect the new rate:

- 1. Crossing Guard
- 2. Graduate Intern
- 3. Marketing Aide
- 4. Office Assistant
- 5. Recreation Aide
- 6. Student Intern

The attached updated and amended salary schedule reflects the above requested action.

FINANCIAL STATEMENT

The salary schedule amendment to increase the minimum wage for all applicable positions will require an appropriation of \$700.00 to the FY 2024-25 Adopted Budget from the General Fund reserve.

CITY ATTORNEY REVIEW □ N/A • ⋈ Completed

RECOMMENDATION GMADA

Adopt the Resolution approving the amended salary schedule effective January 1, 2025, and authorizing the appropriation of \$700.00 to the Fiscal Year 2024-25 Adopted Operating Budget.

ATTACHMENTS

Resolution with Amended Salary Schedule (effective 1/1/2025 for affected positions).



RESOLUTION NO.

RESOLUTION OF THE CITY COUNCIL OF THE CITY OF SANTEE, CALIFORNIA, APPROVING AN AMENDED SALARY SCHEDULE TO REFLECT A MINIMUM WAGE INCREASE AND AUTHORIZING THE APPROPRIATION OF \$700.00 TO THE FISCAL YEAR 2024-25 ADOPTED OPERATING BUDGET

WHEREAS, on August 1, 2024, the State of California Department of Finance issued a final determination and certification mandating California employers to increase the minimum hourly wage to \$16.50 effective January 1, 2025, which must be reflected in an Amended Salary Schedule; and

WHEREAS, the City must adhere to the California Code of Regulations, Title 2, Section 570.5 requiring pay rates to be limited to the amount listed on an adopted and publicly available pay rate schedule, and must be approved by the governing body in accordance with the requirements of applicable public meeting laws; and

WHEREAS, as set forth in Labor Code section 1182.12(b), effective January 1, 2025, the hourly minimum wage for non-exempt employees in California will increase from \$16.00 to \$16.50 per hour; and

WHEREAS, the proposed salary schedule reflects increases to certain part-time salary bands affected by the California minimum wage increase as directed by the California Department of Industrial Relations; and

WHEREAS, the City Council authorizes the appropriation of \$700.00 from the General Fund Reserve to the FY 2024-25 Adopted Budget to fund these changes.

NOW, THEREFORE, BE IT RESOLVED that the City Council of the City of Santee, California, does hereby approve and adopt the Amended and Updated Salary Schedule as presented, and the City Council authorizes the appropriation of \$700.00 to the Fiscal Year 2024-25 Adopted Operating Budget.

ADOPTED by the City Council of the City of Santee, California, at a Regular Meeting thereof held this 11^h day of December 2024, by the following roll call vote to wit:

ATES.	
NOES:	
ABSENT:	
	APPROVED:
ATTEST:	JOHN W. MINTO, MAYOR
JAMES JEFFRIES, CITY CLERK	

Attachment: Amended Salary Schedule

AVEC.

Classification	[Α	В	С	D	E
Fire Captain / PM	Hourly	39.38	41.35	43.42	45.59	47.87
Base salary	Annual	114,681.27	120,416.62	126,437.06	132,758.00	139,396.67
Educational Incentive						
Fire Captain / PM	Hourly	39.97	41.97	44.07	46.27	48.59
31-45 units = 1.5% over base	Annual	116,401.24	122,222.88	128,333.74	134,749.57	141,487.66
Fire Captain / PM	Hourly	40.56	42.59	44.72	46.96	49.31
46 units and over = 3.0% over base	Annual	118,121.58	124,029.12	130,230.40	136,740.39	143,578.26
Fire Captain / PM	Hourly	41.15	43.21	45.37	47.64	50.02
A.A. Degree = 4.5% over base	Annual	119,841.91	125,835.02	132,126.67	138,731.94	145,669.21
Fire Captain / PM	Hourly	41.75	43.83	46.02	48.33	50.74
Bachelor Degree = 6% over base	Annual	121,561.88	127,641.24	134,023.33	140,723.53	147,760.59

Classification	[Α	В	С	D	E
Fire Captain	Hourly	37.69	39.57	41.55	43.63	45.81
Base salary	Annual	109,742.67	115,230.85	120,992.07	127,041.03	133,393.10
Educational Incentive						
Fire Captain	Hourly	38.25	40.16	42.17	44.28	46.50
31-45 units = 1.5% over base	Annual	111,388.75	116,959.06	122,807.33	128,946.69	135,394.04
Fire Captain	Hourly	38.82	40.76	42.80	44.94	47.18
46 units and over = 3.0% over base	Annual	113,035.21	118,687.64	124,621.84	130,851.98	137,394.99
Fire Captain	Hourly	39.38	41.35	43.42	45.59	47.87
A.A. Degree = 4.5% over base	Annual	114,681.27	120,416.62	126,437.06	132,758.00	139,396.67
Fire Captain	Hourly	39.95	41.95	44.04	46.24	48.56
Bachelor Degree = 6% over base	Annual	116,327.36	122,144.49	128,251.95	134,663.32	141,396.86

Classification	[Α	В	С	D	Е
Fire Engineer/PM	Hourly	34.21	35.89	37.65	39.57	41.44
Base salary	Annual	99,610.40	104,499.11	109,631.28	115,224.21	120,681.64
Educational Incentive						
Fire Engineer / PM	Hourly	34.72	36.42	38.21	40.16	42.06
31-45 units = 1.5% over base	Annual	101,104.84	106,066.42	111,275.36	116,952.66	122,491.71
Fire Engineer / PM	Hourly	35.23	36.96	38.78	40.76	42.69
46 units and over = 3.0% over base	Annual	102,598.90	107,634.15	112,920.17	118,680.65	124,301.87
Fire Engineer / PM	Hourly	35.75	37.50	39.34	41.35	43.31
A.A. Degree = 4.5% over base	Annual	104,092.92	109,201.46	114,564.60	120,409.08	126,112.33
Fire Engineer / PM	Hourly	36.26	38.04	39.91	41.94	43.93
Bachelor Degree = 6% over base	Annual	105,587.35	110,769.18	116,209.03	122,137.52	127,922.47

Classification		Α	В	С	D	E
Fire Engineer	Hourly	32.57	34.17	35.85	37.68	39.46
Base salary	Annual	94,846.81	99,500.75	104,388.24	109,713.74	114,910.75
Educational Incentive						
Fire Engineer	Hourly	33.06	34.68	36.39	38.24	40.05
31-45 units = 1.5% over base	Annual	96,269.64	100,993.42	105,954.24	111,359.46	116,634.35
Fire Engineer	Hourly	33.55	35.19	36.92	38.81	40.65
46 units and over = 3.0% over base	Annual	97,692.42	102,485.75	107,519.88	113,005.20	118,358.39
Fire Engineer	Hourly	34.04	35.71	37.46	39.37	41.24
A.A. Degree = 4.5% over base	Annual	99,114.87	103,978.43	109,085.83	114,650.95	120,082.00
Fire Engineer	Hourly	34.53	36.22	38.00	39.94	41.83
Bachelor Degree = 6% over base	Annual	100,538.03	105,470.74	110,651.46	116,296.71	121,805.60

Classification		А	В	С	D	E	F	G	Н
Firefighter Paramedic	Hourly	28.95	30.14	31.38	32.67	34.60	36.00	37.46	38.97
Base salary	Annual	84,311.53	87,775.10	91,382.71	95,138.14	100,768.87	104,839.72	109,075.34	113,492.10
Educational Incentive (after completi	ing 2 5 years of	emnlovment)					Г	G	н
Firefighter Paramedic	ing 2.0 years or	cinployment					L	38.02	39.56
31-45 units = 1.5% over base								110,711.27	115,194.41
Firefighter Paramedic								38.58	40.14
46 units and over = 3.0% over base								112,347.22	116,897.18
Firefighter Paramedic								39.14	40.73
A.A. Degree = 4.5% over base								113,983.92	118,599.50
Firefighter Paramedic								39.70	41.31
Bachelor Degree = 6% over base								115,619.85	120,301.82

Classification	_ [Α	В	С	D	E	F	G	Н
Firefighter	Hourly	24.57	25.79	26.97	28.44	29.86	31.35	32.92	34.57
Base salary	Annual	71,539.10	75,114.45	78,537.15	82,814.74	86,955.79	91,303.96	95,868.15	100,662.67
Educational Incentive (after completing	2.5 years of e	employment)					[G	Н
Firefighter							_	33.42	35.09
31-45 units = 1.5% over base								97,306.37	102,172.57
Firefighter								33.91	35.61
46 units and over = 3.0% over base								98,744.28	103,682.47
Firefighter								34.40	36.12
A.A. Degree = 4.5% over base								100,182.48	105,192.73
Firefighter								34.90	36.64
Bachelor Degree = 6% over base								101,620.36	106,702.25

_			_				
Range	Classification		Α	В	С	D	E
20	Account Clark	Housty	OE 44	26.72	20.05	20.40	20.02
29	Account Clerk	Hourly	25.44	26.72	28.05	29.46	30.93
		Annual	52,925.24	55,571.58	58,350.22	61,267.98	64,331.15
35	Administrative Secretary	Hourly	29.51	30.98	32.53	34.16	35.87
	·	Annual	61,377.31	64,446.12	67,668.48	71,052.23	74,604.72
			•	•	•	•	,
	Assistant City Clerk	Hourly		35.48	to	50.68	
		Annual		73,790.19	to	105,414.58	
	Assistant to the City Manager	Hourly		67.90	to	96.25	
	Assistant to the Oity Manager	Annual		141,228.86	to	200,192.12	
		Alliluat		141,220.00	ισ	200,132.12	
50	Assistant Engineer	Hourly	42.74	44.87	47.12	49.47	51.95
		Annual	88,892.57	93,337.46	98,004.57	102,904.47	108,049.94
43	Assistant Planner	Hourly	35.95	37.75	39.64	41.62	43.70
		Annual	74,782.35	78,521.34	82,447.50	86,570.02	90,898.13
58	Associate Civil Engineer /	Hourly	52.07	54.67	57.41	60.28	63.29
	Associate Traffic Engineer	Annual	108,306.82	113,722.64	119,409.10	125,379.36	131,648.61
	<u> </u>		·	·	·	·	·
49	Associate Planner	Hourly	41.69	43.78	45.97	48.27	50.68
		Annual	86,724.62	91,060.90	95,614.02	100,395.06	105,414.58
33	Building Development Technician I	Hourly	28.09	29.49	30.97	32.51	34.14
33	Building Development Technician	Annual	58,419.62	61,340.50	64,407.57	67,628.17	71,009.78
		Allituat	30,419.02	01,540.50	04,407.37	07,020.17	71,009.76
35	Building Development Technician II	Hourly	29.51	30.98	32.53	34.16	35.87
		Annual	61,377.31	64,446.12	67,668.48	71,052.23	74,604.72
	D. W. W O. C					04.00	
	Building Official	Hourly		62.38	to .	81.39	
		Annual		129,747.69	to	169,291.29	
	City Clerk	Hourly		51.95	to	72.75	
	•	Annual		108,060.15	to	151,310.85	
	City Engineer	Hourly		69.37	to	93.96	
		Annual		144,292.83	to	195,434.60	
	City Manager	Hourly		126.14	to	126.14	
	(Single Rate)	Annual		262,355.93	to	262,355.93	
	(ometo nate)	Aiiiuat		202,000.00	ιο	202,000.00	

	Q1 - 1					_	_
Range	Classification		Α	В	С	D	E
26	Codo Compliance Assistant	Hourly	00.00	04.04	20.05	07.05	00.70
26	Code Compliance Assistant	Hourly Annual	23.63 49,146.29	24.81 51,603.69	26.05 54,183.84	27.35 56,893.17	28.72 59,737.63
		Aiiiudl	43,140.23	31,003.09	04,100.04	50,035.17	55,757.03
44	Code Compliance Officer	Hourly	36.85	38.69	40.63	42.66	44.79
		Annual	76,652.01	80,484.39	84,508.93	88,734.08	93,170.81
46	Confidential Accountant	Hourly	38.72	40.65	42.69	44.82	47.06
		Annual	80,532.54	84,559.17	88,787.15	93,226.35	97,887.80
37	Confidential Administrative Secretary - HR	Hourly	31.00	32.55	34.18	35.89	37.68
		Annual	64,484.70	67,708.85	71,094.32	74,648.95	78,381.57
			, , ,	. ,	,	,	.,
46	Confidential Payroll Specialist	Hourly	38.72	40.65	42.69	44.82	47.06
		Annual	80,532.54	84,559.17	88,787.15	93,226.35	97,887.80
46	Confidential Secretary	Hourly	38.72	40.65	42.69	44.82	47.06
	to City Manager/Council	Annual	80,532.54	84,559.17	88,787.15	93,226.35	97,887.80
	Crossing Guards ^	Hourly			16.50		
	(Single Rate)	, ,					
	,						
	Deputy Fire Chief	Hourly		72.45	to	99.13	
		Annual		150,701.53	to	206,196.17	
35	Development Services Technician	Hourly	29.51	30.98	32.53	34.16	35.87
		Annual	61,377.31	64,446.12	67,668.48	71,052.23	74,604.72
			,	•	,	•	•
	Director of	Hourly		74.40	to	99.21	
	Community Services	Annual		154,760.74	to	206,355.91	
	Director of	Hourly		73.62	to	99.25	
	Development Services	Annual		153,131.62	to	206,441.92	
	Development dervices	, amuut		100,101.02	.0	200,771.02	
	Director of	Hourly		73.62	to	99.25	
	Engineering/City Engineer	Annual		153,131.62	to	206,441.92	
	Director of Finance /	Hourly		77.78	to	104.66	
	City Treasurer	Annual		77.78 161,791.16	to	217,692.34	
	Ony freedurer	Ailluat		101,/31.10	i.o	217,032.04	
	Director of Fire & Life Safety	Hourly		88.34	to	115.31	
	(Fire Chief)	Annual		183,745.27	to	239,841.21	

Range	Classification		Α	В	С	D	E
		_				_	
	Director of Human Resources	Hourly		72.64	to .	98.07	
		Annual		151,099.30	to	203,984.31	
	Director of	Hourly		73.62	to	99.25	
	Planning & Building/City Planner	Annual		153,131.62	to	206,441.92	
	Economic Development Manager	Hourly		46.92	to	63.34	
		Annual		97,587.09	to	131,743.44	
48	Engineering Inspector	Hourly	40.68	42.71	44.85	47.09	49.44
		Annual	84,609.42	88,839.88	93,281.57	97,945.82	102,843.24
39	Equipment Mechanic	Hourly	32.57	34.20	35.91	37.71	39.59
		Annual	67,749.18	71,136.77	74,693.55	78,428.28	82,349.47
17	Emergency Medical Technician 56-hour	Hourly	18.92	19.87	20.86	21.90	23.00
17	Emergency ricultate reclinical for hour	Annual	55,095.04	57,861.44	60,744.32	63,772.80	66,976.00
				,		33,1123	
17	Emergency Medical Technician 12-hour	Hourly	18.92	19.87	20.86	21.90	23.00
	Annual calculated based on a 42-hour weekly average	Annual	41,321.28	43,396.08	45,558.24	47,829.60	50,232.00
				40.00			
	Emergency Medical Technician Part-Time ^	Hourly		18.92	to	23.00	
35	Equipment Operator	Hourly	29.51	30.98	32.53	34.16	35.87
		Annual	61,377.31	64,446.12	67,668.48	71,052.23	74,604.72
42	Facilities Maintenance Supervisor	Hourly	35.08	36.83	38.67	40.60	42.64
		Annual	72,958.35	76,606.03	80,436.30	84,458.33	88,680.99
25	Facilities Maintenance Technician	Hourly	23.05	24.20	25.41	26.69	28.02
		Annual	47,947.49	50,344.73	52,862.26	55,505.07	58,280.19
			•	·	·	ŕ	•
35	Field Inspector	Hourly	29.51	30.98	32.53	34.16	35.87
		Annual	61,377.31	64,446.12	67,668.48	71,052.23	74,604.72
	Finance Manager	Hourly		57.43	to	77.54	
	Tillance Planager	Annual		119,462.59	to	161,274.57	
		7 iiii dat		110,402.00		101,274.07	
	Fire Battalion Chief	Hourly		43.56	to	59.05	
	(2920 hours)	Annual		127,186.06	to	172,418.96	
	Fire Battalion Chief - Administration	Hourly		61.15	to	82.89	
	(2080 hours)	Annual		127,186.06	to	172,418.96	

Range	Classification		Α	В	С	D	E
Halige	Gassilication	_		J	<u> </u>	<u> </u>	L
	Fire Division Chief	Hourly		64.19	to	86.65	
		Annual		133,518.49	to	180,225.82	
	-						
44	Fire Inspector	Hourly	36.85	38.69	40.63	42.66	44.79
		Annual	76,652.01	80,484.39	84,508.93	88,734.08	93,170.81
	Fire Marshal	Hourly		62.38	to	81.39	
		Annual		129,747.69	to	169,291.29	
	Graduate Intern ^	Hourly		16.50	to	21.32	
	Hazard Mitigation Project Manager	Hourly		56.57	to	76.92	
		Annual		117,660.02	to	159,994.98	
38	Human Resources Technician	Hourly	31.78	33.37	35.03	36.79	38.63
30	riuman nesources recimician	Annual	66,096.77	69,401.58	72,871.63	76,515.44	80,341.11
		Amidat	00,000.77	00,401.00	72,071.00	70,010.44	00,041.11
38	Human Services and Open Space Coordinator	Hourly	31.78	33.37	35.03	36.79	38.63
		Annual	66,096.77	69,401.58	72,871.63	76,515.44	80,341.11
	IT Systems Technician [^]	Hourly		27.76	to	33.74	
F.0	Information Technology Analyst	Haurby	40.00	40.00	50.74	50.00	55.04
53	Information Technology Analyst	Hourly Annual	46.02 95,727.61	48.32 100,513.95	50.74 105,540.17	53.28 110,816.92	55.94 116,357.97
		Ailliuat	93,727.01	100,515.95	105,540.17	110,810.92	110,337.97
	Information Technology Manager	Hourly		52.21	to	70.49	
		Annual		108,602.34	to	146,613.31	
53	Information Technology GIS Analyst	Hourly	46.02	48.32	50.74	53.28	55.94
		Annual	95,727.61	100,513.95	105,540.17	110,816.92	116,357.97
	1.6			00.50		07.44	
	Information Technology/GIS Technician^			30.56	to	37.14	
35	Irrigation Specialist	Hourly	29.51	30.98	32.53	34.16	35.87
		Annual	61,377.31	64,446.12	67,668.48	71,052.23	74,604.72
29	Landscape and	Hourly	25.44	26.72	28.05	29.46	30.93
	Irrigation Maintenance Worker	Annual	52,925.24	55,571.58	58,350.22	61,267.98	64,331.15
40	Lond Equipment Machania	Hourt	40.00	40.74	44.05	47.00	40.44
48	Lead Equipment Mechanic	Hourly Annual	40.68 84,609.42	42.71 88,839.88	44.85 93,281.57	47.09 97,945.82	49.44 102,843.24
		Aiiilual	04,003.42	00,003.00	33,201.3/	37,340.82	102,043.24

Range	Classification		Α	В	С	D	E
				-			
29	Maintenance Worker	Hourly	25.44	26.72	28.05	29.46	30.93
		Annual	52,925.24	55,571.58	58,350.22	61,267.98	64,331.15
40	Managamant Analyst	l la code c	00.70	40.05	40.00	44.00	47.00
46	Management Analyst	Hourly Annual	38.72 80,532.54	40.65 84,559.17	42.69 88,787.15	44.82 93,226.35	47.06 97,887.80
		Allituat	00,332.34	04,559.17	00,707.13	93,220.33	37,007.00
43	Management Assistant	Hourly	35.95	37.75	39.64	41.62	43.70
	-	Annual	74,782.35	78,521.34	82,447.50	86,570.02	90,898.13
	Marketing Aide [^]	Hourly		16.50	to	21.32	
	Maykating Coordinator	Haurhi		25.40	+0	E0.00	
	Marketing Coordinator	Hourly Annual		35.48 73,790.19	to to	50.68 105,414.57	
		Aiiiuat		75,750.15	ιο	105,414.57	
	Marketing Manager	Hourly		49.66	to	67.05	
		Annual		103,289.65	to	139,473.69	
28	Marketing Specialist	Hourly	24.82	26.07	27.37	28.74	30.17
28 I		Annual	51,634.45	54,216.39	56,927.13	59,773.39	62,762.22
34	Marketing Specialist II	Hourly	28.79	30.23	31.74	33.33	34.99
54	rial ketting opeciatist ii	Annual	59,880.25	62,874.40	66,017.86	69,318.81	72,784.61
		, amade	00,000.20	02,070	00,017.00	00,010.01	72,70
	Office Assistant ^	Hourly		16.50	to	21.32	
48	Parks & Landscape Supervisor	Hourly	40.68	42.71	44.85	47.09	49.44
		Annual	84,609.42	88,839.88	93,281.57	97,945.82	102,843.24
	Principal Civil Engineer	Hourly		64.53	to	87.40	
	Timelput Givit Engineer	Annual		134,225.91	to	181,799.62	
				,		,	
	Principal Planner	Hourly		51.14	to	69.04	
		Annual		106,370.51	to	143,602.46	
	Drive in al Traffia Fracione	l la code :		04.50	. -	07.40	
	Principal Traffic Engineer	Hourly		64.53	to	87.40 191.700.63	
		Annual		134,225.91	to	181,799.62	
39	Procurement Specialist	Hourly	32.57	34.20	35.91	37.71	39.59
	•	Annual	67,749.18	71,136.77	74,693.55	78,428.28	82,349.47

Donge	Classification		Δ.	В	С	D	E
Range	Classification	1	A	В	C	U	t
	Public Services Manager	Hourly		49.66	to	67.05	
	Public Services Mallager	Annual		103,289.65	to	139,473.69	
		Allituat		103,269.03	ιο	139,473.09	
44	Public Works Supervisor	Hourly	36.85	38.69	40.63	42.66	44.79
	. action traine capatities	Annual	76,652.01	80,484.39	84,508.93	88,734.08	93,170.81
			,,,,,,	,	,,,,,,,,,,,,,,,,,,,,,,,,,,,,,,,,,,,,,,,	, , ,	,
	Recreation Aide ^	Hourly		16.50	to	18.21	
28	Recreation Coordinator	Hourly	24.82	26.07	27.37	28.74	30.17
		Annual	51,634.45	54,216.39	56,927.13	59,773.39	62,762.22
	Recreation Leader ^	Hourly		16.56	to	19.67	
	Recreation Services Manager	Hourly		49.66	to	67.05	
	necleation Services Manager	Annual		103,289.65	to	139,473.69	
		Allituat		103,269.03	ιο	139,473.09	
	Recreation Supervisor	Hourly		35.48	to	50.68	
		Annual		73,790.19	to	105,414.58	
				,		,	
23	Secretary	Hourly	21.94	23.04	24.19	25.40	26.67
		Annual	45,636.97	47,918.84	50,314.65	52,830.43	55,472.17
36	Senior Account Clerk	Hourly	30.25	31.76	33.35	35.01	36.76
		Annual	62,911.87	66,057.48	69,360.53	72,828.49	76,470.16
53	Senior Accountant	Hourly	46.02	48.32	50.74	53.28	55.94
		Annual	95,727.61	100,513.95	105,540.17	110,816.92	116,357.97
50	Senior Building Inspector	Hourly	42.74	44.87	47.12	49.47	51.95
30	Selliof Building Inspector	Annual	88,892.57	93,337.46	98,004.57	102,904.47	108,049.94
		Ailliuat	00,092.57	93,337.40	98,004.37	102,904.47	100,049.94
	Senior Civil Engineer /	Hourly		56.57	to	76.92	
	Senior Traffic Engineer	Annual		117,660.02	to	159,994.98	
	C			,		,	
	Senior Human Resources Analyst	Hourly		46.86	to	63.26	
		Annual		97,471.99	to	131,588.04	
	Senior Management Analyst	Hourly		44.63	to	60.25	
		Annual		92,830.47	to	125,321.93	

Range	Classification		Α	В	С	D	E
	Senior Management Analyst/	Hourly		46.86	to	63.26	
	Grant Coordinator	Annual		97,471.99	to	131,588.04	
	Senior Planner	Hourly		44.47	to	60.03	
		Annual		92,495.42	to	124,871.86	
	Special Events Supervisor	Hourly		35.48	to	50.68	
		Annual		73,790.19	to	105,414.58	
	Storm Water Program Assistant [^]	Hourly		28.73	to	34.92	
50	Storm Water Program Coordinator	Hourly	42.74	44.87	47.12	49.47	51.95
		Annual	88,892.57	93,337.46	98,004.57	102,904.47	108,049.94
	Student Intern ^	Hourly		16.50	to	19.67	
	Technical Professional Expert ^	Hourly		50.00	to	160.00	

[^]Part-time, temporary status

CITY OF SANTEE MAYOR AND CITY COUNCIL MEMBERS SALARY SCHEDULE EFFECTIVE JULY 4, 2024

Range	Classification		
	City Council Member	Monthly	1,925.94
		Annual	23,111.28
	Mayor	Monthly	3,245.81
	layor	•	
		Annual	38,949.67

MEETING DATE

December 11, 2024

ITEM TITLE RESOLUTION OF THE CITY COUNCIL OF THE CITY OF SANTEE, CALIFORNIA, AUTHORIZING THE INSTALLATION OF ALL-WAY STOP CONTROL ON RUMSON DRIVE AT THE INTERSECTION WITH OAKBOURNE ROAD AND FINDING THE ACTION IS EXEMPT FROM THE CALIFORNIA ENVIRONMENTAL QUALITY ACT ("CEQA") PURSUANT TO CEQA GUIDELINES SECTION 15301, CLASS 1 EXEMPTION

DIRECTOR/DEPARTMENT

Carl Schmitz, Director of Engineering Suc Fee:

SUMMARY

The City has received a request from a resident along with the signatures of five (5) neighbors to install permanent stop signs on Rumson Drive at the intersection with Oakbourne Road (see Resolution Location Map, Exhibit A). Residents are concerned about the conflicts with pedestrians and potential accidents caused by vehicles traveling in both directions on Rumson Drive without stopping. Staff performed a stop sign warrant analysis and determined that conflicts between vehicles and pedestrians at this school crossing justified installation of an all-way stop control at this intersection.

Currently the approaches of Oakbourne Road are controlled by stop signs. Staff recommends approving the installation of stop signs with "STOP" legends and limit lines on Rumson Drive as it approaches the intersection with Oakbourne Road. This recommendation is based on the fulfillment of the requirements in the California Manual on Uniform Traffic Control Devices (MUTCD) for the installation of stop signs to ensure proper assignment of right-of-way, as well as, the need to control vehicle/pedestrian conflicts near locations that generate high pedestrian volumes. Additionally, Santee Municipal Code Section 10.08.030 provides for the installation of stop signs at intersections where authorized by Council resolution. Supporting information along with diagrams of the proposed stop sign location can be found in the attachments.

ENVIRONMENTAL REVIEW

Categorically exempt from the provisions of the California Environmental Quality Act (CEQA) Section 15301 - Class 1 Exemption.

FINANCIAL STATEMENT W

The installation cost of the stop signs and pavement marking is estimated to be \$450 and would be funded through the existing roadway signage and striping budget funded by the Gas Tax.

CITY ATTORNEY REVIEW □ N/A





RECOMMENDATION MAB

Adopt the resolution authorizing the installation and maintenance of stop signs on the Rumson Drive approaches to Oakbourne Road in compliance with Santee Municipal Code Section 10.08.030 and California MUTCD provisions due to the need to control vehicle/pedestrian conflicts at this school crossing.

ATTACHMENTS

Resolution Exhibit A – Location Map Attachment 1 – All-way stop evaluation



RESOLUTION NO.

RESOLUTION OF THE CITY COUNCIL OF THE CITY OF SANTEE, CALIFORNIA, AUTHORIZING THE INSTALLATION OF ALL-WAY STOP CONTROL ON RUMSON DRIVE AT THE INTERSECTION WITH OAKBOURNE ROAD AND FINDING THE ACTION IS EXEMPT FROM THE CALIFORNIA ENVIRONMENTAL QUALITY ACT ("CEQA") PURSUANT TO CEQA GUIDELINES SECTION 15301, CLASS 1 EXEMPTION

WHEREAS, Santee Municipal Code section 10.08.030 stipulates that City Council authorizes the installation of stop signs by resolution; and

WHEREAS, Rumson Drive intersects with Oakbourne Road; and

WHEREAS, currently Oakbourne Road is controlled by stop signs; and

WHEREAS, there is no stop sign control on the Rumson Drive approaches; and

WHEREAS, staff conducted a stop sign evaluation and the intersection met the warrants for the installation of an all-way stop control due to vehicle/pedestrian conflicts; and

WHEREAS, the installation of stop signs involves the addition of safety devices to existing streets and is categorically exempt from the provisions of the California Environmental Quality Act pursuant to CEQA guidelines section 15301, Class 1 exemption; and

WHEREAS, staff recommends that stop signs be installed on the Rumson Drive approaches to Oakbourne Road.

NOW, THEREFORE BE IT RESOLVED by the City Council of the City of Santee, California, as follows:

The foregoing recitals are true and correct, and City staff is hereby authorized to install stop signs on the Rumson Drive approaches to Oakbourne Road, as indicated on the map attached hereto as Exhibit "A" and incorporated by this reference.

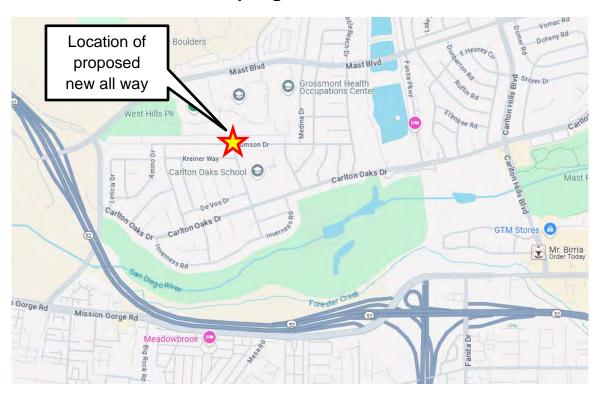
ADOPTED by the City Council of the City of Santee, California, at a Regular meeting thereof held this 11th day of December, 2024 by the following roll call vote to wit:

JAMES JEFFRIES, CITY CLERK	
ATTEST:	
	JOHN W. MINTO, MAYOR
	APPROVED:
ABSENT:	
NOES:	
AYES:	

Exhibit "A" - Location Map

Exhibit A

Intersection of Rumson Drive and Oakbourne Road Stop Sign Placement





Attachment 1

CITY OF SANTEE ALL-WAY STOP EVALUATION

Based on Section 2B.07 Multi-Way Stop Applications of CA MUTCD, 2014

The decision to install multi-way stop control should be based on an engineering study based on the following criteria.

Co	nduc	iducted by:									
Loc	catio	n:									
Dat	te:										
	teria								;	Satisfied	l
Α	Is a	traffic control	signal jus	stified for	this loca	tion?			Yes No		
В	peri	e there been od that are su allation? Tot	ısceptible					th	Yes No		
O	Mini	imum volume	s:								
		oth-percentile approach speed of the major-street = MPH over 40 mph use 70% values for C1 and C2 below.									
	The vehicular volume entering the intersection from the major street approaches (total of both approaches) averages at leas 300 (210 @ 70%) vehicles per hour for any 8 hours of an average day;						at least	Yes No		0	
		Time of Day									AVG
		Volumes									
	The combined vehicular, pedestrian, and bicycle volume entering the intersection from the minor street approaches (total of both approaches) averages at least 200(140 @ 70%) units per hour for the same 8 hours, and					es	Yes No		0		
	C2	Time of Day									AVG
		Volumes									
			ued) Avera at 30 seco aly evaluat	nds per v	ehicle d	uring the	highest	traffic	Yes Or not	N	
	Are	both C1 and	•		is GIILEITE	a ioi volu	111 C .		Yes	Or not evaluated Yes No	
D	Whe	ere no single are all satisfi	criterion is	satisfie				1, and	Yes	N	

Other criteria that may be considered in an engineering study:

Α	The need to control left-turn conflicts	Yes	No
В	The need to control vehicle/pedestrian conflicts near locations that generate high pedestrian volumes	Yes	No
С	Locations where a road user, after stopping, cannot see conflicting traffic and is not able to negotiate the intersection unless conflicting cross traffic is also required to stop	Yes	No
D	An intersection of two residential neighborhood collector (through) streets of similar design and operating characteristics where multi-way stop control would improve traffic operational characteristics of the intersection.	Yes	No

Additional Comments:						

Conclusion:

Meets criteria for stop sign installation base on Section 2B.07 Multi-Way Stop Applications of CA MUTCD, 2014	Yes	No	
--	-----	----	--

File and attach a copy of the following:

Speed survey

Traffic Counts

Accident analysis

Sight Distance Analysis

City of Santee Speed Survey

Street Name:	Rumson Dr		Recorded By:	Faris Kawwa				
Direction:	Both		Date:	21-Nov-24				
Segment Limit 1:	Inter @ OakBourne R	d.	Time:	8:45	to	9:45		
Segment Limit 2:			Weather:		Clear			
Post speed limit:	25	MPH	Radar Unit:	Pro Laser III (Cert Date 08/17/24)				

SPEED	Number of	Fre	que	ncy	of o	bse	rved	spe	eds	,												Percent	Percent	10 mph
(mph)	Vehicles	1	2	3	4	5	6	7	8	9	10	11	12	13	14	15	16	17	18	19	20	Observations	Cumulative	Pace
35	0																					0%	100%	
34	0																					0%	100%	
33	0																					0%	100%	,
32	0																					0%	100%	
31	0																					0%	100%	
30	0																					0%	100%	
29	0																					0%	100%	
28	0																					0%	100%	
27	1	Х																				4%	100%	
26	0																					0%	96%	
25	1	Х																				4%	96%	
24	0																					0%	93%	
23	1	Х																				4%	93%	
22	0																					0%	89%	
21	1	Х																				4%	89%	
20	3	Х	Х	Х																		11%	85%	
19	3	Х	Х	Х																		11%	74%	1
18	3	Х	Х	Х																		11%	63%	
17	1	Х																				4%		
16	6	Х	Х	Х	Х	Х	Х															22%	48%	
15	7	Х	Х	Х	Х	Х	Χ	Χ														26%		
Total	27																							2

Minimum sample should be 100 vehicles in each survey. In no case should the sample contain less than 50 vehicles source: 2014 California MUTCD

50th Percentile Speed: ____17__mph

85th Percentile Speed: _____ mph

Average speed: 18.0 mph

10 mph Pace: ______15 _ mph _ to ____24 _ mph

Rumson @ Oakbourne Counts 2 day ADT 11/6/24 and 11/7/24

	NB	SB	WB	EB	Total	Combined Rumson	Combined Oakebourne
0:00	2	0	2	0	4	2	2
1:00	1	0	1	0	1	1	1
2:00	0	1	0	0	1	1	0
3:00	1	1	1	0	2	2	1
4:00	0	1	0	0	1	1	0
5:00	0	2	0	0	2	2	0
6:00	1	1	5	0	6	2	5
7:00	18	10	17	4	48	28	21
8:00	290	193	70	147	698	483	217
9:00	76	47	17	56	196	123	73
10:00	20	17	8	2	47	37	10
11:00	9	21	9	7	45	30	16
12:00	19	17	10	12	57	36	22
13:00	14	12	15	11	52	26	26
14:00	52	46	10	11	118	98	21
15:00	113	133	43	52	341	246	95
16:00	47	38	41	99	225	85	140
17:00	22	25	10	6	63	47	16
18:00	12	19	10	8	49	31	18
19:00	11	6	6	1	23	17	7
20:00	9	9	7	9	34	18	16
21:00	4	2	2	14	21	6	16
22:00	2	2	0	0	4	4	0
23:00	2	1	1	0	3	3	1

City of Santee Traffic Engineering Division

From 1/1/2019 to 12/31/2023

Total Collisions: 0 Collision Summary Report

Injury Collisions: 0
Fatal Collisions: 0

RUMSON DR & OAKBOURNE RD Page 1 of 1

Settings for Query:

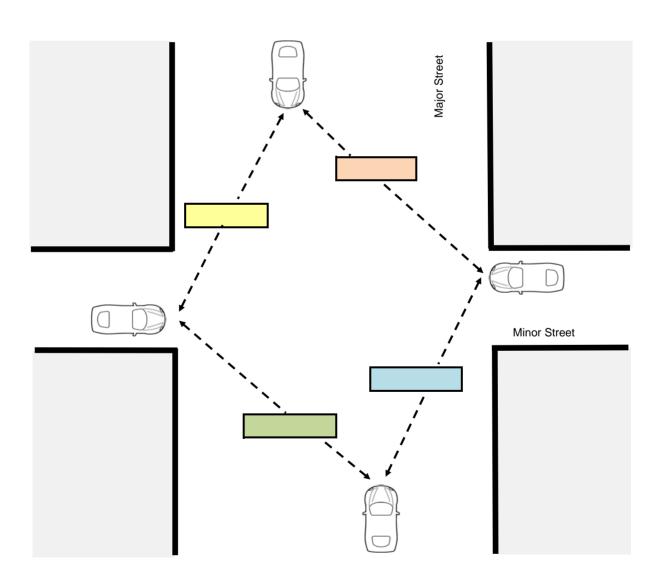
Street: RUMSON DR

Cross Street: OAKBOURNE RD Intersection Related: True Sorted By: Date and Time

City of Santee Intersection Sight Distance Evaluation

Date:		
Conducted By:		
Major Street:		
Minor Street		

Direction of Travel	Approach Speed	Measured Sight Distance	Required Sight Distance	Meet Requirements	Need Red Curb	Comments



MEETING DATE December 11, 2024

ITEM TITLE RESOLUTION OF THE CITY COUNCIL OF THE CITY OF SANTEE, CALIFORNIA REPEALING RESOLUTION NOS. 112-2022, 113-2022, 114-2022, 115-2022, 116-2022, and 117-2022, WHICH CONCERNED PROJECT-RELATED APPROVALS FOR FANITA RANCH PROJECT

DIRECTOR/DEPARTMENT Shawn Hagerty, City Attorney

SUMMARY

This item requests the repeal of the following project-related approvals concerning the Fanita Ranch Project ("Project") which were originally adopted by the City Council of the City of Santee ("City") on September 14, 2022:

 Resolution No. 112-2022, certifying the Revised Environmental Impact Report ("EIR") (State Clearinghouse No. 2005061118), including the Recirculated Sections of the Revised EIR, for the Fanita Ranch Project, adopting Findings of Fact and a Statement of Overriding Considerations under the California Environmental Quality Act ("CEQA"), adopting a Mitigation Monitoring and Reporting Program ("MMRP"), and approving the Project;

 Resolution No. 113-2022, approving the application of HomeFed Fanita Rancho LLC for Fanita Ranch Vesting Tentative Map 2022-1 for the subdivision of approximately 2,638 acres into 1,467 lots to develop the Fanita Ranch Master Planned Community located north of the terminus of Fanita Parkway in the Fanita Ranch Planned Development Area;

 Resolution No. 114-2022 approving the application of HomeFed Fanita Rancho LLC for Fanita Ranch Development Plan and Development Review Permit DR2022-4 for the subdivision of approximately 2,638 acres into 1,467 lots to develop the Fanita Ranch Master Planned Community located north of the terminus of Fanita Parkway in the Fanita Ranch Planned Development Area;

 Resolution No. 115-2022 approving the application of HomeFed Fanita Rancho LLC for a Conditional Use Permit (P2022-1) for a new 31.2-acre public community park located in the Fanita Commons Village shown on Lot CP-1 of Fanita Ranch Vesting Tentative Map TM2022-1;

 Resolution No. 116-2022 approving the application of HomeFed Fanita Rancho LLC for a Conditional Use Permit (P2022-2) for a new 4.2-acre public neighborhood park located in the Fanita Commons Village shown on Lot NP-8 of Fanita Ranch Vesting Tentative Map TM2022-1; and

 Resolution No. 117-2022 approving the application of HomeFed Fanita Rancho LLC for a Conditional Use Permit (P2022-3) for a new fire station located in the Fanita Commons Village shown on Lot VC-2 of Fanita Ranch Vesting Tentative Map TM2022-1.

A lawsuit was filed challenging the adequacy of the EIR, the Project's consistency with the General Plan, and related Subdivision Map Act and Elections Code compliance. On August 9, 2024, the San Diego County Superior Court (Hon. Katherine A. Bacal, presiding) issued a ruling finding the City failed to show the Project is consistent with the General Plan, and as such found related deficiencies under CEQA, the Subdivision Map Act and the Elections Code. The



Court did not find fault with the EIR's Wildfire analysis, which was the subject of prior lawsuits related to the Project. On October 1, 2024, the trial court entered judgment and a writ of mandate ("Order" or "Writ") directing the City to set aside and vacate the Resolution certifying the Project EIR, including the Recirculated Sections excepting Chapter 4.18 "Wildfire", and to set aside and vacate the other Resolutions approving the Project. The Writ issued by the trial court states that not more than sixty (60) days after service of the Writ, the City must set aside and vacate in its entirety the aforementioned Resolutions in relation to the Project. The proposed action is necessary for City compliance with the Superior Court Order.

The Writ also directs the City to "reconsider an EIR certification determination and findings relative to the project" and bring the determination and findings into compliance with the California Planning and Zoning Law and CEQA. The proposed action directs staff to prepare additional environmental analysis and/or to revise the analysis in the 2022 EIR, including the Recirculated Sections (excepting Chapter 4.18 "Wildfire"), consistent with the procedures and substantive requirements set forth in CEQA and the State Planning and Zoning Law, in accordance with the Court's order and in compliance with the directive in the Writ.

ENVIRONMENTAL REVIEW

The adoption of this Resolution does not constitute a "Project" under the California Environmental Quality Act pursuant to 15060(c)(3) and 15378(b)(5) since approval of this Resolution does not have the potential to result in either a direct physical change in the environment or a reasonably foreseeable indirect physical change in the environment. Moreover, pursuant to State CEQA Guidelines section 15061(b)(3), the approval of this Resolution is exempt from CEQA because there is no possibility that it may have a significant effect on the environment.

FINANCIAL STATEMENT

N/A

CITY ATTORNEY REVIEW □ N/A • ☑ Completed

RECOMMENDATION

Adopt the Resolution:

- Repealing Resolution Nos. 112-2022, 113-2022, 114-2022, 115-2022, 116-2022, and 117-2022, which concern Project-related approvals for Fanita Ranch Project, pursuant to the Court Judgment and Writ in Case No. 37-2022-00041478-CU-MC-CTL.
- Determining the Resolution is exempt from environmental review under the California Environmental Quality Act.
- 3. Directing Staff to prepare additional environmental analysis and/or to revise the analysis in the 2022 EIR, including the Recirculated Sections (excepting Chapter 4.18 "Wildfire"), consistent with the procedures and substantive requirements set forth in CEQA and the State Planning and Zoning Law, in accordance with the Court's order and in compliance with the directive in the Writ.

ATTACHMENT

Resolution



RESOLUTION NO.	
----------------	--

RESOLUTION OF THE CITY COUNCIL OF THE CITY OF SANTEE, CALIFORNIA REPEALING RESOLUTION NOS. 112-2022, 113-2022, 114-2022, 115-2022, 116-2022, AND 117-2022, WHICH CONCERNED PROJECT-RELATED APPROVALS FOR FANITA RANCH PROJECT

WHEREAS, on September 14, 2022, the City Council of the City of Santee ("City") adopted Resolution No. 112-2022 certifying the Revised Environmental Impact Report ("EIR") (State Clearinghouse No. 2005061118), including the Recirculated Sections of the Revised EIR, for the Fanita Ranch Project (the "Project"), adopting the findings of fact and a statement of overriding considerations under the California Environmental Quality Act ("CEQA"), adopting a mitigation monitoring and reporting program for the Project, and approving the Project; and

WHEREAS, on September 14, 2022, the City Council adopted Resolution No. 113-2022 approving the application of HomeFed Fanita Rancho LLC for Fanita Ranch Vesting Tentative Map TM2022-1 for the subdivision of approximately 2,638 acres into 1,467 lots to develop the Fanita Ranch Master Planned Community located north of the terminus of Fanita Parkway in the Fanita Ranch Planned Development Area; and

WHEREAS, on September 14, 2022, the City Council adopted Resolution No. 114-2022 approving the application of HomeFed Fanita Rancho LLC for Fanita Ranch Development Plan and Development Review Permit DR2022-4 for the subdivision of approximately 2,638 acres into 1,467 lots to develop the Fanita Ranch Master Planned Community located north of the terminus of Fanita Parkway in the Fanita Ranch Planned Development Area; and

WHEREAS, on September 14, 2022, the City Council adopted Resolution No. 115-2022 approving the application of HomeFed Fanita Rancho LLC for a Conditional Use Permit (P2022-1) for a new 31.2-acre public community park located in the Fanita Commons Village shown on Lot CP-1 of Fanita Ranch Vesting Tentative Map TM2022-1; and

WHEREAS, on September 14, 2022, the City Council adopted Resolution No. 116-2022 approving the application of HomeFed Fanita Rancho LLC for a Conditional Use Permit (P2022-2) for a new 4.2-acre public neighborhood park located in the Fanita Commons Village shown on Lot NP-8 of Fanita Ranch Vesting Tentative Map TM2022-1; and

WHEREAS, on September 14, 2022, the City Council adopted Resolution No. 117-2022 approving the application of HomeFed Fanita Rancho LLC for a Conditional Use Permit (P2022-3) for a new fire station located in the Fanita Commons Village shown on Lot VC-2 of Fanita Ranch Vesting Tentative Map TM2022-1; and

WHEREAS, on October 14, 2022, Preserve Wild Santee, Center for Biological Diversity, Endangered Habitats League, and California Chaparral Institute (collectively, "Petitioners") filed a Petition for Writ of Mandate in the San Diego County Superior Court

RESOLUTION NO.

(Case No. 37-2022-00041478-CU-MC-CTL) challenging the September 14, 2022 decision of the City to approve the Project, adopt findings, and certify an EIR including Recirculated Sections for the Project; and

WHEREAS, on August 9, 2024, after full briefing and hearing, the Court entered Judgment for the Petitioners, in which the Court granted the Petition and ordered the City of Santee to set aside and vacate in its entirety Resolution Nos. 112-2022 (excepting Chapter 4.18 "Wildfire"), 113-2022, 114-2022, 115-2022, 116-2022, and 117-2022 related to the Project; and

WHEREAS, on October 1, 2024, a Peremptory Writ of Mandate ("Writ") was issued by the Court stating that not more than sixty (60) days after service of the Writ, the City must set aside and vacate in its entirety the aforementioned Resolutions in relation to the Project.

NOW THEREFORE, BE IT RESOLVED, by the City Council of the City of Santee, California, as follows:

SECTION 1. The City finds and determines that the foregoing recitals are true and correct.

SECTION 2. Pursuant to the Court Judgment and Writ in Case No. 37-2022-00041478-CU-MC-CTL, the City Council hereby sets aside and vacates in their entirety Resolution Nos. 113-2022, 114-2022, 115-2022, 116-2022, and 117-2022 related to the Project.

SECTION 3. Pursuant to the aforementioned Court Judgment and Writ, the City Council hereby sets aside and vacates in its entirety Resolution No., 112-2022 certifying the Revised Environmental Impact Report (SCH # 2005061118), Including the Recirculated Sections of the Revised EIR except for Chapter 4.18 "Wildfire," for the Fanita Ranch Project; Adopting Findings of Fact and a Statement of Overriding consideration Under the California Environmental Quality Act; Adopting a Mitigation Monitoring and Reporting Program; and Approving the Project.

<u>SECTION 4.</u> Staff is hereby directed to prepare additional environmental analysis and/or revise the analysis in the 2022 EIR, including the Recirculated Sections but excepting Chapter 4.18 "Wildfire", consistent with the requirements set forth in CEQA and the State Planning and Zoning Law in accordance with the Court's Order, and in compliance with the directive in the Writ.

SECTION 5. Approval of this Resolution does not constitute a "project" under the California Environmental Quality Act ("CEQA") pursuant to Public Resources Code section 21080(a) and State CEQA Guidelines section 15378 since approval of this Resolution does not have the potential to result in either a direct physical change in the environment or a reasonably foreseeable indirect physical change in the environment. Moreover, pursuant to State CEQA Guidelines section 15061(b)(3), the approval of this Resolution is exempt from CEQA because there is no possibility that it may have a significant effect on the environment.

RESOL	.UTION	NO.	

ADOPTED by the City Council of the Cit meeting thereof held this 11th day of December, wit:	
AYES:	
NOES:	
ABSENT:	
AF	PPROVED:
JC	OHN W. MINTO, MAYOR
ATTEST:	
JAMES JEFFRIES, CITY CLERK	

MEETING DATE

December 11, 2024

ITEM TITLE RESOLUTION OF THE CITY COUNCIL OF THE CITY OF SANTEE, CALIFORNIA, REJECTING THE BID SUBMITTED BY QUALITY CONSTRUCTION & ENGINEERING, INC. AND AWARDING THE CONSTRUCTION CONTRACT TO PALM ENGINEERING CONSTRUCTION COMPANY, INC. FOR THE CUYAMACA STREET RIGHT TURN POCKET (CIP 2014-02) PROJECT, DETERMINING THE PROJECT IS CATEGORICALLY EXEMPT FROM ENVIRONMENTAL REVIEW UNDER THE CALIFORNIA ENVIRONMENTAL QUALITY ACT ("CEQA") PER STATE CEQA GUIDELINES SECTION 15301 (c) AND APPROVING THE APROPRIATION OF FUNDS

DIRECTOR/DEPARTMENT

Carl Schmitz, Engineering SM FOR:

SUMMARY

On November 14, 2024, the City Clerk publicly opened and examined three sealed bids for the Cuyamaca Street Right Turn Pocket (CIP 2014-02) project. The bid submitted by the apparent low bidder, Quality Construction & Engineering, Inc. was deemed non-responsive by staff because the low bidder does not hold an electrical license, nor was a licensed electrical subcontractor listed in the bid proposal. A licensed electrical contractor or listed subcontractor is required at the time of bid submittal in order to comprise a complete bid, and therefore Staff recommends City Council reject the bid submitted by Quality Construction & Engineering, Inc. as a non-responsive bid.

Staff recommends the City Council award the construction contract for the Cuyamaca Street Right Turn Pocket (CIP 2014-02) project to the second low bidder, Palm Engineering Construction Company, Inc., deemed responsive and responsible, in the amount of \$1,599,798.80. This project will modify the intersection of Cuyamaca Street and Mission Gorge Road by constructing a right turn pocket for northbound Cuyamaca Street onto eastbound Mission Gorge Road. Additional improvements include storm drain improvements, a storm water bio filtration basin, relocation of the traffic signal, streetlight, and privately owned billboard, reconstruction of pedestrian ramps at all corners of the intersection and reconstruction of the at-grade trolley crossing for increased pedestrian safety. The attached project map identifies the location of the proposed work.

In compliance with the City's purchasing ordinance, Santee Municipal Code Section 3.24.100, City staff administered a formal bid process on October 14, 2024. On November 14, 2024, the City Clerk publicly opened and examined three sealed bids. Upon review of all submitted bids, Palm Engineering Construction Company, Inc. has been determined to be the lowest responsive and responsible bidder in the amount of \$1,599,798.80.

Staff also requests authorization for the Director of Engineering/City Engineer to approve change orders in a total amount not to exceed \$155,979.00 (10% of the contract price) for unforeseen items and additional work associated with the Project.



ENVIRONMENTAL REVIEW

This action is categorically exempt from the California Environmental Quality Act ("CEQA"), pursuant to Section 15301(c), Existing Facilities, of the CEQA Guidelines.

FINANCIAL STATEMENT

Funding for this project is provided by Developer Contributions in the amount totaling \$227,641.00, Traffic Mitigation Funds in the amount totaling \$409,079.00 and RTCIP Fees in the amount totaling \$1,119,780.00 is included in the adopted FY 2024-2028 Capital Improvement Program Budget totaling \$1,756,500.00. An appropriation of Traffic Mitigation Fees in the amount of \$816,930.00 is required to complete the project for increased costs associated with right-of-way acquisition, legal fees, and increased costs related to the project.

Design and Bidding	\$ 342,050.94
Right of Way Acquisition/Legal Fees	360,592.36
Construction Contract	1,599,798.80
Construction Change Orders	155,979.00
Construction Engineering/Management	110,000.00
Project Closeout	5,000.00

Total Anticipated Project Cost \$ 2,573,421.10

CITY ATTORNEY REVIEW

□ N/A

RECOMMENDATION IN OUR

Adopt the Resolution:

- Rejecting the apparent low bidder, Quality Construction & Engineering, Inc. due to the omission of licensed electrical contractor or subcontractor; and
- Awarding the construction contract for the Cuyamaca Street Right Turn Pocket (CIP 2014-02) project to Palm Engineering Construction Company, Inc. for a total amount of \$1,599,798.80; and
- Authorizing the City Manager to execute all necessary contract documents on behalf of the City; and
- Authorizing the Director of Engineering/City Engineer to approve change orders in a total amount not to exceed \$ 155,979.00; and
- Determining this action is categorically exempt from the California Environmental Quality Act ("CEQA") pursuant to Section 15301(c), Existing Facilities, of the CEQA Guidelines; and
- Approving an appropriation of Traffic Mitigation Fees in the amount totaling \$816,930.00.

ATTACHMENTS

Resolution Bid Summary Chart Project Map



RESOLUTION N	IO.
---------------------	-----

RESOLUTION OF THE CITY COUNCIL OF THE CITY OF SANTEE, CALIFORNIA, REJECTING THE BID SUBMIITTED BY QUALITY CONSTRUCTION & ENGINEERING, INC. AND AWARDING THE CONSTRUCTION CONTRACT TO PALM ENGINEERING CONSTRUCTION COMPANY, INC. FOR THE CUYAMACA STREET RIGHT TURN POCKET (CIP 2014-02) PROJECT, DETERMINING THE PROJECT IS CATEGORICALLY EXEMPT FROM ENVIRONMENTAL REVIEW UNDER THE CALIFORNIA ENVIRONMENTAL QUALITY ACT ("CEQA") PER STATE CEQA GUIDELINES SECTION 15301 (c) AND APPROVING THE APPROPRIATION OF FUNDS

- **WHEREAS**, on October 14, 2024, City staff administered a formal bid process in compliance with Santee Municipal Code Section 3.24.100; and
- **WHEREAS**, the City Clerk, on November 14, 2024, publicly opened and examined sealed bids for the Cuyamaca Street Right Turn Pocket (CIP 2014-02) project ("Project"); and
- **WHEREAS,** the lowest received bid was submitted by Quality Construction & Engineering, Inc. in the amount of \$1,569,240.00; and
- **WHEREAS,** the bid received by Quality Construction & Engineering, Inc. was deemed non-responsive due to the omission of licensed electrical contractor or subcontractor; and
- **WHEREAS,** in accordance with Santee Municipal Code section 3.24.100(E), staff has determined that the bid submitted by Palm Engineering Construction Company, Inc. conforms in all material respects to the requirements set forth in the invitation for bids; and
- **WHEREAS,** Palm Engineering Construction Company, Inc. was found to be the lowest responsive and responsible bidder with their total bid amount of \$1,599,798.80; and
- **WHEREAS,** staff recommends awarding the construction contract to Palm Engineering Construction Company, Inc. in the amount of \$1,599,798.80; and
- **WHEREAS,** \$1,756,500.00 is budgeted in the adopted Capital Improvement Program for the project in the Cuyamaca Street Right Turn Pocket; and
- **WHEREAS**, an appropriation of \$816,930.00 of Traffic Mitigation Fees is necessary to cover the additional cost of the project; and
- WHEREAS, staff requests authorization for the Director of Engineering/City Engineer to approve change orders in a total amount not to exceed \$155,979.00 for unforeseen items and additional work associated with the Project; and
- **WHEREAS**, the project is categorically exempt from environmental review pursuant to Section 15301(c) of the State CEQA Guidelines.
- **NOW, THEREFORE BE IT RESOLVED** by the City Council of the City of Santee, California, as follows:

SECTION 1: The Recitals provided above are true and correct and are hereby incorporated into this Resolution.

SECTION 2: The bid submitted by Quality Construction & Engineering., Inc. was deemed non-responsive by Staff due to the omission of licensed electrical contractor or subcontractor.

SECTION 3: The construction contract for Cuyamaca Street Right Turn Pocket (CIP 2014-02) Project is awarded to Palm Engineering Construction Company, Inc. as the lowest responsive and responsible bidder in the amount of \$1,599,798.80 and the City Manager is authorized to execute all necessary contract documents on behalf of the City.

SECTION 4: The Director of Engineering/City Engineer, is authorized to approve change orders in an amount not to exceed \$155,979.00 for unforeseen items and additional work associated with the Project.

SECTION 5: An appropriation of Traffic Mitigation Fees in the amount of \$816,930.00 is approved.

SECTION 6: The project is categorically exempt from environmental review under State CEQA Guidelines Section 15301(c), Existing Facilities.

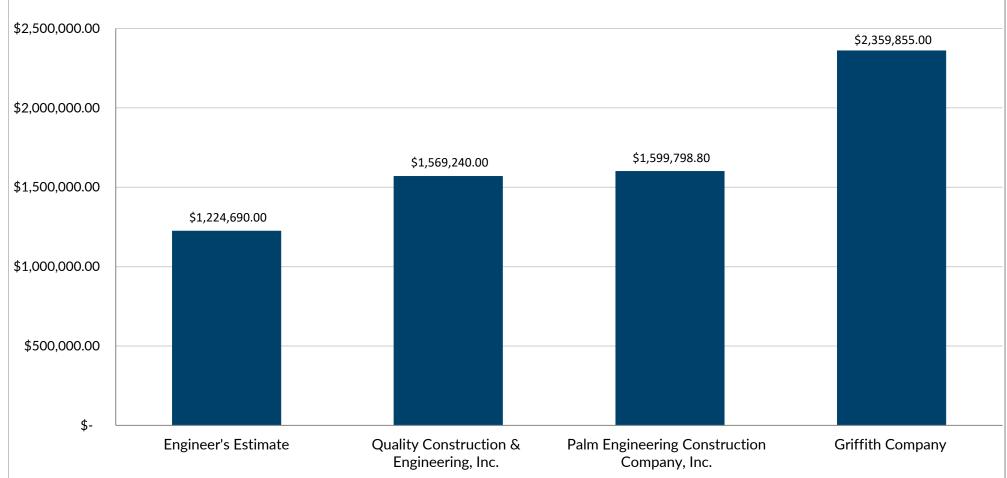
<u>SECTION 7</u>: The documents and materials associated with this Resolution that constitute the record of proceedings on which these findings are based are located at Santee City Hall, 10601 Magnolia Avenue, Santee, CA 92071. The City Clerk is the custodian of record of those proceedings.

SECTION 8: This Resolution shall take effect immediately upon its passage.

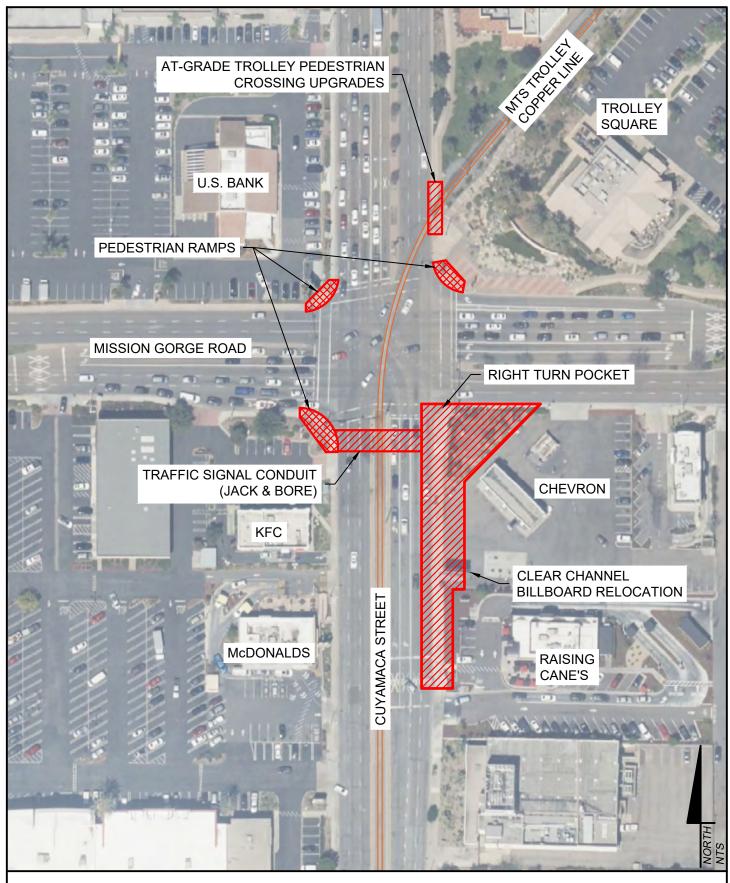
ADOPTED by the City Council of the City of Santee, California, at a Regular meeting thereof held this 11th day of December, 2024 by the following roll call vote to wit:

JAMES JEFFRIES, CITY CLERK		
ATTEST:	JOHN W. MINTO, MAYOR	
	APPROVED:	
ABSENT:		
NOES:		
AYES:		









SITE MAP

CUYAMACA STREET RIGHT TURN POCKET (CIP 2014-02)

DECEMBER 11, 2024

MEETING DATE

December 11, 2024

ITEM TITLE

SELECTION OF MAYOR PRO TEMPORE (VICE MAYOR)

DIRECTOR/DEPARTMENT John W. Minto, Mayor

SUMMARY

The current Vice Mayor, Dustin Trotter, will finish a one-year term as Vice Mayor on December 11, 2024. In accordance with City Council Legislative Policy Memorandum (LPM) 2019-01. Section 5, the office of Vice Mayor annually rotates by Council District to the next eligible Councilmember. To be eligible for appointment as Vice Mayor, a Councilmember must have served at least one year of his or her current term on the Council. This appointment is made during the December Regular Meeting. Councilmember McNelis, District 1, is eligible for selection as the next Vice Mayor.

Section 5 of LPM 2019-01 is attached. Please note that the year listed in the left-hand column of the chart in subsection 5.2 is the year in which the Vice Mayor is appointed, meaning the relevant year for this appointment is 2024.

FINANCIAL STATEMENT (*)
There is no expected financial impact from this action.

CITY ATTORNEY REVIEW □ N/A • ⊠ Completed

RECOMMENDATION MAS

Select the next Vice Mayor for the term beginning December 12, 2024.

ATTACHMENT

Section 5 of LPM 2019-01



the matter, unless an exception applies. The interested individual shall openly state that he or she is abstaining because of a disqualifying financial or other conflict of interest. The Mayor or any Council Member who is disqualified due to a financial interest shall publicly identify the financial interest in detail sufficient to be understood by the public except that disclosure of the exact street address of a residence is not required. A Council Member who is disqualified by a conflict of interest in any matter shall not remain in the room during the discussion and vote on such matter unless the matter has been placed on the consent agenda. In that case, the Council Member must identify the conflict and abstain from voting on the consent calendar, but may remain in the room while the consent calendar is voted upon. (2 Cal. Code Regs. § 18707(a)(3)(A).)

5. Appointment of Vice Mayor

- 5.1 The Vice Mayor is appointed by the City Council for a one-year term. The Vice Mayor is appointed in December at the Regular Meeting or the meeting at which the declaration of the election results for a general municipal election is made, whichever occurs first. (See Gov. Code § 36801.) To be eligible for appointment as Vice Mayor, a Council Member must have served at least one year of his or her current term on the Council. The office of Vice Mayor shall annually rotate by Council District to the next eligible Council Member.
- 5.2 The Vice Mayor position shall be filled in accordance with the following rotation, beginning in December 2019:

2019	District 3
2020	District 1
2021	District 2
2022	District 3
2023	District 4
2024	District 1
2025	District 2
2026	District 3
2027	District 4

6. Roles of Mayor and Vice Mayor

- 6.1 The Mayor shall act as the primary spokesperson and official representative of the City Council, unless such responsibility is delegated by the Mayor, or otherwise assigned by a majority of the City Council.
- 6.2 The Mayor shall preside at all Regular, Adjourned Regular, Special and Emergency Meetings of the City Council, including joint meetings with commissions and committees and closed sessions.

MEETING DATE December 11, 2024

ITEM TITLE DECLARATION OF ELECTION RESULTS FOR THE NOVEMBER 5, 2024, GENERAL MUNICIPAL ELECTION

DIRECTOR/DEPARTMENT James Jeffries, City Clerk

SUMMARY

A General Municipal Election consolidated with the Statewide General Election for the election of one Mayor, one Member of the City Council, District 3, and one Member of the City Council, District 4, and for the submission to the voters of a ballot measure (Measure S), was held and conducted in the City of Santee, California, on Tuesday, November 5, 2024.

The Registrar of Voters of the County of San Diego canvassed the returns of the election and has certified the results to the City Clerk of the City of Santee. This item is placed before the City Council in order to declare the results of the November 5, 2024, General Municipal Election. The certified election results are attached to the Resolution.

The City Clerk shall enter into the minutes a statement of the results, issue a Certificate of Election and administer the Oath of Office to each elected official.

ENVIRONMENTAL REVIEW

The proposed action pertains to the organizational activities of the City and does not constitute a "project" under the California Environmental Quality Act ("CEQA"), and it can be seen with certainty that it will have no impact on the environment. Thus, this matter is exempt under CEQA.

FINANCIAL STATEMENT

A total of \$187,300 is budgeted for costs related to the November 5, 2024, General Municipal Election. Advance deposits were recently paid to the Registrar of Voters Office in the amounts of \$39,000 for the mayoral election, \$25,000 total for the two city council district elections and \$100,000 total for the ballot measure. The final cost should be provided to the City by the Registrar of Voters Office in the next several months.

CITY ATTORNEY REVIEW □ N/A • ☑ Completed

RECOMMENDATION MAB

- 1. Direct the City Clerk to recite the results of the Canvass of the Election into record; and
- 2. Adopt the Resolution declaring the results of the November 5, 2024, Election.

ATTACHMENT

Resolution with Exhibit A - Certified Election Results



RESOL	.UTION	NO.	

RESOLUTION OF THE CITY COUNCIL OF THE CITY OF SANTEE, CALIFORNIA, RECITING THE FACT OF THE GENERAL MUNICIPAL ELECTION HELD ON NOVEMBER 5, 2024, DECLARING THE RESULTS AND SUCH OTHER MATTERS AS PROVIDED BY LAW

WHEREAS, a consolidated General Municipal Election was held and conducted in the City of Santee, California, on Tuesday, November 5, 2024, as required by law; and

WHEREAS, notice of the election was given in the time, form and manner as provided by law; candidates were nominated to fill the vacancies as provided by law; voting precincts were properly established; election officers were appointed, and in all respects the elections were held and conducted and the votes were cast, received and canvassed and the returns made and declared in the time, form and manner as required by the provisions of the Elections Code of the State of California for the holding of elections in charter cities; and

WHEREAS, the Registrar of Voters of the County of San Diego canvassed the returns of the election and has certified the results to the City Clerk of the City of Santee and said results are received, attached and made a part hereof as Exhibit A; and

WHEREAS, in accordance with California Elections Code section 10262(b), the City Elections Official shall certify the results of the consolidated election to the City Council; and

WHEREAS, the City Council shall adopt a resolution reciting the fact of the election and other matters specified in compliance with Election Code sections 10262(b), 10263, and 10264.

NOW, THEREFORE, the City Council of the City of Santee hereby declares elected the persons for whom the highest number of votes were cast for each office and finds, determines and resolves as follows:

SECTION 1. That the whole number of ballots cast in the precincts including voteby-mail ballots and provisional ballots are detailed in the Official Canvass attached as Exhibit A.

SECTION 2. That the names of the persons voted for, and the number of votes cast in the election for Mayor were as follows:

John W. Minto number of votes received: 20,733 Kelli L. O'Brien number of votes received: 5,917

SECTION 3. That the names of the persons voted for, and the number of votes cast in the election for Member of City Council, District 3 were as follows:

Laura Koval number of votes received: 5,317

R	ES(OL	UTI	ON	NO.	

SECTION 4. That the names of the persons voted for, and the number of votes cast in the election for Member of City Council, District 4 were as follows:

Dustin Trotter number of votes received: 4,342 Augie Scalzitti number of votes received: 2,621

SECTION 5. That the following local Measure voted upon, and the number of votes cast at the election is as follows:

Measure S

"Shall the measure amending the Santee Municipal Code to		13,675		
enact a half cent special sales tax for fifteen years to support				
fire protection and emergency response facilities and	NO	14,992		
services in the City of Santee, be adopted?"				

SECTION 6. That the number of votes cast in each precinct, and the number of votes cast in the City for each of the persons above-named for the respective offices for which the persons were candidates, and for and against the Measure, are set forth in "Exhibit A," which is attached hereto and incorporated herein by this reference.

SECTION 7. The City Council does declare and determine that as a result of the election:

- 1) John W. Minto was elected as Mayor for the full term of four years; and
- Laura Koval was elected as a Member of the City Council, District 3 for the full term of four years; and
- 3) Dustin Trotter was elected as a Member of the City Council, District 4 for the full term of four years; and
- 4) A majority of voters voting on Measure S did not vote in favor thereof, the Measure was not carried, and it shall not be deemed adopted and ratified.

SECTION 8. The City Clerk shall enter on the records of the City of Santee, a statement of result of the election, showing:

- 1) The whole number of votes/ballots cast in the City; and
- 2) The names of the persons voted for; and
- 3) The measure voted upon; and
- 4) For what office each person was voted; and
- 5) The number of votes cast at each precinct for each person, and for and against the measure; and
- 6) The total number of votes cast for each person, and for and against the measure.

SECTION 9. The City Clerk shall immediately sign and deliver a Certificate of Election to each person elected, administer the Oath of Office prescribed in the Constitution of the State of California to each person elected, and have each subscribe to oath and file it in the Office of the City Clerk. Each person so elected shall then be inducted into the respective office to which they have been elected.

INESCECTION NO.	RESOL	LUTION	NO.	
-----------------	--------------	--------	-----	--

SECTION 10. Compliance with California Environmental Quality Act. The City Council finds that this Resolution is not subject to the California Environmental Quality Act ("CEQA") pursuant to Sections 15060(c)(2) (the activity will not result in a direct or reasonably foreseeable indirect physical change in the environment) and 15060(c)(3) (the activity is not a project as defined in Section 15378) of the State CEQA Guidelines, California Code of Regulations, Title 14, Chapter 3, because it has no potential for resulting in physical change to the environment, directly or indirectly. Further, if the activity is deemed a project this City Council finds that this Resolution is exempt pursuant to Section 15061(b)(3) of the State CEQA Guidelines.

SECTION 11. The City Clerk shall certify to the passage and adoption of this resolution and enter it into the book of original Resolutions.

SECTION 12. Severability. If any section, subsection, subdivision, sentence, or clause or phrase in this Resolution or any part thereof is for any reason held to be unconstitutional, invalid or ineffective by any court of competent jurisdiction, such decision shall not affect the validity or effectiveness of the remaining portions of this Resolution or any part thereof. The City Council hereby declares that it would have adopted each section irrespective of the fact that any one or more subsections, subdivisions, sentences, clauses, or phrases are declared unconstitutional, invalid, or ineffective.

SECTION 13. Effective Date. This Resolution shall become effective immediately.

ADOPTED by the City Council of the City of Santee, California, at a Regular Meeting thereof held this 11th day of December 2024, by the following roll call vote to wit:

AYES:	
NOES:	
ABSENT:	
	APPROVED:
ATTEST:	JOHN W. MINTO, MAYOR
JAMES JEFFRIES, CITY CLERK	

Attachment: Exhibit A



CYNTHIA L. PAES
Registrar of Voters

County Operations Center Campus 5600 Overland Avenue, Suite 100, San Diego, California 92123-1278 SHAWN K. BROM

Assistant Registrar of Voters

Telephone: (858) 565-5800 Toll-free: 1 (800) 696-0136 TTY / TDD: (800) 735-2929 Facsimile: (858) 505-7294 Web Address: <u>www.sdvote.com</u>

December 3, 2024

TO: Andrew Potter

Clerk of the Board of Supervisors

FROM: Cynthia L. Paes

Registrar of Voters

STATEWIDE GENERAL ELECTION NOVEMBER 5, 2024, CERTIFICATION

Enclosed are the certified results for the following election:

Jurisdiction: Statewide General Election

Election Date: November 5, 2024

Please contact my staff at (858) 505-7210 if you have any questions regarding this matter.

Enclosure: Election Results

c: Supervisor Nora Vargas, Chair

Supervisor Terra Lawson-Remer, Vice Chair

Supervisor Joel Anderson

Supervisor Monica Montgomery Steppe

Supervisor Jim Desmond

Ebony N. Shelton, Chief Administrative Officer

Caroline Smith, Assistant Chief Administrative Officer

Brian Albright, Deputy CAO, Finance & General Government Group

County Board of Education

LUEG, Community Groups

Continued:

Incorporated Cities:

Carlsbad Chula Vista

Coronado Del Mar El Cajon Encinitas Escondido

La Mesa Lemon Grove National City Oceanside Poway

Imperial Beach

San Diego San Marcos Santee

Vista

Community College Districts:

Grossmont-Cuyamaca

MiraCosta Palomar San Diego

Southwestern

Unified School Districts:

Bonsall

Borrego Springs

Carlsbad

Coronado

Oceanside Poway

Ramona San Diego

San Marcos

Valley Center-Pauma

Vista Warner

High School Districts:

Escondido Fallbrook Grossmont Julian

San Dieguito Sweetwater Union/Elementary School Districts:

Alpine

Cajon Valley

Cardiff Chula Vista

Del Mar Dehesa

Encinitas Escondido

Fallbrook Lakeside Lemon Grove

National

Rancho Santa Fe San Ysidro

Santee South Bay

Special Districts:
Borrego Water

Canebrake County Water

Fallbrook Community Planning Group

Grossmont Healthcare

Helix Water

Lakeside Fire Protection

Lakeside Water

Morro Hills Community Services North County Fire Protection Olivenhain Municipal Water

Otay Water

Padre Dam Municipal Water

Palomar Health

Pauma Valley Community Services

Rainbow Municipal Water Rancho Santa Fe Fire Protection

South Bay Water

Sweetwater Community Planning Group

Tri-City Healthcare Vallecitos Water

Valley Center Community Planning Group

Vista Fire Protection Vista Irrigation

CERTIFICATION OF COUNTY CLERK/REGISTRAR OF VOTERS OF THE RESULTS OF THE CANVASS OF THE NOVEMBER 5, 2024, GENERAL ELECTION

STATE OF CALIFORNIA	
COUNTY OF San Diego	ss.
I, Cynthia Paes	, County Clerk/Registrar of Voters of County
	that, in pursuance of the provisions of Elections Code ts of the votes cast in the General Election held in said
	and contests that were submitted to the vote of the voters,
	h this certificate is attached is full, true, and correct.
I hereby set my hand and official seal the County of San Diego	nis 3rd day of December, 2024, at the
Laboraties 1	1 - 0
7	mt ca
	y Clerk/Registrar of Voters
	ry of San Diego of California
State	of Camorna
120 110 110	
Cough's T	

November 5, 2024

	Registered	Turnout	UNITED STATES REPRESE	NTATIVE 52N	ID DISTRICT	
	Voters		DEM - JUAN VARGAS		172,217	66.31%
Total Registration and Turnout	1,983,767	1,503,018	REP - JUSTIN LEE		87,501	33.69%
Mail		1,275,304		Total	259,718	
Vote Centers		227,714				
			STATE SENATOR 39TH DIS	TRICT		
PRESIDENT AND VICE PRESIDEN	IT		DEM - AKILAH WEBER		266,830	63.01%
DEM - KAMALA D. HARRIS / TIM V	VALZ 841,372	56.93%	REP - BOB DIVINE		156,616	36.99%
REP - DONALD J. TRUMP / JD VAI	NCE 593,270	40.14%		Total	423,446	
AI - ROBERT F. KENNEDY JR. / NI SHANAHAN	COLE 16,387	1.11%	MEMBER OF THE STATE AS	SSEMBLY 74	TH DISTRICT	
GRN - JILL STEIN / RUDOLPH WA	RE 14,207	0.96%	(SAN DIEGO PORTION ONL		mblemer	
LIB - CHASE OLIVER / MIKE TER M	MAAT 7,487	0.51%	DEM - CHRIS DUNCAN		65,972	54.78%
PF - CLAUDIA DE LA CRUZ / KARI	NA 5,063	0.34%	REP - LAURIE DAVIES		54,457	45.22%
GARCIA				Total	120,429	
Peter Sonski / Lauren Onak	242	0.02%				
Tota	, ,		MEMBER OF THE STATE AS	SSEMBLY 75	TH DISTRICT	
UNITED STATES SENATOR (Full 1	Term)		REP - CARL DEMAIO		121,167	57.02%
DEM - ADAM B. SCHIFF	817,805	56.68%	REP - ANDREW HAYES		91,337	42.98%
REP - STEVE GARVEY	625,129	43.32%		Total	212,504	
Tota	al 1,442,934				,	
UNITED STATES SENATOR (Partia	al/Unavaired Torm)		MEMBER OF THE STATE AS	SSEMBLY 76	TH DISTRICT	
		FC C40/	DEM - DARSHANA PATEL		113,242	54.03%
DEM - ADAM B. SCHIFF	797,127	56.61%	REP - KRISTIE BRUCE-LAN	E	96,358	45.97%
REP - STEVE GARVEY	610,883	43.39%		Total	209,600	
Tota	al 1,408,010					
UNITED STATES REPRESENTATI	VE 48TH DISTRICT		MEMBER OF THE STATE AS	SSEMBLY 77	TH DISTRICT	
(SAN DIEGO PORTION ONLY)	VE 40111 DIOTRIOT		DEM - TASHA BOERNER		154,202	60.43%
REP - DARRELL E. ISSA	142,476	59.09%	REP - JAMES BROWNE		100,954	39.57%
DEM - STEPHEN HOULAHAN	98,637	40.91%		Total	255,156	
Tota	al 241,113					
			MEMBER OF THE STATE AS	SSEMBLY 78	TH DISTRICT	
UNITED STATES REPRESENTATI	VE 49TH DISTRICT		DEM - CHRIS WARD		175,178	100.00%
(SAN DIEGO PORTION ONLY)				Total	175,178	
DEM - MIKE LEVIN	137,469	56.36%				
REP - MATT GUNDERSON	106,438	43.64%	MEMBER OF THE STATE AS	SSEMBLY 79	TH DISTRICT	
Tota	al 243,907		DEM - LASHAE SHARP-COL	LINS	79,215	54.03%
			DEM - COLIN PARENT		67,390	45.97%
UNITED STATES REPRESENTATI	VE 50TH DISTRICT			Total	146,605	
DEM - SCOTT PETERS	231,836	64.27%				
REP - PETER J. BONO	128,859	35.73%	MEMBER OF THE STATE AS	SSEMBLY 80	TH DISTRICT	
Tota	al 360,695		DEM - DAVID A. ALVAREZ		113,768	60.97%
			REP - MICHAEL W. WILLIAM	IS	72,836	39.03%
UNITED STATES REPRESENTATI	VE 51ST DISTRICT			Total	186,604	
DEM - SARA JACOBS	198,835	60.70%				
REP - BILL WELLS	128,749	39.30%	COUNTY BOARD OF EDUCA	ATION 1ST D	ISTRICT	
Tota	al 327,584		GREGG ROBINSON		198,977	100.00%
				Total	198,977	
					,	

November 5, 2024

COUNTY BOARD OF EDUC	ATION 2ND D	DISTRICT		BONSALL UNIFIED SCHOOL		OVERNING	
GUADALUPE GONZÁLEZ		167,698	100.00%	BOARD MEMBER TRUSTEI ERIC ORTEGA	E AREA E	798	54.88%
	Total	167,698		LINDSAY JONES		656	45.12%
				LINDSAT JONES	Total	1,454	45.1270
COUNTY BOARD OF EDUC	ATION 4TH D	ISTRICT			IOlai	1,434	
ERIN EVANS		174,253	68.29%	BORREGO SPRINGS UNIF	IED SCHOOL I	DISTRICT	
SARAH SONG		80,916	31.71%	GOVERNING BOARD MEM			
	Total	255,169		Vote For 3			
				MARTHA DEICHLER		1,084	41.36%
GROSSMONT-CUYAMACA				STEVE DUNN		529	20.18%
DISTRICT GOVERNING BOA AREA 4	AKD MEMBE	K IKUSTEE		STEVE RIEHLE		511	19.50%
ELENA ADAMS		22,448	50.67%	PETER KELLNER		497	18.96%
LEE QUINN		21,851	49.33%		Total	2,621	
	Total	44,299		CARLSBAD UNIFIED SCHO GOVERNING BOARD MEM 2		E AREA NO.	
MIRACOSTA COMMUNITY	COLLEGE DIS	STRICT		ALISON EMERY		4,780	62.80%
GOVERNING BOARD MEME				JEN BELNAP		2,832	37.20%
5				JEN BELINAI	Total	7,612	37.2070
ANN CROSBIE		16,353	66.34%		Total	7,012	
ALEXANDER THOMAS WEL		8,297	33.66%	CARLSBAD UNIFIED SCHO	OI DISTRICT		
	Total	24,650		GOVERNING BOARD MEM 3		E AREA NO.	
PALOMAR COMMUNITY CO				LAURA SIAOSI		4,556	52.89%
GOVERNING BOARD MEME 2	BER IRUSTE	E AREA NO.		EJEHAN TURKER		4,058	47.11%
YVETTE MARIE ACOSTA		22,512	52.68%		Total	8,614	
EDWARD POHLERT		20,221	47.32%				
	Total	42,733		CORONADO UNIFIED SCH GOVERNING BOARD MEM		Г	
DALOMAD COMMUNITY OF	NI FOE DIOT	DIOT		Vote For 2			
PALOMAR COMMUNITY CO GOVERNING BOARD MEME				RENEE CAVANAUGH		4,339	30.97%
4				FITZHUGH "FITZ" LEE		4,137	29.53%
HOLLY M. HAMILTON-BLEA	KLEY	40,092	57.88%	BILL SANDKE		3,096	22.10%
MICHELLE RAINS		19,798	28.58%	SHAWNEE BARTON MERR	IMAN	2,438	17.40%
AMI ADMIRE		9,376	13.54%		Total	14,010	
	Total	69,266		OCEANSIDE UNIFIED SCH GOVERNING BOARD MEM 2			
SAN DIEGO COMMUNITY C MEMBER, BOARD OF TRUS				ELEANOR EVANS		6,178	51.51%
MARIAH JAMESON	JILLO DIOTI	50,032	74.93%	EMILY ORTIZ WICHMANN		5,815	48.49%
ANDREW GOMEZ II		16,740	25.07%		Total	11,993	
ANDREW GOMEZ II	Total	•	23.07 /6			,	
SOUTHWESTERN COMMUI		66,772 GE DISTRICT		OCEANSIDE UNIFIED SCH GOVERNING BOARD MEM 5			
GOVERNING BOARD MEME				MIKE BLESSING		6 254	53.44%
2				ROSIE HIGUERA		6,354 5,536	53.44% 46.56%
KRISTINE "KRIS" GALICIA E	BROWN	17,966	59.48%	NOSIL HIGUERA	Total	5,536	40.00%
ERIKA LOWERY		12,239	40.52%		Total	11,890	
	Total	30,205					

November 5, 2024

POWAY UNIFIED SCHOO BOARD MEMBER TRUST		VERNING		SAN MARCOS UNIFIED SCH GOVERNING BOARD MEMB			
TIM DOUGHERTY		10,063	55.09%	SARAH AHMAD		7,096	58.98%
DEVESH VASHISHTHA		8,205	44.91%	BRITTANY BOWER		4,935	41.02%
	Total	18,268			Total	12,031	
POWAY UNIFIED SCHOO BOARD MEMBER TRUST		VERNING		SAN MARCOS UNIFIED SCH GOVERNING BOARD MEMB			
DAVID CHENG		6,528	38.34%	LENA LAUER MEUM		5,949	58.77%
CRAIG POND		6,386	37.51%	JAIME CHAMBERLIN		4,174	41.23%
CINDY SYTSMA		4,111	24.15%		Total	10,123	
	Total	17,025					
RAMONA UNIFIED SCHO	OOL DISTRICT GO	OVERNING		VISTA UNIFIED SCHOOL DIS BOARD MEMBER TRUSTEE		ERNING	
BOARD MEMBER TRUST	EE AREA NO. 3			MIKE MARKOV		6,728	51.91%
DAWN PERFECT		2,141	60.89%	AMANDA "MANDY" REMMEI	N	6,234	48.09%
STEPHANIE COOTER		1,375	39.11%		Total	12,962	
	Total	3,516					
RAMONA UNIFIED SCHO	OOL DISTRICT GO	OVERNING		VISTA UNIFIED SCHOOL DIS BOARD MEMBER TRUSTEE		ERNING	
BOARD MEMBER TRUST				CIPRIANO VARGAS		3,371	39.06%
DARYN DRUM		2,423	63.53%	FRANK NUNEZ		3,075	35.63%
JOHN RAJCIC		1,391	36.47%	ZULEMA GOMEZ		2,184	25.31%
	Total	3,814			Total	8,630	
SAN DIEGO UNIFIED SCI BOARD OF EDUCATION		MEMBER,		VISTA UNIFIED SCHOOL DI BOARD MEMBER TRUSTEE		ERNING	
SABRINA BAZZO		40,289	50.93%	SUE MARTIN		9,540	60.39%
CRYSTAL TRULL		38,818	49.07%	ANTHONY "TJ" CROSSMAN		6,258	39.61%
	Total	79,107			Total	15,798	
SAN DIEGO UNIFIED SCI BOARD OF EDUCATION		MEMBER,		WARNER UNIFIED SCHOOL BOARD MEMBER	. DISTRICT G	OVERNING	
RICHARD BARRERA		64,671	100.00%	Vote For 3			
	Total	64,671		MELISSA KROGH		603	27.41%
				MELODY SEES		544	24.73%
SAN DIEGO UNIFIED SCI	HOOL DISTRICT	MEMBER,		GENE DOXEY		533	24.23%
BOARD OF EDUCATION		,		DEBORAH CASTEEL		520	23.64%
SHARON D. WHITEHURS	ST-PAYNE	49,166	100.00%		Total	2,200	
	Total	49,166		ESCONDIDO UNION HIGH S GOVERNING BOARD MEMB	CHOOL DIST	RICT	
SAN MARCOS UNIFIED S GOVERNING BOARD ME				3 CHRISTI KNIGHT		7,538	65.36%
HEIDI HERRICK	WDLK INUSTEE	7,047	56.04%	CLAY BROWN		7,536 3,995	34.64%
_		•		CLAT DROWN	Total	•	34.04%
CARLOS ULLOA	T-4-1	5,527	43.96%		Total	11,533	
	Total	12,574					

November 5, 2024

ESCONDIDO UNION HIGH SO GOVERNING BOARD MEMBE				SWEETWATER UNION HIG GOVERNING BOARD MEM			
4				ADRIAN E. ARANCIBIA		21,226	56.72%
RYAN S. WILLIAMS		7,848	64.66%	ANGELICA S. MARTINEZ		16,195	43.28%
DARA CZERWONKA		4,289	35.34%		Total	37,421	
	Total	12,137					
FALLBROOK UNION HIGH SO				SWEETWATER UNION HIG GOVERNING BOARD MEM			
GOVERNING BOARD MEMBE 4	K IKUSTEE	AREA NO.		RODOLFO "RUDY" LOPEZ		19,192	62.68%
OSCAR CARALAMPIO		1,721	60.07%	OLGA ESPINOZA		11,426	37.32%
JOSHUA TILLER		1,144	39.93%		Total	30,618	
	Total	2,865					
	011001 510	•		ALPINE UNION SCHOOL D BOARD MEMBER	DISTRICT GOVE	RNING	
GROSSMONT UNION HIGH S GOVERNING BOARD MEMBE				Vote For 2			
1	IN THOOTEL	AREATO.		ERIKA SIMMONS		5,814	38.34%
CHRIS FITE		13,923	43.30%	TRAVIS LYON		5,355	35.31%
RANDALL DEAR		10,485	32.61%	CEE GOULD		2,313	15.25%
DEBRA HARRINGTON		4,614	14.35%	JOSEPH PERRICONE		1,682	11.09%
AZURE CHRISAWN		3,132	9.74%		Total	15,164	
	Total	32,154		CAJON VALLEY UNION SO	CHOOL DISTRIC	CT	
GROSSMONT UNION HIGH S GOVERNING BOARD MEMBE		TRICT		GOVERNING BOARD MEM 3 (Short Term)	IBER TRUSTEE	AREA NO.	
2				EMILY "LILY" SCHWORM		3,895	59.66%
SCOTT ECKERT		14,768	36.64%	DINA POLUS		2,634	40.34%
JAY STEIGER		13,645	33.85%		Total	6,529	
JIM STIERINGER		7,980	19.80%				
MARSHA J. CHRISTMAN		3,914	9.71%	CAJON VALLEY UNION SO			
	Total	40,307		GOVERNING BOARD MEM 5	IBER TRUSTEE	AREA NO.	
JULIAN UNION HIGH SCHOO GOVERNING BOARD MEMBE				JIM MILLER		6,888	47.02%
Vote For 2				ODAY YOUSIF		4,355	29.73%
BRITNI A MUSHET		986	30.37%	ALEX WELLING		3,407	23.26%
MIKE CHARLONNE		738	22.73%		Total	14,650	
ERIK FLEET		612	18.85%				
CAROL M. FRAUSTO		581	17.89%	CARDIFF SCHOOL DISTRI MEMBER	CT GOVERNIN	G BOARD	
ADRYENN CANTOR		330	10.16%	Vote For 2			
	Total	3,247		RHEA STEWART		2.007	22 600/
SAN DIEGUITO UNION HIGH		•				2,997	33.69%
GOVERNING BOARD MEMBE				RICHARD BROCCHINI		2,958	33.25%
2			-	NANCY ORR	Tatal	2,941	33.06%
JODIE WILLIAMS		10,126	51.22%		Total	8,896	
KELLY FRIIS		9,643	48.78%	CHULA VISTA ELEMENTAI	RY SCHOOL D	STRICT	
	Total	19,769		GOVERNING BOARD MEM		. 2	60.05%
SAN DIEGUITO UNION HIGH	SCHOOL DIS	STRICT		LUCY UGARTE		80,824	69.85%
GOVERNING BOARD MEMBE				SHARMANE ESTOLANO		34,885	30.15%
4					Total	115,709	
MICHAEL ALLMAN		8,990	51.12%				
KEVIN SABELLICO		8,595	48.88%				
	Total	17,585					

November 5, 2024

CHULA VISTA ELEMENTAR GOVERNING BOARD MEM				FALLBROOK UNION ELEM DISTRICT GOVERNING BO			
FRANCISCO TAMAYO		34,227	29.61%	AREA NO. 4 (Short Term)			
KATE BISHOP		27,681	23.94%	MARIA G. MORAN		3,228	50.56%
TANYA WILLIAMS		26,232	22.69%	CONSTANCE FISH		3,156	49.44%
JESUS F. PARTIDA		15,977	13.82%		Total	6,384	
ZENITH KHAN		11,491	9.94%				
	Total	115,608		LAKESIDE UNION SCHOO BOARD MEMBER TRUSTE			
DEL MAR UNION SCHOOL BOARD MEMBER	DISTRICT GO	VERNING		AUTUMN ELLENSON		2,957	75.24%
Vote For 2				TWILA GODLEY		973	24.76%
GEE WAH MOK		10,885	33.88%		Total	3,930	
BILL PORTER		9,445	29.40%				
DANIELLE ROYBAL		6,700	20.85%	NATIONAL SCHOOL DISTE MEMBER	RICT GOVERN	ING BOARD	
HELEN DOYLE		5,101	15.88%	Vote For 2			
	Total	32,131		CINDY LOPEZ		6,400	30.46%
DEL MAR UNION SCHOOL		VERNING		MICHELLE GATES		5,841	27.80%
BOARD MEMBER (Short Te	;1111)	12.805	66.000/	MARIA MIRANDA		4,544	21.63%
ALAN SCOTT KHOLOS	STONE	12,805	66.98%	ROCINA LIZARRAGA		4,223	20.10%
GENEVIEVE OKADA GOLD		6,312	33.02%		Total	21,008	
	Total	19,117		RANCHO SANTA FE SCHO	OOL DISTRICT	•	
ENCINITAS UNION SCHOO	L DISTRICT G	OVERNING		BOARD MEMBER Vote For 3			
BOARD MEMBER				KAREN "KATE" BUTLER		1 511	21.62%
Vote For 2						1,511	
MONICA LEE		19,951	35.22%	KERRY VINCI		1,395	19.96%
MARLON TAYLOR		18,466	32.60%	ANNETTE ROSS		1,230	17.60%
JILLIAN COCAYNE		18,232	32.18%	MARIA LUONI		742	10.62%
	Total	56,649		VICTORIA GAMBLE		737	10.55%
				JANICE LEE HOLOWKA		720	10.30%
ENCINITAS UNION SCHOO BOARD MEMBER (Short Te		GOVERNING		KAREN ESCHRICH		653	9.34%
TOM MORTON	,,,,,	19,053	51.36%		Total	6,988	
AIMEE SPROUL		18,042	48.64%	SAN YSIDRO SCHOOL DIS BOARD MEMBER	STRICT GOVER	RNING	
	Total	37,095		Vote For 2			
				ANTONIO MARTINEZ		6,444	37.95%
ESCONDIDO UNION SCHO	OL DISTRICT	GOVERNING		KENIA PERAZA		3,555	20.94%
BOARD MEMBER TRUSTE	E AREA NO. 3			JOSE MANUEL DIRCIO		2,319	13.66%
MARK OLSON		6,563	53.16%	YVETTE OLEA		1,834	10.80%
JUAN MANUEL VARGAS		5,783	46.84%	MARTIN ARIAS		1,646	9.69%
	Total	12,346		ROSALEAH PALLASIGUE		1,183	6.97%
					Total	16,981	
FALLBROOK UNION ELEM DISTRICT GOVERNING BC AREA NO. 2				SANTEE SCHOOL DISTRIC MEMBER SEAT NO. 4		Ť	
LIEF HANSEN		1,481	69.30%	TRACIE THILL		16,446	59.94%
LESLIE SOMMERS		656	69.30% 30.70%	MONIQUE SILVER		10,992	40.06%
LEGLIE GUIVIIVIERO	Total		30.70%		Total	27,438	
	Total	2,137					

November 5, 2024

SOUTH BAY UNION SCHOOL BOARD MEMBER TRUSTE				CITY OF CHULA VISTA M DISTRICT NO. 4	EMBER, CITY C	OUNCIL	
MANUEL "MANNY" ESPAR		2,448	57.84%	CESAR FERNANDEZ		13,401	60.75%
LIZBETH BECERRA		1,784	42.16%	RUDY RAMIREZ		8,659	39.25%
	Total	4,232			Total	22,060	
MEMBER, BOARD OF SUP	ERVISORS DI	STRICT NO.		CITY OF CORONADO MA	YOR		
1				JOHN DUNCAN		4,124	45.50%
NORA VARGAS		127,708	62.46%	CASEY TANAKA		3,819	42.13%
ALEJANDRO GALICIA		76,761	37.54%	MIKE DONOVAN		1,121	12.37%
	Total	204,469			Total	9,064	1=12171
MEMBER, BOARD OF SUP 2	ERVISORS DI	STRICT NO.		CITY OF CORONADO ME	MBER, CITY CO	UNCIL	
JOEL ANDERSON		155,232	59.81%	Vote For 2			
GINA JACOBS		104,326	40.19%	MARK FLEMING		3,524	22.57%
CITAT OF TOOLDO	Total	259,558	40.1070	AMY STEWARD		3,093	19.81%
	Total	233,330		LAURA WILKINSON SINT	ON	3,013	19.30%
MEMBER, BOARD OF SUP	ERVISORS DI	STRICT NO		MARK WARNER		2,555	16.37%
3	LIVIOONO DI	01111011110.		CHRISTINE MOTT		2,187	14.01%
TERRA LAWSON-REMER		178,781	56.98%	ANDREW GADE		1,240	7.94%
KEVIN L. FAULCONER		134,991	43.02%		Total	15,612	
	Total	313,772		CITY OF DEL MAR MEMB		•	
				Vote For 3			
CITY OF CARLSBAD MEME DISTRICT NO. 2	BER, CITY CO	UNCIL		TRACY MARTINEZ		1,633	39.56%
KEVIN SHIN		8,414	58.14%	JOHN W. SPELICH		1,380	33.43%
TYLER COLLINS		6,057	41.86%	DANIEL QUIRK		1,115	27.01%
TILLIN GOLLING	Total	14,471	41.00%		Total	4,128	
	Total	14,471			NED 0171/ 001 II	1011	
CITY OF CARLSBAD MEME DISTRICT NO. 4	BER, CITY CO	UNCIL		CITY OF EL CAJON MEMI DISTRICT NO. 2	BER, CITY COU	NCIL	
TERESA ACOSTA		9,380	55.53%	MICHELLE METSCHEL		4,636	100.00%
GREG DAY		7,511	44.47%		Total	4,636	
	Total	16,891					
		·		CITY OF EL CAJON MEMI DISTRICT NO. 3	BER, CITY COU	NCIL	
CITY OF CARLSBAD TREA	SURER (Short	Term)		STEVE GOBLE		5,754	66.95%
CHRISTIAN PEACOX		14,877	28.16%	COURTNEY HALL		2,840	33.05%
THOMAS KROUSE, JR.		13,506	25.56%		Total	8,594	
GREGORIO KAHN		12,931	24.47%				
MICHAEL J. WILLIAMS		11,521	21.81%	CITY OF EL CAJON MEMI	BER, CITY COU	NCIL	
	Total	52,835		DISTRICT NO. 4			
				PHIL ORTIZ		4,823	100.00%
CITY OF CHULA VISTA ME DISTRICT NO. 3	MBER, CITY C	COUNCIL			Total	4,823	
MICHAEL INZUNZA		18,508	68.58%	CITY OF ENCINITAS MAY	OR		
LETICIA MUNGUIA		8,478	31.42%	BRUCE EHLERS		18,311	52.39%
	Total	26,986		TONY KRANZ		16,638	47.61%
					Total	34,949	
					iolai	34,343	

November 5, 2024

CITY OF ENCINITAS MEMBER, CI	TY COUNCIL		CITY OF LEMON GROVE N	MAYOR		
DISTRICT NO. 1			ALYSSON SNOW		4,059	39.77%
LUKE SHAFFER	5,329	57.00%	LIANA LEBARON		3,087	30.25%
ALLISON BLACKWELL	4,020	43.00%	RACQUEL VASQUEZ		3,059	29.98%
Tota	al 9,349			Total	10,205	
CITY OF ENCINITAS MEMBER, CI DISTRICT NO. 2	TY COUNCIL		CITY OF LEMON GROVE M	MEMBER, CITY	COUNCIL	
JIM O'HARA	4,109	55.47%	Vote For 2			
DESTINY PRESTON	3,298	44.53%	JESSYKA HEREDIA		4,494	29.13%
Tota	al 7,407		SITIVI "STEVE" FAIAI		4,051	26.26%
			GEORGE GASTIL		3,757	24.35%
CITY OF ESCONDIDO MEMBER, O	CITY COUNCIL		SETH SMITH		3,127	20.27%
DISTRICT NO. 3				Total	15,429	
CHRISTIAN GARCIA	5,594	60.94%	CITY OF NATIONAL CITY I	MEMBER, CITY	COUNCIL	
VERONICA CIGARROA	2,513	27.37%	DISTRICT NO. 2			
CHRISTINE SPENCER	1,073	11.69%	JOSE RODRIGUEZ		2,578	73.32%
Tota	al 9,180		RANDI CASTLE-SALGADO		938	26.68%
				Total	3,516	
CITY OF ESCONDIDO MEMBER, ODISTRICT NO. 4	CITY COUNCIL					
	10 100	68.42%	CITY OF NATIONAL CITY N	MEMBER, CITY	COUNCIL	
JUDY FITZGERALD RODERICK "ROD" HOWELL	10,190 4,704	31.58%	DISTRICT NO. 4			
	•	31.30%	MARCUS BUSH		1,736	43.77%
Tota	al 14,894		VICTOR M. ARREOLA		1,509	38.05%
	- D		DANIEL PEREZ		721	18.18%
CITY OF ESCONDIDO TREASURE				Total	3,966	
DOUGLAS W. SHULTZ	40,680	100.00%				
Tota	al 40,680		CITY OF OCEANSIDE MAY	OR		
	NED OITY OOLING!		ESTHER SANCHEZ		39,100	50.15%
CITY OF IMPERIAL BEACH MEME DISTRICT NO. 2	BER, CITY COUNCIL		RYAN KEIM		38,868	49.85%
JOHN "JACK" FISHER	1,076	42.56%		Total	77,968	
MARTIN "MARTY" MATTES	799	31.61%				
BEN SWEARINGEN	653	25.83%	CITY OF OCEANSIDE MEN DISTRICT NO. 3	MBER, CITY CO	UNCIL	
Tota			JIMMY FIGUEROA		10,250	47.53%
	,,		LAURA BASSETT		8,804	40.82%
CITY OF IMPERIAL BEACH MEME	BER. CITY COUNCIL		TOM DEMOOY		1,679	7.79%
DISTRICT NO. 4			AUSTIN SORENSEN		833	3.86%
MATTHEW LEYBA-GONZALEZ	1,061	68.28%	AUSTIN SORENSEN	Total		3.00 /0
LINDA KAYE	493	31.72%		i Uldi	21,566	
Tota	al 1,554		CITY OF OCEANSIDE MEN DISTRICT NO. 4	MBER, CITY CO	UNCIL	
CITY OF LA MESA MEMBER, CITY	COUNCIL		PETER WEISS		8,995	45.15%
Vote For 2			AMBER KAE NIUATOA		5,810	29.16%
LAUREN CAZARES	12,587	32.22%	OMAR HASHIMI		5,119	25.69%
GENEVIEVE SUZUKI	11,984	30.68%		Total	19,924	
KRISTINE C. ALESSIO	11,238	28.77%			•	
SHAWN TOWNSEND	3,253	8.33%	CITY OF OCEANSIDE CITY	CLERK		
Tota		0.33/0	ZEB NAVARRO		62,004	100.00%
100	ai 35,002			Total	62,004	. 5 5. 5 6 7 6
				ı Jiai	02,004	

November 5, 2024

CITY OF OCEANSIDE TRI	EASURER			CITY OF SAN MARCOS N	MEMBER, CITY C	OUNCIL	
PHYLLIS DOMINGUEZ		24,843	35.32%	DISTRICT NO. 4			
VICTOR ROY		23,849	33.90%	ED MUSGROVE		6,846	64.49%
JACK FERNANDES		21,654	30.78%	NATASHA ZANDER HILM		3,769	35.51%
	Total	70,346			Total	10,615	
CITY OF POWAY MEMBE	R CITY COLING	CII DISTRICT		CITY OF SANTEE MAYOR	₹		
NO. 2	it, cirr coonc	DIE DIGTRICT		JOHN W. MINTO		20,733	77.80%
TONY BLAIN		2,783	37.84%	KELLI L. O'BRIEN		5,917	22.20%
VANESSA SPRINGETT		2,515	34.19%		Total	26,650	
JARED WILSON		2,057	27.97%				
	Total	7,355		CITY OF SANTEE MEMBE DISTRICT NO. 3	ER, CITY COUNC	CIL	
CITY OF POWAY MEMBE	P CITY COLING	CII DISTRICT		LAURA KOVAL		5,317	100.00%
NO. 4	it, cirr coonc	DIE DIGTRICT			Total	5,317	
JENNY C. MAEDA		2,463	50.12%				
CAYLIN FRANK		2,451	49.88%	CITY OF SANTEE MEMBE	ER, CITY COUNC	CIL	
	Total	4,914		DISTRICT NO. 4			
				DUSTIN TROTTER		4,342	62.36%
CITY OF SAN DIEGO MAY	/OR			AUGIE SCALZITTI		2,621	37.64%
TODD GLORIA		317,015	55.35%		Total	6,963	
LARRY TURNER		255,782	44.65%				
	Total	572,797		CITY OF VISTA MEMBER NO. 2	, CITY COUNCIL	DISTRICT	
OLTY OF OAN DIFOO MEN	4DED 0171/00	LINGII		JEFF FOX		6,047	62.35%
CITY OF SAN DIEGO MEN DISTRICT NO. 3	MBER, CITY CO	UNCIL		ANTHONY WHITE		3,651	37.65%
STEPHEN WHITBURN		38,344	57.53%		Total	9,698	
COLEEN CUSACK		28,303	42.47%				
	Total	66,647		CITY OF VISTA MEMBER NO. 3	, CITY COUNCIL	DISTRICT	
				KATIE MELENDEZ		4,323	55.32%
CITY OF SAN DIEGO MEN DISTRICT NO. 9	MBER, CITY CO	UNCIL		DENISSE BARRAGAN		3,492	44.68%
SEAN ELO-RIVERA		28,106	60.71%		Total	7,815	
TERRY HOSKINS		18,189	39.29%				
	Total	46,295		BORREGO WATER DISTI DIRECTORS	RICT MEMBER, E	BOARD OF	
OLTA OF OALL DIEGO CITY	·			Vote For 2			
CITY OF SAN DIEGO CITY	YATTORNEY			MARTHA DEICHLER		738	37.98%
HEATHER FERBERT		282,912	56.83%	TAMMY BAKER		505	25.99%
BRIAN MAIENSCHEIN		214,872	43.17%	DIANE E. JOHNSON		418	21.51%
	Total	497,784		PETER KELLNER		282	14.51%
					Total	1,943	
CITY OF SAN MARCOS M DISTRICT NO. 3	IEMBER, CITY (COUNCIL		CANEBRAKE COUNTY W BOARD OF DIRECTORS	ATER DISTRICT	MEMBER,	
DANIELLE LEBLANG		5,552	57.09%	Vote For 2			
ALAN GERACI		4,173	42.91%	CHRISTOPHER MACDON	IALD	14	43.75%
	Total	9,725		MARSHA CAMPBELL		12	37.50%
				JERALD BUCHEIT		6	18.75%
					Total	32	

November 5, 2024

FALLBROOK COMMUNITY MEMBER, PLANNING GRO		ROUP		NORTH COUNTY FIRE PROMEMBER, BOARD OF DIRE			
Vote For 8				ROSS PIKE		1,559	73.43%
ALDO ALVIDRES		11,590	12.14%	JEANETTE BARRAGAN		564	26.57%
ROSS PIKE		11,305	11.84%		Total	2,123	
THOMAS GERALD HARRIN	NGTON IV	11,146	11.68%				
ROY MOOSA		10,448	10.95%	NORTH COUNTY FIRE PRO	OTECTION DIS	TRICT	
STEPHANI BAXTER		9,922	10.40%	MEMBER, BOARD OF DIRE	ECTORS DIVIS	ION NO. 4	
KATHLEEN "KATHIE" MOR	RIS	9,413	9.86%	JEFF EGKAN		4,801	74.03%
LEE J. DE MEO		9,068	9.50%	JOHN VAN DOORN		1,684	25.97%
JIM LOGE		8,786	9.21%		Total	6,485	
MARK MERVICH		7,946	8.33%				
MARK HOYE		5,818	6.10%	NORTH COUNTY FIRE PROMEMBER, BOARD OF DIRE			
	Total	95,442		MARK BARTHOLOMEW	LCTORS DIVIS	4,684	80.23%
GROSSMONT HEALTHCAF		MEMBER,		SHEILA A. LANCASTER		4,004 1,154	19.77%
BOARD OF DIRECTORS ZO	ONE NO. 3			SHEILA A. LANGASTER	Total	5,838	19.7770
NADIA FARJOOD		23,515	55.69%		Total	5,636	
BRENDA MILLER		18,711	44.31%	OLIVENHAIN MUNICIPAL V	MATED DISTRI	СТ	
	Total	42,226		MEMBER, BOARD OF DIRE			
				SCOTT MALONI		4,481	58.31%
HELIX WATER DISTRICT N		RD OF		ERIC K. ARMSTRONG		1,752	22.80%
DIRECTORS DIVISION NO. MARK A. GRACYK	. 3	40.404	CE 050/	GREG BARTH		865	11.26%
		12,434	65.25%	ERIC T. ANDERSON		587	7.64%
JEANETTE ERICKSON	Tatal	6,622	34.75%		Total	7,685	
	Total	19,056				•	
		.,					
LAKESIDE FIRE PROTECT		,		OLIVENHAIN MUNICIPAL V MEMBER, BOARD OF DIRE			
BOARD OF DIRECTORS D		MEMBER,	92 920/				54.48%
BOARD OF DIRECTORS D		MEMBER, 5,217	83.82%	MEMBER, BOARD OF DIRE		ION NO. 5	54.48% 45.52%
BOARD OF DIRECTORS D	IVISION NO. 3	5,217 1,007	83.82% 16.18%	MEMBER, BOARD OF DIRE		3,968	
BOARD OF DIRECTORS D		MEMBER, 5,217		MEMBER, BOARD OF DIRE	ECTORS DIVIS	3,968 3,315	
BOARD OF DIRECTORS DI JAMES BINGHAM SANDRA DEAKINS LAKESIDE WATER DISTRIC	Total CT MEMBER, E	5,217 1,007 6,224		MEMBER, BOARD OF DIRE NEAL MEYERS CHRIS CIEPLEY OTAY WATER DISTRICT M DIRECTORS DIVISION NO	Total IEMBER, BOAR	3,968 3,315 7,283	
JAMES BINGHAM SANDRA DEAKINS LAKESIDE WATER DISTRICTURECTORS DIVISION NO.	Total CT MEMBER, E	5,217 1,007 6,224 BOARD OF	16.18%	MEMBER, BOARD OF DIRE NEAL MEYERS CHRIS CIEPLEY OTAY WATER DISTRICT M	Total IEMBER, BOAR	3,968 3,315 7,283	
JAMES BINGHAM SANDRA DEAKINS LAKESIDE WATER DISTRIC DIRECTORS DIVISION NO. STEVE ROBAK	Total CT MEMBER, E	5,217 1,007 6,224 BOARD OF	16.18% 67.98%	MEMBER, BOARD OF DIRE NEAL MEYERS CHRIS CIEPLEY OTAY WATER DISTRICT M DIRECTORS DIVISION NO	Total IEMBER, BOAR	3,968 3,315 7,283	45.52%
JAMES BINGHAM SANDRA DEAKINS LAKESIDE WATER DISTRICTURECTORS DIVISION NO.	Total CT MEMBER, E . 4	5,217 1,007 6,224 BOARD OF 1,609 758	16.18%	MEMBER, BOARD OF DIRE NEAL MEYERS CHRIS CIEPLEY OTAY WATER DISTRICT M DIRECTORS DIVISION NO DELFINA GONZALEZ	Total IEMBER, BOAR	3,968 3,315 7,283 2D OF	45.52% 58.08%
JAMES BINGHAM SANDRA DEAKINS LAKESIDE WATER DISTRIC DIRECTORS DIVISION NO. STEVE ROBAK	Total CT MEMBER, E	5,217 1,007 6,224 BOARD OF	16.18% 67.98%	MEMBER, BOARD OF DIRE NEAL MEYERS CHRIS CIEPLEY OTAY WATER DISTRICT M DIRECTORS DIVISION NO DELFINA GONZALEZ	Total IEMBER, BOAR . 2	3,968 3,315 7,283 RD OF 9,537 6,883	45.52% 58.08%
BOARD OF DIRECTORS DO JAMES BINGHAM SANDRA DEAKINS LAKESIDE WATER DISTRIC DIRECTORS DIVISION NO. STEVE ROBAK JEANNE SWARINGEN MORRO HILLS COMMUNIT	Total CT MEMBER, E . 4 Total Ty SERVICES E	5,217 1,007 6,224 BOARD OF 1,609 758 2,367	16.18% 67.98%	MEMBER, BOARD OF DIRE NEAL MEYERS CHRIS CIEPLEY OTAY WATER DISTRICT M DIRECTORS DIVISION NO DELFINA GONZALEZ	Total IEMBER, BOAR . 2 Total IEMBER, BOAR	3,968 3,315 7,283 RD OF 9,537 6,883 16,420	45.52% 58.08%
JAMES BINGHAM SANDRA DEAKINS LAKESIDE WATER DISTRICE DIRECTORS DIVISION NO. STEVE ROBAK JEANNE SWARINGEN MORRO HILLS COMMUNIT MEMBER, BOARD OF DIRE	Total CT MEMBER, E . 4 Total Ty SERVICES E	5,217 1,007 6,224 BOARD OF 1,609 758 2,367	16.18% 67.98%	MEMBER, BOARD OF DIRE NEAL MEYERS CHRIS CIEPLEY OTAY WATER DISTRICT M DIRECTORS DIVISION NO DELFINA GONZALEZ RYAN KEYES OTAY WATER DISTRICT M	Total IEMBER, BOAR . 2 Total IEMBER, BOAR	3,968 3,315 7,283 RD OF 9,537 6,883 16,420	45.52% 58.08%
JAMES BINGHAM SANDRA DEAKINS LAKESIDE WATER DISTRICT DIRECTORS DIVISION NO. STEVE ROBAK JEANNE SWARINGEN MORRO HILLS COMMUNIT MEMBER, BOARD OF DIRECTORS 1	Total CT MEMBER, E . 4 Total Ty SERVICES E	5,217 1,007 6,224 BOARD OF 1,609 758 2,367	16.18% 67.98% 32.02%	MEMBER, BOARD OF DIRE NEAL MEYERS CHRIS CIEPLEY OTAY WATER DISTRICT M DIRECTORS DIVISION NO DELFINA GONZALEZ RYAN KEYES OTAY WATER DISTRICT M DIRECTORS DIVISION NO	Total IEMBER, BOAR . 2 Total IEMBER, BOAR	3,968 3,315 7,283 2D OF 9,537 6,883 16,420	45.52% 58.08% 41.92%
JAMES BINGHAM SANDRA DEAKINS LAKESIDE WATER DISTRICT DIRECTORS DIVISION NO. STEVE ROBAK JEANNE SWARINGEN MORRO HILLS COMMUNIT MEMBER, BOARD OF DIRECTORS Vote For 3 JEFF WALKER	Total CT MEMBER, E. 4 Total Ty SERVICES E	5,217 1,007 6,224 BOARD OF 1,609 758 2,367 DISTRICT	16.18% 67.98% 32.02% 28.80%	MEMBER, BOARD OF DIRE NEAL MEYERS CHRIS CIEPLEY OTAY WATER DISTRICT M DIRECTORS DIVISION NO DELFINA GONZALEZ RYAN KEYES OTAY WATER DISTRICT M DIRECTORS DIVISION NO MARK ROBAK	Total IEMBER, BOAR . 2 Total IEMBER, BOAR	9,537 6,883 16,420 12,161	58.08% 41.92% 58.36%
JAMES BINGHAM SANDRA DEAKINS LAKESIDE WATER DISTRICT DIRECTORS DIVISION NO. STEVE ROBAK JEANNE SWARINGEN MORRO HILLS COMMUNIT MEMBER, BOARD OF DIRECT STATEMENT STAT	Total CT MEMBER, E. 4 Total Ty SERVICES E	5,217 1,007 6,224 BOARD OF 1,609 758 2,367 DISTRICT	16.18% 67.98% 32.02% 28.80% 22.62%	MEMBER, BOARD OF DIRE NEAL MEYERS CHRIS CIEPLEY OTAY WATER DISTRICT M DIRECTORS DIVISION NO DELFINA GONZALEZ RYAN KEYES OTAY WATER DISTRICT M DIRECTORS DIVISION NO MARK ROBAK	Total Total Total Total Total Total Total Total	9,537 6,883 16,420 2D OF	58.08% 41.92% 58.36%
JAMES BINGHAM SANDRA DEAKINS LAKESIDE WATER DISTRICE DIRECTORS DIVISION NO. STEVE ROBAK JEANNE SWARINGEN MORRO HILLS COMMUNIT MEMBER, BOARD OF DIRECTORS Vote For 3 JEFF WALKER THOMAS HARRINGTON III JEANINE ROSKOS	Total CT MEMBER, E. 4 Total Ty SERVICES E	5,217 1,007 6,224 BOARD OF 1,609 758 2,367 DISTRICT	16.18% 67.98% 32.02% 28.80% 22.62% 18.55%	MEMBER, BOARD OF DIRE NEAL MEYERS CHRIS CIEPLEY OTAY WATER DISTRICT M DIRECTORS DIVISION NO DELFINA GONZALEZ RYAN KEYES OTAY WATER DISTRICT M DIRECTORS DIVISION NO MARK ROBAK GREGORY J MARTINEZ	Total Total Total Total Total Total Total Total VATER DISTRIC	9,537 6,883 16,420 20,837	58.08% 41.92% 58.36%
JAMES BINGHAM SANDRA DEAKINS LAKESIDE WATER DISTRICT DIRECTORS DIVISION NO. STEVE ROBAK JEANNE SWARINGEN MORRO HILLS COMMUNIT MEMBER, BOARD OF DIRECTORS OF THE STEP WALKER THOMAS HARRINGTON III JEANINE ROSKOS BILL WEBER	Total CT MEMBER, E. 4 Total Ty SERVICES E	5,217 1,007 6,224 BOARD OF 1,609 758 2,367 DISTRICT	16.18% 67.98% 32.02% 28.80% 22.62% 18.55% 15.38%	MEMBER, BOARD OF DIRE NEAL MEYERS CHRIS CIEPLEY OTAY WATER DISTRICT M DIRECTORS DIVISION NO DELFINA GONZALEZ RYAN KEYES OTAY WATER DISTRICT M DIRECTORS DIVISION NO MARK ROBAK GREGORY J MARTINEZ PADRE DAM MUNICIPAL M MEMBER, BOARD OF DIRE	Total Total Total Total Total Total Total Total VATER DISTRIC	9,537 6,883 16,420 20,837 CT 100N NO. 2	58.08% 41.92% 58.36% 41.64%
JAMES BINGHAM SANDRA DEAKINS LAKESIDE WATER DISTRICE DIRECTORS DIVISION NO. STEVE ROBAK JEANNE SWARINGEN MORRO HILLS COMMUNIT MEMBER, BOARD OF DIRECTORS Vote For 3 JEFF WALKER THOMAS HARRINGTON III JEANINE ROSKOS	Total CT MEMBER, E. 4 Total Ty SERVICES DECTORS	5,217 1,007 6,224 BOARD OF 1,609 758 2,367 DISTRICT 354 278 228 189 180	16.18% 67.98% 32.02% 28.80% 22.62% 18.55%	MEMBER, BOARD OF DIRE NEAL MEYERS CHRIS CIEPLEY OTAY WATER DISTRICT M DIRECTORS DIVISION NO DELFINA GONZALEZ RYAN KEYES OTAY WATER DISTRICT M DIRECTORS DIVISION NO MARK ROBAK GREGORY J MARTINEZ PADRE DAM MUNICIPAL M MEMBER, BOARD OF DIRE SUZANNE TILL	Total IEMBER, BOAR . 2 Total IEMBER, BOAR . 5 Total VATER DISTRICECTORS DIVIS	9,537 6,883 16,420 2D OF 12,161 8,676 20,837 CT ION NO. 2 6,447	58.08% 41.92% 58.36% 41.64%
JAMES BINGHAM SANDRA DEAKINS LAKESIDE WATER DISTRICT DIRECTORS DIVISION NO. STEVE ROBAK JEANNE SWARINGEN MORRO HILLS COMMUNIT MEMBER, BOARD OF DIRECTORS OF THE STEP WALKER THOMAS HARRINGTON III JEANINE ROSKOS BILL WEBER	Total CT MEMBER, E. 4 Total Ty SERVICES E	5,217 1,007 6,224 BOARD OF 1,609 758 2,367 DISTRICT	16.18% 67.98% 32.02% 28.80% 22.62% 18.55% 15.38%	MEMBER, BOARD OF DIRE NEAL MEYERS CHRIS CIEPLEY OTAY WATER DISTRICT M DIRECTORS DIVISION NO DELFINA GONZALEZ RYAN KEYES OTAY WATER DISTRICT M DIRECTORS DIVISION NO MARK ROBAK GREGORY J MARTINEZ PADRE DAM MUNICIPAL M MEMBER, BOARD OF DIRE	Total IEMBER, BOAR . 2 Total IEMBER, BOAR . 5 Total VATER DISTRICECTORS DIVIS	9,537 6,883 16,420 20,837 CT 100N NO. 2	58.08% 41.92% 58.36% 41.64%

November 5, 2024

DUVILLED I.3		1ON NO. 4 5,708	55.75%	DIRECTORS DIVISION NO ELIZABETH COX		5,105	52.95%
KIM HALES IVAN ANDUJAR		4,530	44.25%	JOSIE CALDERON - SCOT		4,537	47.05%
IVAN ANDUJAR	Tatal	•	44.25%	JOSIE CALDERON - SCOT		•	47.05%
	Total	10,238			Total	9,642	
PALOMAR HEALTH MEN DIRECTORS DIVISION N		=		SWEETWATER COMMUNI MEMBER, PLANNING GRO		GROUP	
ABBI L. JAHAASKI		10,051	65.31%	Vote For 8			
LAURA BARRY		5,339	34.69%	PATTY O'MARA		3,367	15.27%
	Total	15,390		JUDITH A. TIEBER		2,607	11.82%
				MICHAEL GARROD		2,487	11.28%
PALOMAR HEALTH MEN		=		FELIX M. FELIX 2,433			11.03%
DIRECTORS DIVISION N	NO. 6			ELIZABETH LEE STONEHO	OUSE	2,359	10.70%
JEFF GRIFFITH		17,683	61.65%	PENNI WILSON-NEELY		2,308	10.46%
JOE MUGA		9,524	33.20%	MARK KUKUCHEK		2,288	10.37%
GAURAV DHIMAN		1,477	5.15%	UWE WERNER		2,178	9.88%
	Total	28,684		STEPHEN STONEHOUSE		2,028	9.20%
					Total	22,055	
PAUMA VALLEY COMMUMEMBER, BOARD OF DI				TRI-CITY HEALTHCARE D OF DIRECTORS ZONE NO		ER, BOARD	
Vote For 2				ADELA IRMA SANCHEZ		16,538	65.77%
LOLO LEVY		271	43.57%	ALLEN L NEWSOME		8,609	34.23%
MICHAEL ESPARZA		202	32.48%		Total	25,147	
BILL COLLIER		149	23.95%				
	Total	622		TRI-CITY HEALTHCARE D OF DIRECTORS ZONE NO		ER, BOARD	
RAINBOW MUNICIPAL V BOARD OF DIRECTORS		MEMBER,		SHEILA BROWN		15,263	62.12%
LISA HOFFMAN		1,136	52.40%	AARON J. BYZAK		9,307	37.88%
JULIE JOHNSON		1,032	47.60%		Total	24,570	
COLIE COLLICOIT	Total	2,168	11.0070				
			TRI-CITY HEALTHCARE DISTRICT MEMBER, BOARD OF DIRECTORS ZONE NO. 7				
DAINIDOWANI NIIOIDAL W		·				ER, BOARD	
RAINBOW MUNICIPAL V BOARD OF DIRECTORS	VATER DISTRICT	MEMBER,				16,840	62.63%
RAINBOW MUNICIPAL V BOARD OF DIRECTORS GREG IRVINE	VATER DISTRICT	MEMBER, (Short Term)	57.24%	OF DIRECTORS ZONE NO			62.63% 37.37%
BOARD OF DIRECTORS GREG IRVINE	VATER DISTRICT	MEMBER, (Short Term)		OF DIRECTORS ZONE NO NINA CHAYA		16,840	
BOARD OF DIRECTORS	VATER DISTRICT 5 DIVISION NO. 3 (MEMBER, (Short Term) 1,585 1,184	57.24% 42.76%	OF DIRECTORS ZONE NO NINA CHAYA). 7	16,840 10,046	
BOARD OF DIRECTORS GREG IRVINE CARI DALE	VATER DISTRICT S DIVISION NO. 3 (Total	MEMBER, (Short Term) 1,585 1,184 2,769		OF DIRECTORS ZONE NO NINA CHAYA	. 7 Total FRICT MEMBER	16,840 10,046 26,886	
BOARD OF DIRECTORS GREG IRVINE CARI DALE RANCHO SANTA FE FIR	VATER DISTRICT S DIVISION NO. 3 (Total	MEMBER, (Short Term) 1,585 1,184 2,769		OF DIRECTORS ZONE NO NINA CHAYA VALERIE MITCHELL VALLECITOS WATER DIS	Total TRICT MEMBER NO. 4	16,840 10,046 26,886	
BOARD OF DIRECTORS GREG IRVINE CARI DALE RANCHO SANTA FE FIR MEMBER, BOARD OF DI	VATER DISTRICT S DIVISION NO. 3 (Total	MEMBER, (Short Term) 1,585 1,184 2,769		OF DIRECTORS ZONE NO NINA CHAYA VALERIE MITCHELL VALLECITOS WATER DIS' OF DIRECTORS DIVISION	Total TRICT MEMBER NO. 4	16,840 10,046 26,886 S, BOARD	37.37%
BOARD OF DIRECTORS GREG IRVINE CARI DALE RANCHO SANTA FE FIR MEMBER, BOARD OF DI Vote For 3	VATER DISTRICT S DIVISION NO. 3 (Total	MEMBER, (Short Term) 1,585 1,184 2,769 DISTRICT	42.76%	OF DIRECTORS ZONE NO NINA CHAYA VALERIE MITCHELL VALLECITOS WATER DISTORMORE OF DIRECTORS DIVISION JENNIFER KERSCHBAUM	Total TRICT MEMBER NO. 4	16,840 10,046 26,886 2, BOARD	37.37% 58.53%
BOARD OF DIRECTORS GREG IRVINE CARI DALE RANCHO SANTA FE FIR MEMBER, BOARD OF DI Vote For 3 NANCY C. HILLGREN	VATER DISTRICT S DIVISION NO. 3 (Total	MEMBER, (Short Term) 1,585 1,184 2,769 DISTRICT 8,089	42.76% 21.23%	OF DIRECTORS ZONE NO NINA CHAYA VALERIE MITCHELL VALLECITOS WATER DISTORMORE OF DIRECTORS DIVISION JENNIFER KERSCHBAUM	Total TRICT MEMBER NO. 4	16,840 10,046 26,886 2, BOARD 6,354 4,502	37.37% 58.53%
BOARD OF DIRECTORS GREG IRVINE CARI DALE RANCHO SANTA FE FIR MEMBER, BOARD OF DI Vote For 3 NANCY C. HILLGREN JAMES H. ASHCRAFT	VATER DISTRICT S DIVISION NO. 3 (Total	MEMBER, (Short Term) 1,585 1,184 2,769 DISTRICT 8,089 6,826	21.23% 17.91%	OF DIRECTORS ZONE NO NINA CHAYA VALERIE MITCHELL VALLECITOS WATER DISTOF DIRECTORS DIVISION JENNIFER KERSCHBAUM ERIK A. GROSET VALLECITOS WATER DIST	Total TRICT MEMBER NO. 4 Total TRICT MEMBER	16,840 10,046 26,886 2, BOARD 6,354 4,502 10,856	37.37% 58.53%
BOARD OF DIRECTORS GREG IRVINE CARI DALE RANCHO SANTA FE FIR MEMBER, BOARD OF DI Vote For 3 NANCY C. HILLGREN JAMES H. ASHCRAFT KEVIN BARNARD	VATER DISTRICT S DIVISION NO. 3 (Total	MEMBER, (Short Term) 1,585 1,184 2,769 DISTRICT 8,089 6,826 6,617	21.23% 17.91% 17.36%	OF DIRECTORS ZONE NO NINA CHAYA VALERIE MITCHELL VALLECITOS WATER DISTOF DIRECTORS DIVISION JENNIFER KERSCHBAUM ERIK A. GROSET VALLECITOS WATER DISTOF DIRECTORS DIVISION	Total TRICT MEMBER NO. 4 Total TRICT MEMBER NO. 5	16,840 10,046 26,886 2, BOARD 6,354 4,502 10,856	37.37% 58.53% 41.47%
BOARD OF DIRECTORS GREG IRVINE CARI DALE RANCHO SANTA FE FIR MEMBER, BOARD OF DI Vote For 3 NANCY C. HILLGREN JAMES H. ASHCRAFT KEVIN BARNARD ANDREW KRYNEN	VATER DISTRICT S DIVISION NO. 3 (Total	MEMBER, (Short Term) 1,585 1,184 2,769 DISTRICT 8,089 6,826 6,617 5,538	21.23% 17.91% 17.36% 14.53%	OF DIRECTORS ZONE NO NINA CHAYA VALERIE MITCHELL VALLECITOS WATER DIS' OF DIRECTORS DIVISION JENNIFER KERSCHBAUM ERIK A. GROSET VALLECITOS WATER DIS' OF DIRECTORS DIVISION TIFFANY BOYD-HODGSOI	Total Total Total Total TRICT MEMBER NO. 4 Total FRICT MEMBER NO. 5	16,840 10,046 26,886 2, BOARD 6,354 4,502 10,856 2, BOARD	58.53% 41.47% 61.19%
BOARD OF DIRECTORS GREG IRVINE CARI DALE RANCHO SANTA FE FIR MEMBER, BOARD OF DI Vote For 3 NANCY C. HILLGREN JAMES H. ASHCRAFT KEVIN BARNARD	VATER DISTRICT S DIVISION NO. 3 (Total	MEMBER, (Short Term) 1,585 1,184 2,769 DISTRICT 8,089 6,826 6,617	21.23% 17.91% 17.36%	OF DIRECTORS ZONE NO NINA CHAYA VALERIE MITCHELL VALLECITOS WATER DISTOF DIRECTORS DIVISION JENNIFER KERSCHBAUM ERIK A. GROSET VALLECITOS WATER DISTOF DIRECTORS DIVISION	Total Total Total Total TRICT MEMBER NO. 4 Total FRICT MEMBER NO. 5	16,840 10,046 26,886 2, BOARD 6,354 4,502 10,856	37.37% 58.53% 41.47%

November 5, 2024

Official Results (San Diego Portion Only)

VALLEY CENTER COMMUN MEMBER, PLANNING GROU		NG GROUP		PREVENTION AND	RINKING WATER, WIL CLIMATE RISK BON		
Vote For 8				Required to pass			
DELORES CHAVEZ HARME	S	5,495	11.35%	YES		811,585	57.27%
DORI RATTRAY		4,639	9.58%	NO		605,458	42.73%
KAREN A. LIEBER		4,514	9.32%		Total	1,417,043	
BOB LITTLEJOHN		4,494	9.28%				
S. MICHELLE BOTHOF		4,430	9.15%		ABLE HOUSING AND E BONDS - 55% Regu		
MARY HOPE L. HODSON		4,268	8.81%	NO	L BONDS - 55 % Requ	•	57.58%
CHRISTOPHER "CHRIS" BA	RBER	4,025	8.31%	YES		806,241 594,029	42.42%
TOM J. STINSON		4,012	8.29%	TEO	Total	•	42.4270
LISA ADAMS		3,568	7.37%		iotai	1,400,270	
RANDY LIUAG		3,266	6.75%	DDOD C FLIMINA	TEC INIVOLUNITADY C	YED VITUDE	
PATRICK MALLOY		2,955	6.10%		TES INVOLUNTARY S ED PERSONS - Major		
ANDREW NOLL		2,752	5.68%	pass		,	
	Total	48,418		NO		756,244	54.64%
VISTA FIRE PROTECTION D		•		YES		627,728	45.36%
BOARD OF DIRECTORS DIV		= ,			Total	1,383,972	
ROB FOUGNER		1,496	75.98%				
RICHARD TILCH		473	24.02%	PROP 32 - RAISES	MINIMUM WAGE - M	ajority-	
	Total	1,969		Required to pass			
				NO		761,603	53.51%
VISTA IRRIGATION DISTRIC	CT MEMBER	, BOARD OF		YES		661,731	46.49%
DIRECTORS DIVISION NO.	2				Total	1,423,334	
BYRON L. OLSON		4,856	70.86%				
KAREN M. WILCOX		1,997	29.14%		DS LOCAL AUTHORIT		
	Total	6,853		RENT CONTROL -	Majority-Required to p		
				NO		835,944	59.98%
VISTA IRRIGATION DISTRIC		, BOARD OF		YES	Total	557,730 1,393,674	40.02%
JO MACKENZIE		5,983	65.98%				
BILL HARD		3,085	34.02%	PROP 34 - RESTRI	CTS SPENDING OF		
	Total	9,068		PRESCRIPTION DRUG REVENUES BY CERTAIN HEALTH CARE PROVIDERS - Majority-Required to pass			
PROP 2 - PUBLIC SCHOOL	AND COMM	UNITY		YES		736.187	55.00%
COLLEGE FACILITIES BONI	DS - Majority	-Required to		NO		602,270	45.00%
pass				110	Total	1,338,457	40.0070
YES		783,150	55.63%		Total	1,550,457	
NO		624,625	44.37%	DDOD 25 DEDMA	NENT FUNDING FOR	MEDI CAI	
	Total	1,407,775		HEALTH CARE SE	RVICES - Majority-Red	quired to pass	
PROP 3 - RIGHT TO MARRI	AGE CONST	TITUTIONAL		YES		908,009	65.77%
AMENDMENT - Majority-Req				NO		472,535	34.23%
YES		929,477	65.57%		Total	1,380,544	
NO		488,011	34.43%				
	Total	1,417,488			S FELONY CHARGES ENCES FOR CERTAI pass		
				YES		912,939	65.27%
				NO		485,821	34.73%
				=		,	270

1,398,760

Total

November 5, 2024

COUNTY OF SAN DIEG Required to pass	O - MEASURE G	- Majority-		CITY OF LA MES/ pass	A - MEASURE L - Majorit	y-Required to	
NO		701,639	50.46%	YES		23,073	81.37%
YES		688,922	49.54%	NO		5,284	18.63%
	Total	1,390,561			Total	28,357	
CITY OF CARLSBAD - N to pass	MEASURE B - Maj	ority-Required		CITY OF LEMON Required to pass	GROVE - MEASURE T -	Majority-	
YES		32,759	53.06%	YES		7,503	71.59%
NO		28,981	46.94%	NO		2,977	28.41%
	Total	61,740			Total	10,480	
CITY OF CHULA VISTA Required to pass	MEASURE P - N	Лаjority-		CITY OF NATION. Required to pass	AL CITY - MEASURE R -	Majority-	
YES		81,009	73.40%	NO		10,145	66.15%
NO		29,361	26.60%	YES		5,192	33.85%
	Total	110,370			Total	15,337	
CITY OF DEL MAR - ME to pass	EASURE M - Majo	rity-Required		CITY OF OCEANS Required to pass	SIDE - MEASURE X - Ma	jority-	
YES		1,866	71.52%	YES		55,360	69.67%
NO		743	28.48%	NO		24,104	30.33%
	Total	2,609			Total	79,464	
		·		CITY OF POWAY pass	Total - MEASURE H - Majority		
CITY OF DEL MAR - ME pass		·	66.24%				68.66%
CITY OF DEL MAR - ME pass YES		ity-Required to	66.24% 33.76%	pass		-Required to	
CITY OF DEL MAR - ME		ity-Required to		pass NO		-Required to	
CITY OF DEL MAR - ME pass YES NO CITY OF EL CAJON - M	EASURE A - Major	1,652 842 2,494		pass NO YES	- MEASURE H - Majority	17,880 8,163 26,043	
CITY OF DEL MAR - ME pass YES NO CITY OF EL CAJON - M to pass	EASURE A - Major	1,652 842 2,494		pass NO YES CITY OF SAN DIE	- MEASURE H - Majority Total	17,880 8,163 26,043	31.34%
CITY OF DEL MAR - ME pass YES NO CITY OF EL CAJON - M to pass	EASURE A - Major	1,652 842 2,494 rity-Required	33.76%	pass NO YES CITY OF SAN DIE Required to pass	- MEASURE H - Majority Total	-Required to 17,880 8,163 26,043 ority-	31.34% 67.47%
CITY OF DEL MAR - ME pass YES NO CITY OF EL CAJON - M to pass	EASURE A - Major	1,652 842 2,494 rity-Required	33.76% 67.97%	pass NO YES CITY OF SAN DIE Required to pass YES	- MEASURE H - Majority Total	-Required to 17,880 8,163 26,043 ority- 264,086	31.34% 67.47%
CITY OF DEL MAR - ME pass YES NO CITY OF EL CAJON - M to pass YES NO CITY OF ENCINITAS - N	Total Total Total Total	1,652 842 2,494 rity-Required 22,631 10,663 33,294	33.76% 67.97%	pass NO YES CITY OF SAN DIE Required to pass YES NO	- MEASURE H - Majority Total GO - MEASURE C - Maj	-Required to 17,880 8,163 26,043 ority- 264,086 127,314 391,400	31.34% 67.47%
CITY OF DEL MAR - ME pass YES NO CITY OF EL CAJON - M to pass YES NO CITY OF ENCINITAS - N to pass	Total Total Total Total	1,652 842 2,494 rity-Required 22,631 10,663 33,294	33.76% 67.97%	pass NO YES CITY OF SAN DIE Required to pass YES NO CITY OF SAN DIE	- MEASURE H - Majority Total GO - MEASURE C - Maj Total	-Required to 17,880 8,163 26,043 ority- 264,086 127,314 391,400	31.34% 67.47% 32.53%
CITY OF DEL MAR - ME pass YES NO CITY OF EL CAJON - M to pass YES NO CITY OF ENCINITAS - M to pass	Total Total Total Total	1,652 842 2,494 rity-Required 22,631 10,663 33,294 ority-Required	33.76% 67.97% 32.03%	pass NO YES CITY OF SAN DIE Required to pass YES NO CITY OF SAN DIE Required to pass	- MEASURE H - Majority Total GO - MEASURE C - Maj Total	-Required to 17,880 8,163 26,043 ority- 264,086 127,314 391,400 ority-	31.34% 67.47% 32.53% 72.32%
CITY OF DEL MAR - ME pass YES NO CITY OF EL CAJON - M to pass YES NO CITY OF ENCINITAS - N to pass	Total Total Total Total	1,652 842 2,494 rity-Required 22,631 10,663 33,294 ority-Required	33.76% 67.97% 32.03% 51.91%	pass NO YES CITY OF SAN DIE Required to pass YES NO CITY OF SAN DIE Required to pass YES	- MEASURE H - Majority Total GO - MEASURE C - Maj Total	-Required to 17,880 8,163 26,043 ority- 264,086 127,314 391,400 ority- 375,039	31.34% 67.47% 32.53% 72.32%
CITY OF DEL MAR - ME pass YES NO CITY OF EL CAJON - M to pass YES NO CITY OF ENCINITAS - N to pass NO YES CITY OF ESCONDIDO -	Total Total Total MEASURE K - Major	1,652 842 2,494 rity-Required 22,631 10,663 33,294 ority-Required 18,884 17,492 36,376	33.76% 67.97% 32.03% 51.91%	pass NO YES CITY OF SAN DIE Required to pass YES NO CITY OF SAN DIE Required to pass YES NO	- MEASURE H - Majority Total GO - MEASURE C - Maj Total GO - MEASURE D - Maj	-Required to 17,880 8,163 26,043 ority- 264,086 127,314 391,400 ority- 375,039 143,549 518,588	68.66% 31.34% 67.47% 32.53% 72.32% 27.68%
CITY OF DEL MAR - ME pass YES NO CITY OF EL CAJON - M to pass YES NO CITY OF ENCINITAS - M to pass NO YES CITY OF ESCONDIDO - Required to pass	Total Total Total MEASURE K - Major	1,652 842 2,494 rity-Required 22,631 10,663 33,294 ority-Required 18,884 17,492 36,376	33.76% 67.97% 32.03% 51.91%	pass NO YES CITY OF SAN DIE Required to pass YES NO CITY OF SAN DIE Required to pass YES NO CITY OF SAN DIE Required to pass	- MEASURE H - Majority Total GO - MEASURE C - Maj Total GO - MEASURE D - Maj	-Required to 17,880 8,163 26,043 ority- 264,086 127,314 391,400 ority- 375,039 143,549 518,588	31.34% 67.47% 32.53% 72.32%
CITY OF DEL MAR - ME pass YES	Total Total Total MEASURE K - Major Total	1,652 842 2,494 rity-Required 22,631 10,663 33,294 ority-Required 18,884 17,492 36,376	33.76% 67.97% 32.03% 51.91% 48.09%	pass NO YES CITY OF SAN DIE Required to pass YES NO CITY OF SAN DIE Required to pass YES NO CITY OF SAN DIE Required to pass YES NO	- MEASURE H - Majority Total GO - MEASURE C - Maj Total GO - MEASURE D - Maj	-Required to 17,880 8,163 26,043 ority- 264,086 127,314 391,400 ority- 375,039 143,549 518,588 ority-Required	31.34% 67.47% 32.53% 72.32% 27.68%

November 5, 2024

CITY OF SAN MARCO Required to pass	OS - MEASURE Q - N	/lajority-	oun Biogo i oi	WARNER UNIFIED SC TT - 55% Required to p		MEASURE	
YES		24,411	60.44%	BONDS - YES	7435	716	63.36%
NO		15,977	39.56%	BONDS - NO		414	36.64%
	Total	40,388	00.0070	DONDO NO	Total	1,130	00.0470
CITY OF SANTEE - MI pass	EASURE S - Majority	/-Required to		FALLBROOK UNION F MEASURE BB - 55% R		RICT -	
NO		14,992	52.30%	BONDS - NO		10,870	50.25%
YES		13,675	47.70%	BONDS - YES		10,761	49.75%
	Total	28,667			Total	21,631	
SAN DIEGO COMMUN MEASURE HH - 55% F		ΓRICT -		SWEETWATER UNION MEASURE RR - 55% F		STRICT -	
BONDS - YES		256,983	60.64%	BONDS - YES		107,629	61.14%
BONDS - NO		166,782	39.36%	BONDS - NO		68,400	38.86%
	Total	423,765			Total	176,029	
SOUTHWESTERN CO - MEASURE SW - 55%		E DISTRICT		ALPINE UNION SCHO 55% Required to pass	OL DISTRICT - MEA	ASURE U -	
BONDS - YES		108,970	59.03%	BONDS - NO		6,356	60.63%
BONDS - NO		75,636	40.97%	BONDS - YES		4,127	39.37%
	Total	184,606			Total	10,483	
BONSALL UNIFIED SO - 55% Required to pass		MEASURE V		CAJON VALLEY UNIO MEASURE W - 55% Re		CT -	
BONDS - NO		5,536	51.96%	BONDS - YES		31,992	52.30%
BONDS - YES		5,119	48.04%	BONDS - NO		29,182	47.70%
	Total	10,655			Total	64 474	
RAMONA UNIFIED SC GG - 55% Required to						61,174	
		MEASURE		CHULA VISTA ELEME MEASURE AA - 55% R		·	
BONDS - NO		MEASURE 10,139	54.51%			·	61.72%
BONDS - NO BONDS - YES			54.51% 45.49%	MEASURE AA - 55% R		ISTRICT -	61.72% 38.28%
		10,139		MEASURE AA - 55% R BONDS - YES		76,517	
BONDS - YES SAN MARCOS UNIFIE	pass Total ED SCHOOL DISTRI	10,139 8,460 18,599		MEASURE AA - 55% R BONDS - YES	Required to pass Total	76,517 47,459 123,976	
BONDS - YES SAN MARCOS UNIFIE MEASURE JJ - 55% R	pass Total ED SCHOOL DISTRI	10,139 8,460 18,599		MEASURE AA - 55% F BONDS - YES BONDS - NO DEHESA SCHOOL DIS	Required to pass Total	76,517 47,459 123,976	
BONDS - YES SAN MARCOS UNIFIE MEASURE JJ - 55% R	pass Total ED SCHOOL DISTRI	10,139 8,460 18,599 CT -	45.49%	MEASURE AA - 55% R BONDS - YES BONDS - NO DEHESA SCHOOL DIS Required to pass	Required to pass Total	76,517 47,459 123,976 EY - 55%	38.28%
BONDS - YES SAN MARCOS UNIFIE MEASURE JJ - 55% R BONDS - YES	pass Total ED SCHOOL DISTRI	10,139 8,460 18,599 CT -	45.49% 57.77%	MEASURE AA - 55% F BONDS - YES BONDS - NO DEHESA SCHOOL DIS Required to pass BONDS - NO	Required to pass Total	76,517 47,459 123,976 Y - 55%	38.28% 60.28%
BONDS - YES SAN MARCOS UNIFIE MEASURE JJ - 55% R BONDS - YES BONDS - NO	Total ED SCHOOL DISTRIF equired to pass Total JMA UNIFIED SCHO	10,139 8,460 18,599 CT - 32,919 24,064 56,983	45.49% 57.77%	MEASURE AA - 55% F BONDS - YES BONDS - NO DEHESA SCHOOL DIS Required to pass BONDS - NO	Total STRICT - MEASURE Total CHOOL DISTRICT -	76,517 47,459 123,976 EY - 55% 774 510 1,284	38.28% 60.28%
BONDS - YES SAN MARCOS UNIFIE MEASURE JJ - 55% R BONDS - YES BONDS - NO VALLEY CENTER-PAUDISTRICT - MEASURE	Total ED SCHOOL DISTRIF equired to pass Total JMA UNIFIED SCHO	10,139 8,460 18,599 CT - 32,919 24,064 56,983	45.49% 57.77%	MEASURE AA - 55% F BONDS - YES BONDS - NO DEHESA SCHOOL DIS Required to pass BONDS - NO BONDS - YES ENCINITAS UNION SO	Total STRICT - MEASURE Total CHOOL DISTRICT -	76,517 47,459 123,976 EY - 55% 774 510 1,284	38.28% 60.28%
BONDS - YES SAN MARCOS UNIFIE MEASURE JJ - 55% R BONDS - YES BONDS - NO VALLEY CENTER-PAU	Total ED SCHOOL DISTRIF equired to pass Total JMA UNIFIED SCHO	10,139 8,460 18,599 CT - 32,919 24,064 56,983 OOL I to pass	45.49% 57.77% 42.23%	MEASURE AA - 55% F BONDS - YES BONDS - NO DEHESA SCHOOL DIS Required to pass BONDS - NO BONDS - YES ENCINITAS UNION SO - 55% Required to pass	Total STRICT - MEASURE Total CHOOL DISTRICT -	76,517 47,459 123,976 EY - 55% 774 510 1,284 MEASURE Z	38.28% 60.28% 39.72%

County of San Diego Presidential General Election November 5, 2024

Official Results (San Diego Portion Only)

LEMON GROVE SCHOOL DISTRICT - MEASURE CC - 55% Required to pass

BONDS - YES		8,445	62.54%
BONDS - NO		5,058	37.46%
	Total	13,503	
LEMON GROVE SCHOOL I 55% Required to pass	DISTRICT - ME	ASURE EE -	
BONDS - YES		8,743	64.49%
BONDS - NO		4,814	35.51%
	Total	13,557	
SAN YSIDRO SCHOOL DIS 55% Required to pass	STRICT - MEAS	URE KK -	
BONDS - YES		3,554	63.91%
BONDS - NO		2,007	36.09%
	Total	5,561	
SAN YSIDRO SCHOOL DIS 55% Required to pass	STRICT - MEAS	URE LL -	
BONDS - YES		3,537	63.36%
BONDS - NO		2,045	36.64%
	Total	5,582	
SAN YSIDRO SCHOOL DIS 55% Required to pass	STRICT - MEAS	URE MM -	
BONDS - YES		4,977	77.95%
BONDS - NO		1,408	22.05%
	Total	6,385	
SANTEE SCHOOL DISTRIC Required to pass	CT - MEASURE	NN - 55%	
BONDS - YES		15,580	52.38%
BONDS - NO		14,167	47.62%
	Total	29,747	0270
SOUTH BAY UNION SCHO PP - 55% Required to pass		·	0_70
		·	66.00%
PP - 55% Required to pass		MEASURE	
PP - 55% Required to pass BONDS - YES		MEASURE 16,034	66.00%
PP - 55% Required to pass BONDS - YES	OL DISTRICT -	16,034 8,259 24,293	66.00%
PP - 55% Required to pass BONDS - YES BONDS - NO SOUTH BAY UNION SCHO	OL DISTRICT -	16,034 8,259 24,293	66.00%
PP - 55% Required to pass BONDS - YES BONDS - NO SOUTH BAY UNION SCHO QQ - 55% Required to pass	OL DISTRICT -	16,034 8,259 24,293 MEASURE	66.00% 34.00%

MEETING DATE December 11, 2024

ITEM TITLE ADMINISTRATION OF OATH OF OFFICE, INSTALLATION OF MAYOR, MEMBER OF THE CITY COUNCIL, DISTRICT 3, AND MEMBER OF THE CITY COUNCIL, DISTRICT 4 AND PRESENTATION OF CERTIFICATES OF ELECTION

DIRECTOR/DEPARTMENT James Jeffries, City Clerk

SUMMARY

As specified in Elections Code section 10265, it is the City Clerk's responsibility to immediately provide each person elected with a Certificate of Election and administer the Oath of Office after the results of the election are declared by Resolution.

FINANCIAL STATEMENT

CITY ATTORNEY REVIEW □ N/A • ☑ Completed

RECOMMENDATION MAB

The newly elected Mayor and Councilmembers should receive their Certificates of Election as presented by the City Clerk and participate in the administration of the Oath of Office.

ATTACHMENT

None.

